Chester Meadows

PELTON FELL, COUNTY DURHAM


A warm welcome to Chester Meadows, surrounded by the rolling hills of Pelton Fell, County Durham. Chester Meadows offers an exclusive collection of 2, 3 & 4 bedroom homes.



Contents

- Welcome to
 Chester Meadows
- Personalise your home
- Included as standard







Our homes



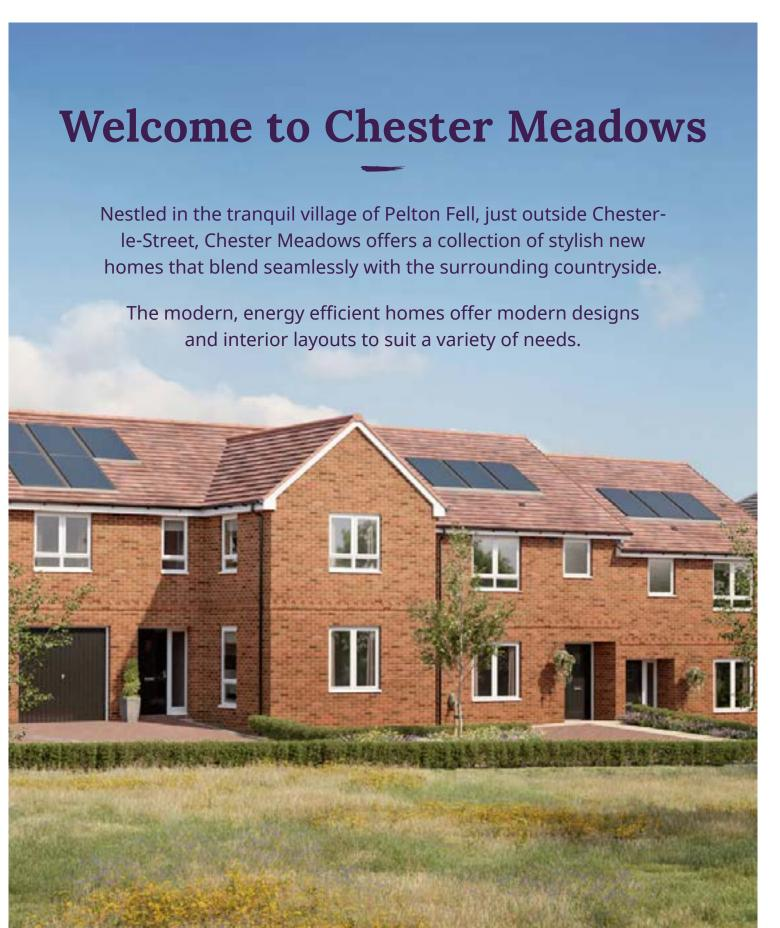
Ways to buy


















Personalise your home

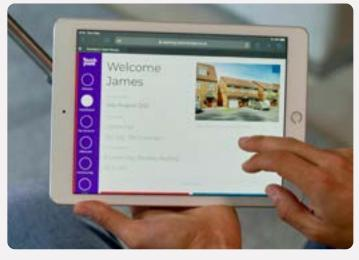
A new Taylor Wimpey home is a blank canvas, ready for you to put your stamp on even before you move in.

You can choose from a range of high quality options for your kitchen, bedroom and bathroom to suit your taste – and all from the comfort of your sofa. We offer dark and light kitchen units and patterned or plain tiles for your bathroom, so whatever your preferred style we've got you covered.

Using our innovative Options Online tool, you can visualise your new home room-by-room and customise each as you go. You can also choose your options with the help of your Sales Executive if you'd prefer.

Our customers have created some fantastic spaces in their homes and you can get inspiration from their choices by following us on Instagram. You can also check out a host of interior design tips on our website.







Options availability is subject to build stage of plots and options won't be available if plots have reached a certain build stage. Please contact the Sales Executive for further information.

Included as standard

From the external features to the finishing touches, every detail of our homes is designed with our customers in mind.

While you'll have the choice to upgrade some of our standard offerings, all of our houses are fitted with a range of high quality features at no extra cost to you.

You'll find a complete list of all items that come as standard in your house below.



Kitchens

All of our kitchens are fitted with beautiful units and worktops and you can choose your preferred style and colour to create your perfect cooking and entertaining space.

A range of accessories including stylish splashbacks, a stainless steel sink and Zeno Taps, and lighting gives your kitchen a clean, contemporary finish. You'll get a modern, energy efficient Zanussi oven with built-in gas hob and integrated hood and extractor fan too.

Utility rooms[†]

Units will be fitted to match your chosen kitchen style, complete with a stainless steel sink and Zeno Taps. If your home has a toilet in the utility room, we'll fit a contemporary white basin and toilet for a sleek finish.



Bathrooms, en suites and shower rooms

Modern white sanitaryware, including toilet, basin and bath with chrome Ideal Standard taps give your main bathroom a clean look. The same sanitaryware is fitted in en suites and shower rooms which also benefit from an Aqualisa shower and glass enclosure. For a distinct look, we offer a varied range of

Porcelanosa ceramic wall tiles for you to choose from to make your bathroom and en suite stand out from the crowd.

Garden[†]

The outside of your home is just as carefully considered as the inside. You'll get a fully turfed and landscaped front garden – including plants. The back garden includes a slabbed area and your privacy is protected by a garden fence.



All of the specification listed is included in our houses as standard. For the specification included in our apartments, please see the separate apartment specification list. Standard specifications are correct at time of going to print, but are subject to change without notice. Please contact the Sales Executive for further information. † = Where applicable.

Specification of our houses

Kitchens	
Fitted kitchen with choice of door fronts [†]	✓
Choice of worktops with matching upstand*	✓
Chrome 1.5 bowl sink and chrome tap	✓
Zanussi stainless steel eye level double electric oven and built-in gas hob (Single built under stainless steel oven to the Brambleford and Avonsford house type)	✓
Electrolux integrated hood	✓
Stainless steel splashback above hob	✓
Bathrooms, en suites, utility and cloakrooms	
Chrome taps and fittings	✓
Full height tiling within shower enclosure to en suite	✓
Two-course splashback tiling	✓
Modern white sanitaryware	✓
Main bathroom to include shower over bath where there is no en-suite	✓
Central heating/hot water system	
Fully programmable gas central heating providing hot water	✓
Mains pressure hot water system providing plumbing free roof space	✓
Cavity wall insulation	✓
Loft insulation in line with building regulations	✓
Waste water heat recovery for showers	✓
Electrical features	
Power points in line with NHBC requirements	✓
TV socket to lounge and bedroom one (if indicated on service layout)	✓
Telephone socket to lounge	✓
High-Speed Broadband	✓
USB charging points to kitchen and bedrooms	✓
Light and power socket to garages within curtilage area (site layout dictates)	✓

^{✓ =} Standard features * = Options, upgrades and colour choices are available subject to stage of construction † = Where applicable

Specification of our houses

Finishing Touches	
Flat white finish to ceilings	✓
White emulsion to walls	✓
White paint to woodwork	✓
White vertical panelled doors with chrome ironmongery and white hinges	✓
External Features	
Smooth finish grey concrete slabs to pathways and patios	✓
Wiring for Outside Rear Light	✓
Outside tap to rear garden	✓
Doorbell	✓
External front light	✓
PV solar panels	✓
Electric Vehicle Charge Point	✓
Security and Safety	
Mains operated smoke detectors supplied in line with Building Regulations	✓
Carbon monoxide detectors supplied in line with Building Regulations	✓
Gardens, Paths and Drives	
1.8m fencing to rear garden	✓
Cycle storage provision where no garage. Cycle rack to garage.	✓
Block Paved driveway	✓
NHBC 10-year Warranty	
NHBC 10 year Build Mark policy	✓
Taylor Wimpey warranty for 2 years from date of Legal Completion	✓



✓ = Standard features * = Options, upgrades and colour choices are available subject to stage of construction † = Where applicable

Our homes

4 bedroom homes



3 bedroom homes



2 bedroom homes



→ View the site plan



The Kitham

4 BEDROOM HOME, TOTAL 1,557 sq ft / 145.0m²



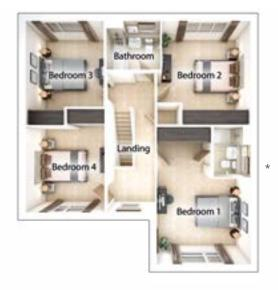
GROUND FLOOR

Living room

4.48m × 3.85m 14' 9" × 12' 7"

Kitchen/Dining

5.42m × 5.91m 17' 9" × 19' 5"



FIRST FLOOR

Bedroom 1 max.

5.64m × 3.83m 18' 6" × 12' 7"

Bedroom 2

4.25m × 3.62m 13' 11" × 11' 11"

Bedroom 3

4.27m × 3.23m 14' 0" × 10' 7"

Bedroom 4

4.27m × 3.19m 14' 0" × 10' 6"



Discover more about this home



View our current availability

*Plot specific windows. The floor plans depict a typical layout of this house type. For exact plot specification, details of external and internal finishes, dimensions and floor plan differences consult your sales executive. All dimensions are + or - 50mm and floor plans are not shown to scale. The kitchen layout and furniture positions are for indicative purposes only. The computer generated image is for illustrative purposes only and it is from an imaginary viewpoint within an open space area. Its purpose is to give a feel for the development, not an accurate description of each property. The illustration shows a typical Taylor Wimpey home of this type, but there are, however, variances from site to site. External materials, finishes, landscaping and the position of garages (where provided) may vary throughout the development. Properties may also be built handed (mirror image). Images may include optional upgrades at an additional cost. Please ask for further details. 78841_TWNE/March 2024



The Hubham

4 BEDROOM HOME, TOTAL 1,389 sq ft / 129.0m²



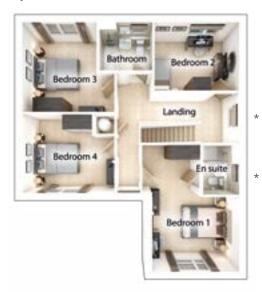
GROUND FLOOR

Living room

4.13m × 3.60m 13' 7" × 11' 10"

Kitchen/Dining

3.88m × 5.81m 12' 9" × 19' 1"



FIRST FLOOR

Bedroom 1
5.27m × 3.61m
17' 3" × 11' 10"

Bedroom 2
3.29m × 3.75m
10' 10" × 12' 4"

Bedroom 3
3.71m × 3.08m
12' 2" × 10' 11"

Bedroom 4
2.83m × 3.51m
9' 3" × 11' 6"



Discover more about this home



View our current availability

*Plot specific windows. The floor plans depict a typical layout of this house type. For exact plot specification, details of external and internal finishes, dimensions and floor plan differences consult your sales executive. All dimensions are + or - 50mm and floor plans are not shown to scale. The kitchen layout and furniture positions are for indicative purposes only. The computer generated image is for illustrative purposes only and it is from an imaginary viewpoint within an open space area. Its purpose is to give a feel for the development, not an accurate description of each property. The illustration shows a typical Taylor Wimpey home of this type, but there are, however, variances from site to site. External materials, finishes, landscaping and the position of garages (where provided) may vary throughout the development. Properties may also be built handed (mirror image). Images may include optional upgrades at an additional cost. Please ask for further details. 78841_TWNE/March 2024



The Chalham

4 BEDROOM HOME, TOTAL 1,310 sq ft / 122.0m²



GROUND FLOOR

Living room

4.67m × 4.84m 15' 4" × 15' 11"

Kitchen/Dining

4.10m × 4.84m 13' 5" × 15' 11"



FIRST FLOOR

Bedroom 1

3.63m × 3.25m 11' 11" × 10' 8"

Bedroom 2

4.42m × 3.28m 14' 6" × 10' 9"

Bedroom 3

3.36m × 3.25m 11' 1" × 10' 8"

Bedroom 4

2.84m × 4.84m 9' 4" × 15' 11"





View our current availability



The Colford

4 BEDROOM HOME, TOTAL 1,268 sq ft / 118.0m²



GROUND FLOOR

Living room

3.50m × 4.35m 11' 6" × 14' 4"

Kitchen/Dining

3.11m × 6.53m 10' 3" × 21' 5"



FIRST FLOOR

Bedroom 1

3.51m × 3.40m 11' 6" × 11' 2"

Bedroom 2

3.16m × 2.93m 10' 4" × 9' 8"

Bedroom 3

2.46m × 3.04m 8' 1" × 10' 0"

Bedroom 4

2.13m × 3.51m 7' 0" × 11' 6"



Discover more about this home



View our current availability



The Byrneham

3 BEDROOM HOME, TOTAL 1,172 sq ft / 109.0m²



GROUND FLOOR

Lounge

14' 4" × 13' 8" 4.37m × 4.17m

Kitchen/Dining

4.39m × 4.17m 14' 5" × 13' 8"



FIRST FLOOR

Bedroom 1

17' 6" × 10' 9" 5.32m × 3.28m

Bedroom 2

2.89m × 4.17m 9' 6" × 13' 8"

Bedroom 3

11' 10" × 7' 4" 3.59m × 2.23m



Discover more about this home



> View our current availability



The Tetford

3 BEDROOM HOME, TOTAL 1,036 sq ft / 96.0m²



GROUND FLOOR

Living room

3.85m × 3.30m 12' 8" × 10' 10"

Kitchen/Dining

4.93m × 3.30m 16' 2" × 10' 10"



FIRST FLOOR

Bedroom 1

3.18m × 2.79m 10' 5" × 9' 2"

Bedroom 2

3.30m × 3.12m 10' 10" × 10' 3"

Bedroom 3

2.96m × 2.52m 9' 9" × 8' 3"



Discover more about this home



View our current availability

*Plot specific windows. The floor plans depict a typical layout of this house type. For exact plot specification, details of external and internal finishes, dimensions and floor plan differences consult your sales executive. All dimensions are + or - 50mm and floor plans are not shown to scale. The kitchen layout and furniture positions are for indicative purposes only. The computer generated image is for illustrative purposes only and it is from an imaginary viewpoint within an open space area. Its purpose is to give a feel for the development, not an accurate description of each property. The illustration shows a typical Taylor Wimpey home of this type, but there are, however, variances from site to site. External materials, finishes, landscaping and the position of garages (where provided) may vary throughout the development. Properties may also be built handed (mirror image). Images may include optional upgrades at an additional cost. Please ask for further details. 78841_TWNE/March 2024



The Eynsford

3 BEDROOM HOME, TOTAL 987 sq ft / 92.0m²



GROUND FLOOR

Lounge

4.17m × 3.43m 13' 8" × 11' 3"

Kitchen/Dining

3.80m × 5.07m 12' 6" × 16' 8"



FIRST FLOOR

Bedroom 1

4.03m × 3.01m 13' 3" × 9' 11"

Bedroom 2

4.37m × 2.15m 11' 5" × 7' 1"

Bedroom 3

2.92m × 2.83m 9' 7" × 9' 4"



Discover more about this home



View our current availability



The Hidford

2 BEDROOM HOME, TOTAL 782 sq ft / 73.0m²



GROUND FLOOR

Lounge 3.30m × 3.51m	10' 10" × 11' 6"
Kitchen 4.11m × 2.86m	13' 6" × 9' 4"
Bedroom 1 3.51m × 3.30m	11' 6" × 10' 10"
Bedroom 2 2.57m × 2.77m	9' 0" × 9' 1"





Ways to buy

Everyone knows buying a new home is an exciting time. But it can be a stressful one too, which is why our sales executives and customer relations managers are there to help every step of the way, from your initial enquiry right through to opening the front door of your new home for the first time.




First time buyer?

Here's how we can help

Existing home owner?

Here's how we can help



Special Offers are subject to Terms and Conditions, and they cannot be combined with other offers/schemes. Please speak to your sales executive for further details.

Take your next step



Find your dream home on our website.



Book an appointment to view our show homes.



Take a virtual tour of our homes from the comfort of your sofa.

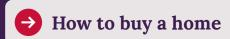


Have your questions answered by calling our sales executives on **0191 622 5054.**



Find out how we can get you moving with our buying schemes.











CHESTER MEADOWS Land Off Blue House Bank, Pelton Fell, Chester-le-Street, County Durham, DH2 2NN

CONTACT US ON 0191 622 5054



Taylor Wimpey in their efforts to improve designs reserve the right to alter site plans, floor plans, elevations and specifications without notice. All lifestyle and location imagery used within this brochure is indicative only. Taylor Wimpey houses are sold freehold and apartments are sold leasehold. Please see the development page on our website for further details. For terms and conditions on our schemes and incentives including Help to Buy, Part Exchange and easymover, go to www.taylorwimpey.co.uk/terms. Information is correct at the time of going to print. Please speak to your sales executive for further details.