

Pearwood Gardens Eaglescliffe

millerhomes

the place to be[®]

04 Living in Eaglescliffe
08 Welcome Home
10 Plot Information
12 Floorplans
40 The Miller Difference
46 Useful Contacts
48 How to Find Us

A new home. The start of a whole new chapter for you and your family. And for us, the part of our job where bricks and mortar becomes a place filled with activity and dreams and fun and love. We put a huge amount of care into the houses we build, but the story's not finished until we match them up with the right people. So, once you've chosen a Miller home, we'll do everything we can to make the rest of the process easy, even enjoyable. From the moment you make your decision until you've settled happily in, we'll be there to help.





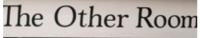
Living in Eaglescliffe

1.0.A

Quality of life is about the details of everyday living. From the little things, like knowing the nearest place to pick up a pint of milk, to more important matters like finding the right school or having a health centre nearby, you need to know that the community you're moving to will support you and your family, as well as being a pleasant place to live. So here's some useful information about the area around Pearwood Gardens.

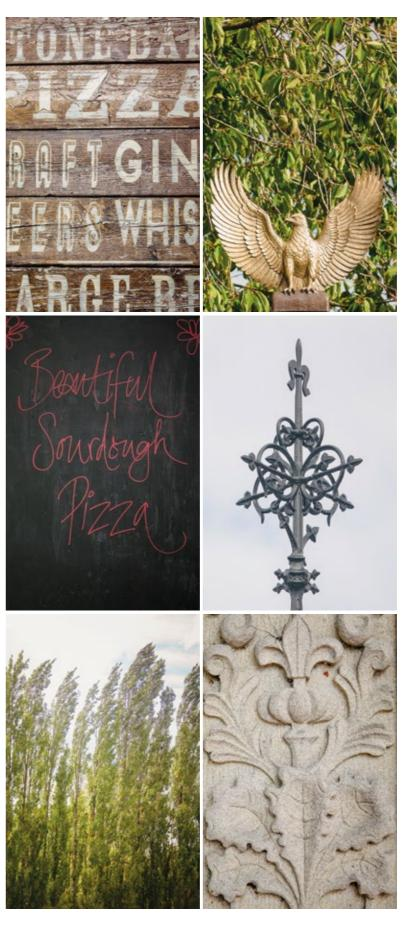
Fifteen minutes from the centre of Middlesbrough by road or rail, Pearwood Gardens is just five minutes' walk from Allens West railway station, for services between Saltburn and Bishop Auckland, and 30 minutes from Eaglescliffe Station which offers additional direct services to London, reaching Kings Cross Station in under three hours. For travel further afield, Teesside International Airport is just over 5 minutes' drive away.











Local shops include a One Stop convenience store beside Eaglescliffe Station, open from 6am to 11pm every day. Three quarters of a mile away, the Orchard Shops precinct incorporates a Sainsbury's Local, a Post Office, a pharmacy, a florist, a baker, a café and a takeaway. Across the River Tees, on Yarm's picturesque High Street, is a diverse assortment of shops including a large Co-op, a hardware store, pet supplies, building societies, a bank and beauticians and hairdressers, interspersed with pubs, cafés, restaurants and takeaways.

Pearwood Gardens

Welcome home Within a beautiful new residential quarter on the edge of Eaglescliffe, a mile from the lively market town of Yarm and less than two miles from the A66, this attractive selection of energy efficient three and four bedroom homes is perfect for travel throughout the north east. With good local amenities and excellent rail connections, it combines convenience with the opportunity to settle down in a small, welcoming community. Welcome to Pearwood Gardens...

The artist's impressions (computergenerated graphics) have been prepared for illustrative purposes and are indicative only. They do not form part of any contract, or constitute a representation or warranty. External appearance may be subject to variation upon completion of the project.





Ingleton

n Complementing a bright, comfortable lounge, french doc transform the kitch and dining room in

bright, comfortable lounge, french doors transform the kitchen and dining room into an airy, adaptable space. A separate laundry adjoins the downstairs WC, and the family bathroom shares the first floor with three bedrooms, including an en-suite principal bedroom with built-in storage space.

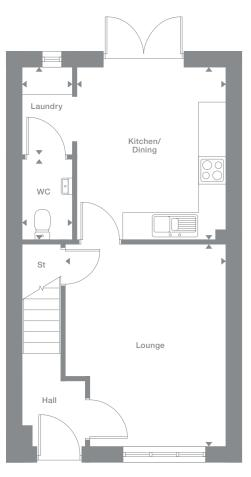
Ground Floor	First Floor
Lounge	Principal Bedroom
3.53m x 4.44m	2.98m x 3.23m
11'7" x 14'7"	9'9" x 10'7"
Kitchen/Dining	En-Suite
3.27m x 3.80m	1.18m x 1.98m
10'9" x 12'6"	3'10" x 6'6"
Laundry	Bedroom 2
1.11m x 1.92m	2.37m x 3.22m
3'8" x 6'4"	7'10" x 10'7"
WC	Bedroom 3
1.11m x 1.78m	2.00m x 2.14m
3'8" x 5'10"	6'7" x 7'0"
	Bathroom 2.37m x 1.70m 7'10" x 5'7"

Floor Space 806 sq ft Elevational style and materials may vary depending on plot location. Please see Development Sales Manager for details

Plots may be a mirror image of the floor plans. Please see Development Sales Manager for details

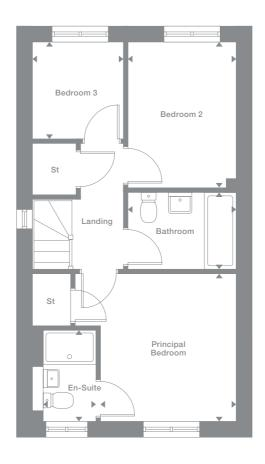


Ground Floor



Pearwood Gardens





Overton

With its bright lounge and light, airy kitchen, where french doors add a focal point to the dining area, this attractive home is ideal for entertaining. There is a dedicated laundry space, and the principal bedroom includes an en-suite shower and a generously sized cupboard.

Overview

Ground Floor	First Floor
Lounge	Principal Bedroom
3.56m x 4.49m	3.09m x 3.28m
11'8" x 14'9"	10'2" x 10'9"
Kitchen/Dining	En-Suite
3.31m x 3.83m	1.18m x 2.03m
10'10" x 12'7"	3'10" x 6'8"
Laundry	Bedroom 2
1.11m x 1.96m	2.37m x 3.26m
3'8" x 6'5"	7'10" x 10'8"
WC	Bedroom 3
1.11m x 1.78m	2.04m x 2.17m
3'8" x 5'10"	6'8" x 7'2"
	Bathroom 2.37m x 1.69m 7'10" x 5'7"

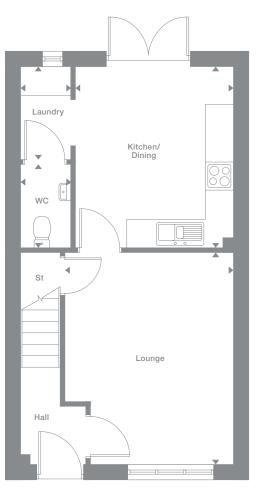
Floor Space	Eleva
819 sq ft	and n
	depe

Elevational style and materials may vary depending on plot location. Please see Development Sales Manager for details

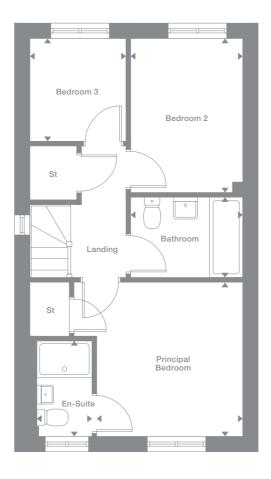
Plots may be a mirror image of the floor plans. Please see Development Sales Manager for details



Ground Floor







Photography represents typical Miller Homes' interiors and exteriors. All plans in this brochure are not drawn to scale and are for illustrative purposes only. Consequently, they do not form part of any contract. Room layouts are provisional and may be subject to alteration. Please refer to the 'Important Notice' section at the back of this brochure for more information. how will you use your new home?

Wilton

With dual aspect windows in the lounge and the kitchen, and french doors in the dining area, this is a delightfully light, airy home. Upstairs, in addition to the family bathroom there are three bedrooms, one of them en-suite and another with dual aspect outlooks.

Overview

Ground Floor Lounge 4.65m x 2.98m 15'3" x 9'9"
Kitchen 2.88m x 3.42m 9'6" x 11'3"
Dining 1.76m x 2.32m 5'10" x 7'8"
WC 1.67m x 1.00m 5'6" x 3'3"

First Floor

3.32m x 2.98m

1.00m x 2.75m

10'11" x 9'9"

En-Suite

3'4" x 9'0"

8'4" x 11'3"

Bedroom 3

6'8" x 11'3"

Bathroom

1.70m x 1.96m 5'7" x 6'5"

2.02m x 3.42m

Bedroom 2

2.53m x 3.42m

Principal Bedroom

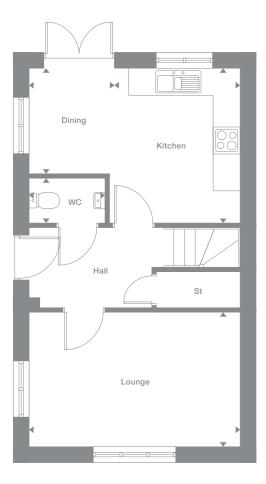
Floor Space	
837 sq ft	

Elevational style and materials may vary depending on plot location. Please see Development Sales Manager for details

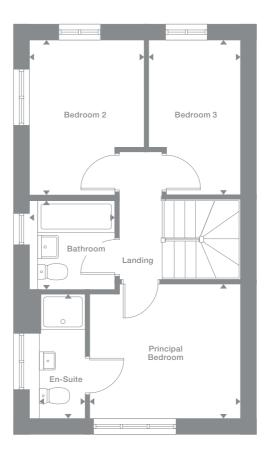
Plots may be a mirror image of the floor plans. Please see Development Sales Manager for details



Ground Floor



First Floor



Photography represents typical Miller Homes' interiors and exteriors. All plans in this brochure are not drawn to scale and are for illustrative purposes only. Consequently, they do not form part of any contract. Room layouts are provisional and may be subject to alteration. Please refer to the 'Important Notice' section at the back of this brochure for more information.

Kingston

Both the lounge and the kitchen are dual aspect, with the bay window of the lounge and french doors in the dining area adding to the light, open ambience. One of the three bedrooms is also dual aspect, while the principal bedroom includes en-suite facilities.

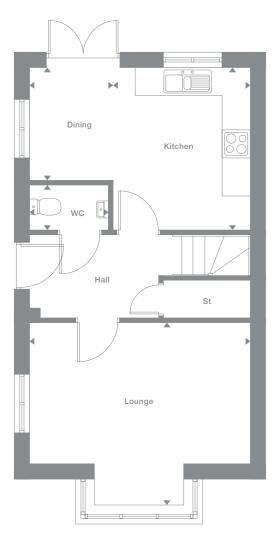
Overview

Ground Floor	First Floor
Lounge	Principal Bedroom
4.68m x 3.91m	3.37m x 3.01m
15'5" x 12'10"	11'1" x 9'11"
Kitchen	En-Suite
2.91m x 3.45m	1.01m x 2.78m
9'7" x 11'4"	3'4" x 9'2"
Dining	Bedroom 2
1.76m x 2.40m	2.56m x 3.46m
5'10" x 7'11"	8'5" x 11'4"
WC	Bedroom 3
1.67m x 0.96m	2.02m x 3.46m
5'6" x 3'2"	6'8" x 11'4"
	Bathroom 1.70m x 1.96m 5'7" x 6'5"

Plots may be a mirror image of the floor plans. Please see Development Sales Manager for details

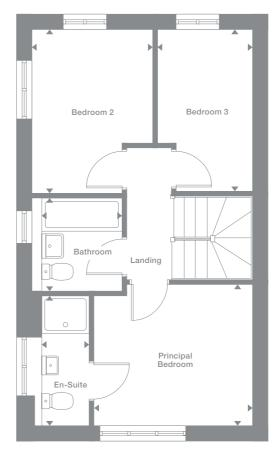


Ground Floor





First Floor



Photography represents typical Miller Homes' interiors and exteriors. All plans in this brochure are not drawn to scale and are for illustrative purposes only. Consequently, they do not form part of any contract. Room layouts are provisional and may be subject to alteration. Please refer to the 'Important Notice' section at the back of this brochure for more information.

Pearwood Gardens

Pearwood Gardens

Hampton

The superb kitchen, with its dining area opening to the garden and separate laundry, and the light, elegant lounge form a flexible backdrop to everyday life. The family bathroom shares the first floor with three bedrooms, and the en-suite principal bedroom features a dressing area.

Overview

Ground Floor	First Floor
on our la la loor	1 11 0 0 1 10 01

Lounge

11'3" x 11'9"

11'3" x 10'0"

Dining

WC

Kitchen

3.42m x 3.57m

3.43m x 3.06m

5.47m x 2.38m

17'11" x 7'10"

1.95m x 1.47m

6'5" x 4'10"

Principal Bedroom 3.30m x 3.14m 10'10" x 10'4"

En-Suite 2.18m x 1.87m 7'2" x 6'2"

Dressing 2.07m x 1.68m 6'10" x 5'6"

Bedroom 2 2.81m x 3.85m 9'3" x 12'8"

> Bedroom 3 2.56m x 3.65m 8'5" x 12'0"

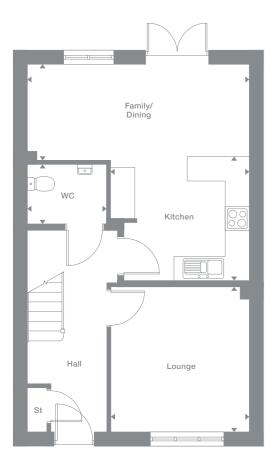
> > Bathroom 1.98m x 2.21m 6'6" x 7'3"



Plots may be a mirror image of the floor plans. Please see Development Sales Manager for details



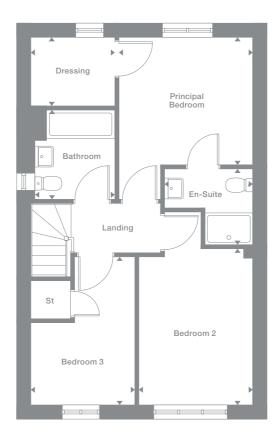
Ground Floor



Pearwood Gardens

First Floor

1,050 sq ft



Hudson

The hall opens on to an elegant square lounge offering endless options for layout, and a stylish, practical kitchen with separate laundry. French doors add a focal point to the dining area, and the luxurious en-suite principal bedroom features a dressing area.

Overview

Ground Floor	First Floor
on our la la loor	1 11 0 0 1 10 01

Lounge

3.51m x 3.60m

2.45m x 3.14m

11'6" x 11'10"

Kitchen

8'1" x 10'4"

Laundry

1.81m x 1.82m

3.08m x 3.14m

10'1" x 10'4"

4'9" x 6'0"

5'11" x 6'0"

Dining

WC

Principal Bedroom 2.80m x 3.15m 9'2" x 10'4"

En-Suite 2.42m x 1.18m 7'11" x 3'11"

Dressing 2.64m x 1.20m 8'8" x 3'11"

Bedroom 2 3.25m x 3.30m 10'8" x 10'10"

Bedroom 3 1.45m x 1.82m 2.19m x 3.42m 7'2" x 11'3"

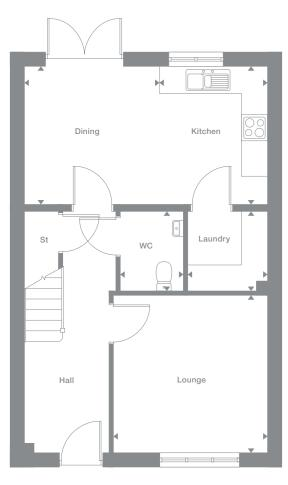
> Bathroom 1.90m x 2.15m 6'3" x 7'1"

Floor Space 1,050 sq ft	Elevational style and materials may vary depending on plot location. Please see Development Sales Manager for details

Plots may be a mirror image of the floor plans. Please see Development Sales Manager for details

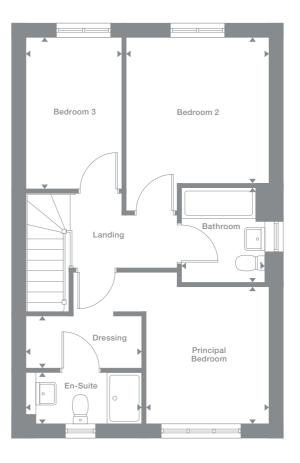


Ground Floor



Pearwood Gardens





Portwood

The magnificent dual aspect, L-shaped family room extends into a light-filled dining area opening to the garden, and a stylish, ergonomic galley kitchen with a separate laundry. The bathroom has a separate shower, and the four bedrooms include an en-suite principal bedroom with dressing room.

Overview

Ground Floor	First Floor
Lounge	Principal Bedroom
2.93m x 4.08m	3.14m x 2.75m
9'7" x 13'5"	10'4" x 9'0"
Kitchen	En-Suite
3.45m x 2.70m	1.97m x 1.55m
11'4" x 8'10"	6'6" x 5'1"
Laundry	Dressing
1.91m x 1.71m	1.85m x 1.97m
6'4" x 5'7"	6'1" x 6'6"
Dining	Bedroom 2
3.03m x 4.16m	2.93m x 3.81m
9'11" x 13'8"	9'7" x 12'6"
Family	Bedroom 3
3.03m x 2.76m	3.72m x 2.44m
9'11" x 9'1"	12'3" x 8'0"
WC	Bedroom 4/Study
1.91m x 0.90m	2.15m x 3.02m
6'4" x 2'11"	7'1" x 9'11"

Bathroom 2.05m x 1.69m 6'9" x 5'7"

Elevational style and materials may vary depending on plot location. Please see Development Sales Manager for details **Floor Space** 1,212 sq ft

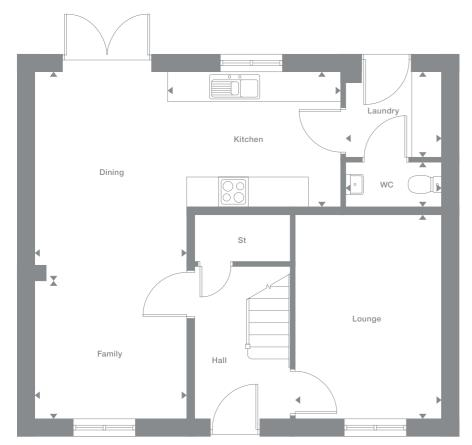
Stair bulkhead

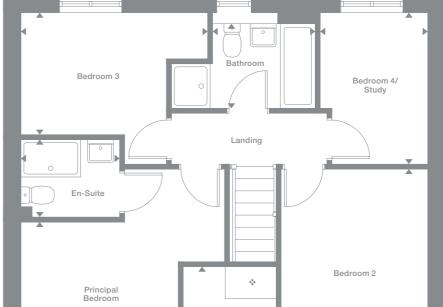
Plots may be a mirror image of the floor plans. Please see Development Sales Manager for details

First Floor



Ground Floor





Photography represents typical Miller Homes' interiors and exteriors. All plans in this brochure are not drawn to scale and are for illustrative purposes only. Consequently, they do not form part of any contract. Room layouts are provisional and may be subject to alteration. Please refer to the 'important Notice' section at the back of this brochure for more information.

Dressing ▶ ◀

Pearwood

The L-shaped, dual aspect family room, extending into a galley-style kitchen, presents a fascinating space that changes character as you pass through a dining area with french doors. There is a walk-in hall cupboard, a laundry and the en-suite principal bedroom includes a dressing room.

Overview

Ground Floor Lounge 2.96m x 4.15m 9'9" x 137"	First Floor Principal Bedroom 3.18m x 2.76m 10'5" x 9'1"
Kitchen 3.45m x 2.70m 11'4" x 8'10"	Dressing 1.85m x 1.97m 6'1" x 6'6"
Laundry 1.91m x 1.71m 6'4" x 5'7"	En-Suite 1.97m x 1.55m 6'6" x 5'1"
Dining 3.06m x 4.23m 1071" x 13711"	Bedroom 2 2.96m x 3.92m 9'9" x 12'10"
Family 3.06m x 2.77m 1071" x 971"	Bedroom 3 3.76m x 2.50m 12'4" x 8'2"
WC 1.91m x 0.90m 6'4" x 2'11"	Bedroom 4/Study 2.18m x 2.99m 7'2" x 9'10"

Bathroom 2.05m x 1.70m 6'9" x 5'7"

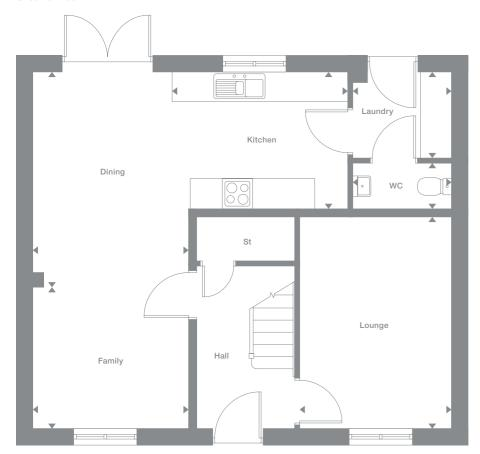
Stair bulkhead

Plots may be a mirror image of the floor plans. Please see Development Sales Manager for details

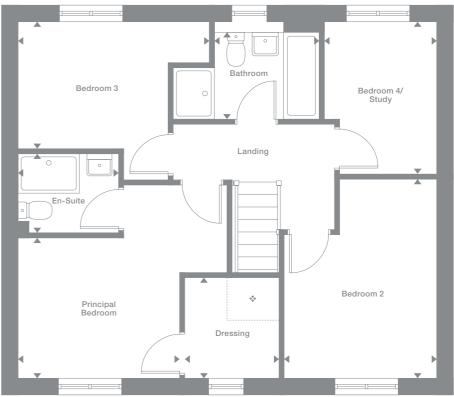


Ground Floor

26



First Floor



Photography represents typical Miller Homes' interiors and exteriors. All plans in this brochure are not drawn to scale and are for illustrative purposes only. Consequently, they do not form part of any contract. Room layouts are provisional and may be subject to alteration. Please refer to the 'important Notice' section at the back of this brochure for more information.

Pearwood Gardens

Kirkwood

Extending the full width of the home, the exciting kitchen, dining and family room presents a perfect setting for everyday life. The lounge incorporates a bay window, the bathroom includes a separate shower and one of the four bedrooms is en-suite with a dressing area.

Overview

- · -·	
Ground Floor	First Floor

Lounge

9'8" x 14'7"

9'5" x 8'10"

Laundry

5'11" x 4'2"

7'1" x 8'10" Family

10'4" x 7'9"

4'9" x 4'2"

WC 1.44m x 1.26m

Dining

1.80m x 1.26m

2.16m x 2.68m

2.86m x 2.68m

Kitchen

Principal Bedroom 2.95m x 4.43m 4.03m x 2.74m 13'3" x 9'0"

> En-Suite 2.60m x 1.19m 8'6" x 3'11"

Dressing 2.60m x 1.42m 8'6" x 4'8"

Bedroom 2 2.95m x 3.91m 9'8" x 12'10"

Bedroom 3 3.14m x 2.36m 3.04m x 2.87m 10'0" x 9'5"

> Bedroom 4 2.60m x 3.94m 8'7" x 12'11"

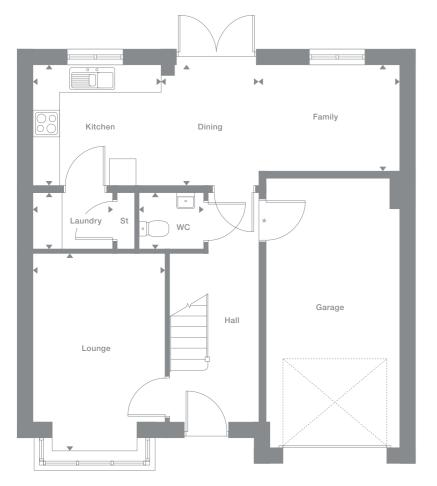
> > Bathroom 2.33m x 2.87m 7'8" x 9'5"

Floor Space

* Optional door to garage



Ground Floor



Pearwood Gardens

Elevational style and materials may vary depending on plot location. Please see Development Sales Manager for details

Plots may be a mirror image of the floor plans. Please see Development Sales Manager for details

First Floor

1,240 sq ft



Photography represents typical Miller Homes' interiors and exteriors. All plans in this brochure are not drawn to scale and are for illustrative purposes only. Consequently, they do not form part of any contract. Room layouts are provisional and may be subject to alteration. Please refer to the 'Important Notice' section at the back of this brochure for more information.

Maplewood

Dominated by a classic bay window, the lounge's elegant appeal complements the lively informality of the family dining kitchen, with its twin windows, french doors and separate laundry. The en-suite principal bedroom has a walkthrough dressing area, and bedroom two includes a useful cupboard.

Overview

Ground Floor First Floor

Lounge

2.98m x 4.72m

2.86m x 2.68m

9'10" x 15'6"

Kitchen

9'5" x 8'10"

Laundry

5'9" x 4'2"

Dining

Family

WC 1.44m x 1.26m

1.76m x 1.26m

2.23m x 2.68m

7'4" x 8'10"

3.15m x 2.41m

10'4" x 7'11"

4'9" x 4'2"

Principal Bedroom 4.06m x 2.82m

13'4" x 9'3" **Dressing** 2.63m x 1.38m 8'8" x 4'7"

En-Suite 2.63m x 1.18m 8'8" x 3'10"

Bedroom 2 2.98m x 3.82m 9'10" x 12'6"

Bedroom 3 2.54m x 4.10m 8'4" x 13'6" Bedroom 4

3.06m x 2.91m 10'1" x 9'7" Bathroom

2.45m x 2.91m 8'1" x 9'7"

Floor Space 1,269 sq ft Elevatio and mat may var elevatio and mat depend plot loco

Elevational style and materials may vary depending on plot location. Please see Development Sales Manager for details

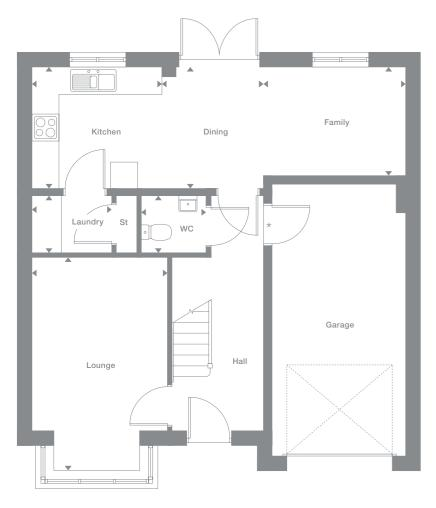
* Optional door to garage

Plots may be a mirror image of the floor plans. Please see Development Sales Manager for details

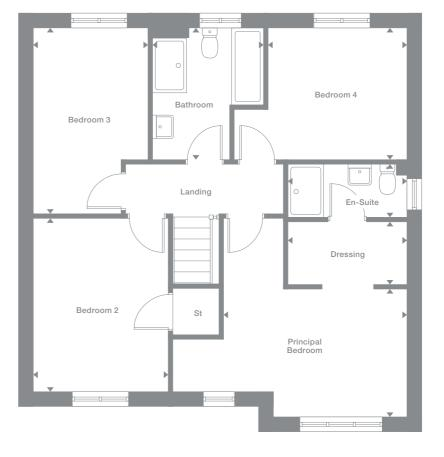
First Floor







Pearwood Gardens



Charleswood

From the striking bay-windowed lounge to the four bedrooms, one a sumptuous en-suite bedroom with a dressing area, this is a home of unmistakable prestige. The family kitchen and dining room, with dual windows, french doors and separate laundry, is perfect for lively social gatherings.

Overview

Ground Floor Lounge 3.17m x 4.58m 10'5" x 15'0"
Kitchen 3.16m x 2.86m 10'5" x 9'5"
Laundry 1.85m x 1.50m 6'1" x 4'1"
Dining 2.08m x 2.86m 6'10" x 9'5"
Family 3.14m x 2.86m

WC

10'4" x 9'5" Bedroom 4 1.80m x 1.50m 5'11" x 4'11"

6'0" x 7'4"

Floor Space 1,378 sq ft

Elevational style and materials may vary depending on plot location. Please see Development Sales Manager for details

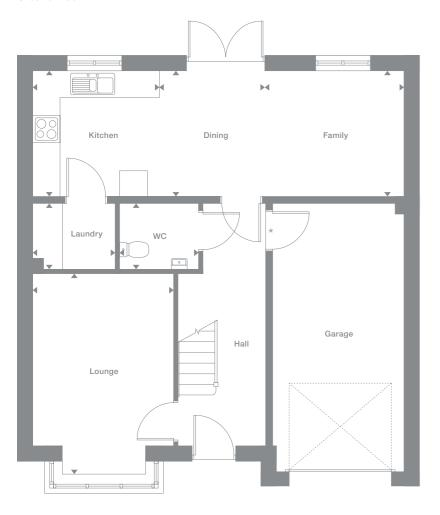
* Optional door to garage

Plots may be a mirror image of the floor plans. Please see Development Sales Manager for details

First Floor



Ground Floor





First Floor

5.11m x 3.03m 16'9" x 9'11"

En-Suite 2.57m x 1.43m 8'5" x 4'8"

Dressing 2.57m x 1.35m 8'5" x 4'5"

Bedroom 2 3.17m x 3.52m 10'5" x 11'7"

Bedroom 3 4.52m x 2.55m 14'10" x 8'5"

> 3.77m x 2.96m 12'4" x 9'9" Bathroom

1.83m x 2.22m



Photography represents typical Miller Homes' interiors and exteriors. All plans in this brochure are not drawn to scale and are for illustrative purposes only. Consequently, they do not form part of any contract. Room layouts are provisional and may be subject to alteration. Please refer to the 'Important Notice' section at the back of this brochure for more information.

Denham

The stylish, inviting lounge, with its beautiful bay-window, complements a breathtaking family kitchen and dining room, a natural hub for everyday life that will also add pleasure to large, lively social gatherings. With its walk-through dressing area, the en-suite principal bedroom provides a sumptuous retreat.

Overview

Ground Floor	
Lounge	
3.21m x 4.76m	
10'6" x 15'8"	
Kitchen 3.16m x 2.86m 10'5" x 9'5"	

Dining

7'1" x 9'5"

Family

2.15m x 2.86m

3.15m x 2.86m

1.85m x 1.50m

10'4" x 9'5"

Laundry

6'1" x 4'11"

5'11" x 4'11"

WC 1.80m x 1.50m

Dressing 1.86m x 1.29m 6'2" x 4'3"

Bedroom 2 3.21m x 3.48m 10'6" x 11'5"

Bedroom 3 4.54m x 2.55m 14'11" x 8'5" Bedroom 4

> 12'6" x 9'7" **Bathroom** 1.90m x 2.22m 6'3" x 7'4"

3.82m x 2.91m

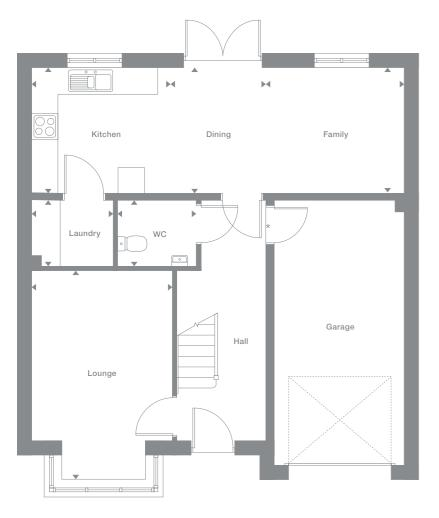
e Elevational style and materials may vary depending on plot location. Please see Development Sales Manager for details

> * Optional door to garage

Plots may be a mirror image of the floor plans. Please see Development Sales Manager for details

Ground Floor

34



m 5.15m x 3.10m

First Floor

16'11" x 10'2"

2.61m x 1.43m

En-Suite

8'7" x 4'8"

Floor Space 1,390 sq ft

First Floor



Briarwood

With its stylish lounge and airy, open-plan kitchen and dining room, this superb home is perfect for lively gatherings. There is a separate laundry and a dedicated study, and the bathroom and four bedrooms, one of them en-suite, are reached by a bright gallery landing.

Overview

Lounge

3.56m x 4.47m

3.36m x 2.99m

2.08m x 1.80m

Family/Dining

3.91m x 3.84m

12'10" x 12'7"

Study

WC

6'10" x 6'6"

6'10" x 5'0"

11'8" x 14'8"

11'0" x 9'10"

Laundry

6'10" x 5'11"

Kitchen

Principal Bedroom 3.56m x 3.13m 11'8" x 10'3"

En-Suite 2.16m x 1.30m 7'1" x 4'3"

Bedroom 2 3.62m x 3.51m 11'11" x 11'6"

Bedroom 3 4.19m x 2.75m 13'9" x 9'0"

Bedroom 4 2.08m x 1.97m 2.99m x 2.73m 9'10" x 9'0"

Bathroom 2.08m x 1.52m 2.38m x 2.16m 7'10" x 7'1"

Elevational style and materials may vary depending on plot location. Please see Development Sales Manager for details **Floor Space**

Plots may be a mirror image of the floor plans. Please see Development Sales Manager for details

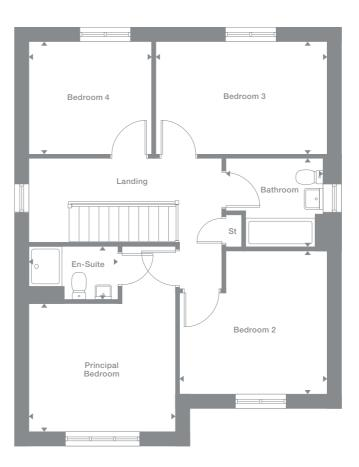


Ground Floor



First Floor

1,419 sq ft



Photography represents typical Miller Homes' interiors and exteriors. All plans in this brochure are not drawn to scale and are for illustrative purposes only. Consequently, they do not form part of any contract. Room layouts are provisional and may be subject to alteration. Please refer to the 'Important Notice' section at the back of this brochure for more information.

36

Brantham

The elegant baywindowed façade introduces a wonderfully stylish and impressive home. The formal lounge complements a bright, open family kitchen and dining room, a natural social space. There is a dedicated study, and the gallery landing leads to four bedrooms, one of them en-suite.

Overview

Ground Floor	First Floor
Lounge	Principal Bedroom
3.63m x 5.40m	3.63m x 3.17m
11'11" x 17'9"	11'11" x 10'5"

Kitchen

11'0" x 9'10"

Laundry

6'10" x 5'11"

13'1" x 12'9"

6'10" x 6'11"

6'10" x 4'9"

Study

WC

Family/Dining

3.98m x 3.88m

3.36m x 2.99m

En-Suite 2.20m x 1.30m 7'3" x 4'3"

Bedroom 2 2.08m x 1.80m 3.62m x 3.58m 11'11" x 11'9"

> Bedroom 3 4.17m x 2.76m 13'8" x 9'1"

Bedroom 4 2.08m x 2.11m 3.08m x 2.74m 10'1" x 9'0"

Bathroom 2.08m x 1.45m 2.38m x 2.15m 7'10" x 7'1"

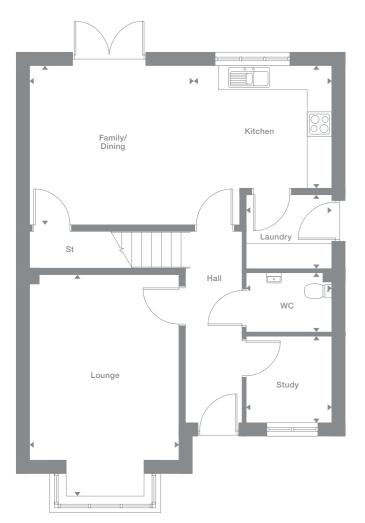
Floor Space 1,463 sq ft	Elevational style and materials may vary depending on plot location. Please see Development Sales Manager
	Sales Manager for details

First Floor

Plots may be a mirror image of the floor plans. Please see Development Sales Manager for details



Ground Floor



Bedroom 4 Bedroom 3 Landing Bathroom St En-Suite 🕨 \bowtie Bedroom 2 Principal Bedroom

your home

Photography represents typical Miller Homes' interiors and exteriors. All plans in this brochure are not drawn to scale and are for illustrative purposes only. Consequently, they do not form part of any contract. Room layouts are provisional and may be subject to alteration. Please refer to the 'Important Notice' section at the back of this brochure for more information.

Pearwood Gardens

The Miller Difference

your home

ýour way...

The Miller Difference Every home we build is the start of an adventure. For more than 85 years we've watched people stamp their individual personalities on the homes we build. What we create is your ready to be shaped starting point. Our job around your lifestyle. is to make sure it's the best one possible.

Shaped around you Built on trust For more than three generations, we've been listening to our example, a five star customers. We know rating for Customer Satisfaction, the best what you expect: the highest quality possible, from the materials, the most Home Builders skilled workmanship, Federation. Even more important,

in us.

Helping where we can Figures and statistics You might already matter. We have, for

have a clear picture of life in your new home. Or it might be a blank canvas. Either way, getting there is an exciting journey of discovery. And we're here to help.

though, is the feedback From the first time you we get from our contact us, whether by phone, video call customers. After we've been with them on the or a tour of a show journey from their first home, we'll be listening enquiry to settling into carefully. Only you their new home, well know what you want, over 90% say they but we'll be working would recommend us. with you to achieve it. That's the real measure of the trust they place

And we'll still be on hand, ready to help, long after you move in, quietly sharing your pride and satisfaction

Pushing up standards From beautiful locations and superb architectural design to meticulous construction same high standards. work and exceptional finishes, our expertise is through your choices, widely acknowledged. Our award-winning developments embrace state-of-the art technologies and green thinking, but we never lose sight of the importance of craftsmanship. Every step is subject to rigorous Quality Assurance checks, and we reward our highly trained teams for safe and careful practice.

A smooth customer journey Our award-winning service reflects the As we quide you decades of experience inform every step. So you can relax and enjoy the journey, knowing you have all the information you need.

Fully involved

With you every

step of the way

to answer any

Your new home will quickly be moulded to After meeting your Development Sales your personal choices. Manager, who will help So will our service. you choose and buy Once you tell us how your new home, you'll you want to keep in be introduced to your touch, whether by phone, text, email, Site Manager, who will be responsible our custom designed for every aspect of app or via our website, the building work. that's how we'll keep They'll both be happy you regularly updated and informed. You'll questions you have. be able to access all the records of meetings, and see


what happens next.

Make it your own

A place to grow Even before you move For us, the mark of in, there's the excitement success is seeing of planning your interior. every home become Choosing tiles and unique, an individual worktops, making reflection of the decisions about people who live appliances. We'll help there, and watching wherever we can. Our it become part of a Visualiser, for example, thriving community. can help you make selections online then By creating sustainable see them for real in the homes, in sustainable Sales Centre. Already, communities, we're it's becoming your own, helping to build a personal, space. sustainable future for

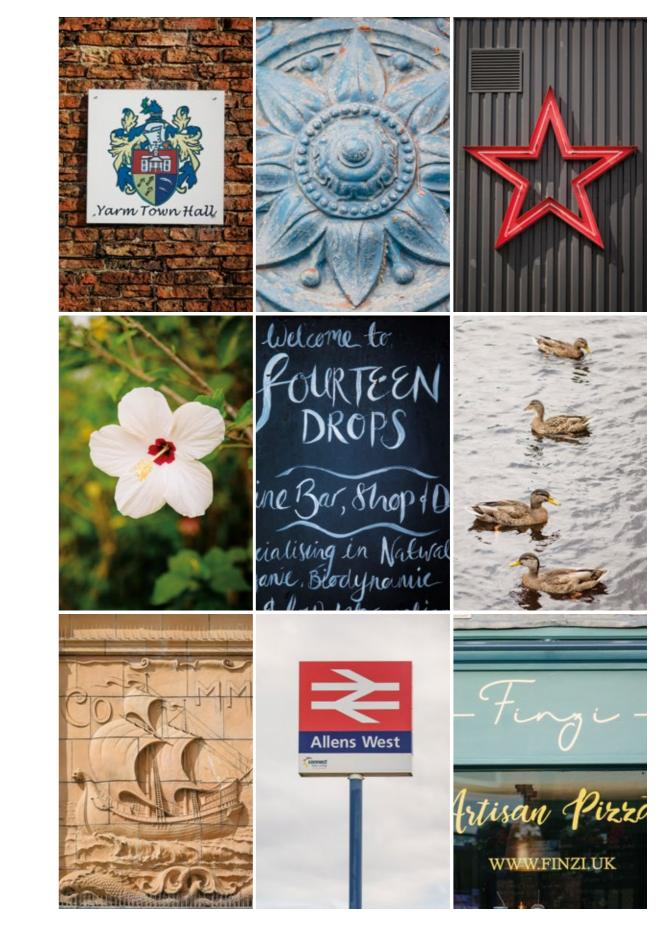
At a safe time during ourselves. building, we'll invite you to visit your new home for a Progress Meeting where you can see the craftsmanship and attention to detail for yourself before it's covered up by fittings and finishes.

everyone. Including



The many village and community halls in Eaglescliffe and the surrounding villages host a spectrum of activities. Egglescliffe Community Centre, just over half a mile away, presents craft fairs and fitness classes, amateur drama and a computer café alongside special events like live shows, quiz nights and beer festivals. A wide choice of gyms, cinemas, theatres and music venues can be found in the nearby towns.





Eaglescliffe Golf Club's beautiful and challenging Teesside course is just a few yards from Eaglescliffe Station, and opportunities for walking and cycling include the Teesside Way, extending from the East Coast through Barnard Castle to Dufton in the west. The route runs through the grounds of Preston Park and Museum, a mile and a half from Pearwood Gardens. Attractions at Preston Park range from adventure play and skateboarding areas, Butterfly World and riverboat trips to a small gauge railway. The Museum includes a Victorian street with working shops, art exhibitions and local history displays, and there are regular family events in the grounds.

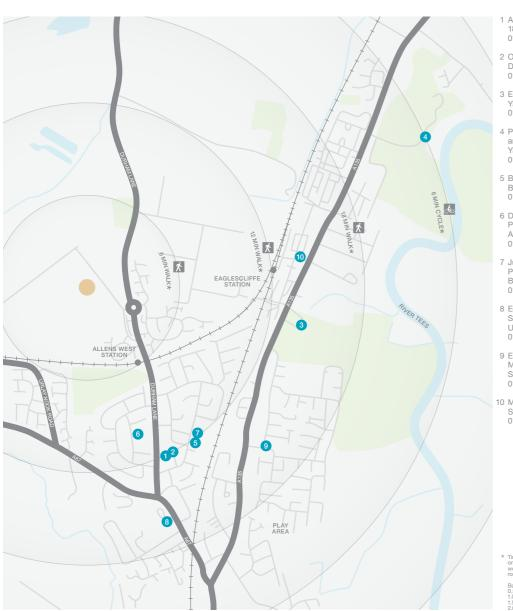




There are two primary schools within approximately ten minutes' walk. Durham Road Primary is rated 'Good' by Ofsted, and Junction Farm Primary as 'Outstanding', while Butterfield Preschool, in the grounds of Junction Farm Primary, provides nursery facilities. Egglescliffe School and Sixth Form College, a little further away, is also rated 'Outstanding'. Eaglescliffe Medical Practice, staffed by five GPs with nursing support, is less than a mile from the development, and there is a dental surgery, Mydentist, near Eaglescliffe Station.

Useful Contacts


When you leave the car at home and explore the local area by foot or bicycle, you get to know it so much better. And by using local shops and services, you'll help to keep the neighbourhood vibrant and prosperous. Every place has its own personality, and once you move in you'll soon find your favourite walks, and the shops you like best. As a starting point this map shows some of the most useful features and services within a short stroll or bike ride.



1 Alphega Pharmacy 18 Durham Lane 01642 782 676

- 2 Orchard Post Office Durham Lane 01642 784 409
- 3 Eaglescliffe Golf Club Yarm Road 01642 780 238
- 4 Preston Park Museum and Grounds Yarm Road 01642 527 375
- 5 Butterfield Pre-school Butterfield Drive 01642 188 499
- 6 Durham Lane Primary School Amberley Way 01642 780 742
- 7 Junction Farm Primary School Butterfield Drive 01642 781 586
- 8 Egglescliffe School and Sixth Form College Urlay Nook Road 01642 352 570
- 9 Eaglescliffe Medical Practice Sunningdale Drive 01642 780 113
- 10 Mydentist Station Road 01642 790 540

Innes stated are averages basis on approximate distances and would be dependent on the route taken. Based on: 0.5km = 5 to 7 mins walk 1.0km = 10 to 14 mins walk 1.5km = 15 to 21 mins walk 2.0km = 5 to 8 mins cycle



How to find us

Please see millerhomes.co.uk for development opening times or call 03308 189 959



From the A66 westbound Stay on the A66 past the turn-off for Yarm, and at the next junction leave the A66 to join Durham Lane, signposted for Eaglescliffe. After one and threequarter miles, at the roundabout take the third exit and Pearwood Gardens is straight ahead.

From the A66 eastbound

A mile after passing the turn-off for Bishopton on the left, leave the A66 following signs for Redmarshall and Eaglescliffe. Take the fourth roundabout exit to cross the A66, then the second roundabout exit into Durham Lane. After one and three quarter miles, at the roundabout take the third exit and Pearwood Gardens is straight ahead.

Sat Nav: TS16 ORW

The homes we build are the foundations of sustainable communities that will flourish for generations to come. We work in harmony with the natural environment, protecting and preserving it wherever we can. With our customers, colleagues and partners, we strive to promote better practices and ways of living. We're playing our part in making the world A Better Place.

a better place*





Registered Developer

Important Notice:

48

Although every care has been taken to ensure the accuracy of all the information given, the contents do not form part of any contract, or constitute a representation or warranty, and, as such, should be treated as a guide only. Interested parties should check with the Development Sales Manager and confirm all details with their solicitor. The developer reserves the right to amend the specification, as necessary, without prior notice, but to an equal or higher standard. Please note that items specified in literature and showhomes may depict appliances, fittings and decorative finishes that do not form part of the standard specification. The project is a new development which is currently under construction. Measurements provided have not been surveyed on-site. The measurements have been taken from architect's plans, and, as such, may be subject to variation during the course of construction. Not all the units described have been completed at the time of going to print and measurements and dimensions should be checked with the Development Sales Manager and confirmed with solicitors.

the place to be[®]

Pearwood Gardens

Why Miller Homes?

We've been building homes since 1934, that's three generations of experience. We've learned a lot about people and that's made a big difference to what we do and how we do it.

We're enormously proud of the homes we build, combining traditional craftsmanship with new ideas like low carbon technologies. The big difference is that we don't stop caring once we've finished the building, or when we've sold the house, or even once you've moved in. We're there when you need us, until you're settled, satisfied and inviting your friends round.



Development Opening Times Please see millerhomes.co.uk for development opening times or call 03308 189 959

Sat Nav: TS16 ORW

millerhomes.co.uk

March 2024

miller homes

the place to be