



At David Wilson Homes we have been building quality homes across the UK for over 40 years. Our reputation is founded on our commitment to provide traditional homes in desirable locations built to a superb specification.

We* are delighted to have received over 90% homeowner recommendation since 2010. This Home Builders Federation accolade, recognises our commitment to bring you beautiful new homes.

Our collection of beautiful homes offer a range of spacious bedroom designs, located in highly desirable locations.

We would encourage you to come and experience the David Wilson Difference and we look forward to seeing you at one of our many developments.



KINGFISHER MEADOW

A LOCATION LIKE NO OTHER





Settling down at Kingfisher Meadow means you will be within reach of a wide range of essential amenities in an established community. The beautifully traditional village of Horsford sits just six miles north of Norwich, ensuring the heart of the city is just minutes from home.

Showcasing its unique charm, the village offers a relaxed lifestyle and provides everything you'll need on the doorstep including a medical centre, pharmacy, Post Office, convenience store and a pub. Our latest collection of homes is set to make sure the finest aspects of a sought-after location are readily accessible.

While making the most of Horsford's close-knit community, families will still find many opportunities to enjoy semi-rural living.

Adjacent to mature woodland, Kingfisher Meadow has picturesque surroundings which are ready to be explored and there are countryside outings available at St Faith's Common and the 306-acre Horsford Woods.

With the best of both worlds brought to these new homes, growing families also have the benefit of knowing they have Ofsted-rated 'Good' schooling options close by, while those needing to commute to work can take advantage of swift access to the Northern Distributor Road for travel further afield.

When you move to Horsford, you join a welcoming community that's only growing in popularity.

A SENSE OF PEACE, AND SPACE







Meeting the needs of many different buyers, our thoughtfully designed properties at Kingfisher Meadow aim to provide you with a home to be proud of from the moment you open the door. We pride ourselves on building high-quality, versatile homes with open-plan and bright interiors to allow you to tailor your property to your own individual tastes.

New-found priorities are catered for as our properties feature spare rooms or studies to make space for home working or accommodating house guests, while an en suite bathroom to a main bedroom provides a sense of independence and privacy away from the hustle and bustle of a family home.

Aspirations are met through inviting hallways leading to large, airy living spaces. The hub of every home, the living rooms are perfect for evening and weekend downtime while open-plan kitchens are ideal for bringing family together. French doors opening onto gardens allow sun to sweep through the properties.

Our properties are designed with quality and energy efficiency in mind, helping you to achieve a modern lifestyle.



Horsford Phase 2B Site Plan

The Wilford 2 bedroom home

Plots: 144, 145, 154, 155, 156, 157, 201, 202, 212, 213, 240, 241, 275, 276, 277, 278, 279, 280, 283, 284,

296 ® 297

The Hadley

3 bedroom home Plots: 185, 188, 192, 197, 205, 209, 216, 226, 256, 270 @ 274

The Archford

3 bedroom home

Plots: 127, 128, 129, 130, 146, 147, 150, 151, 158, 159, 168, 169, 173, 174, 193, 194, 195, 196, 206, 207, 210, 211, 214, 215, 224, 225, 244, 245, 255, 257, 258, 261, 262, 265, 266, 267, 268, 272, 273, 299 @ 300

The Fairway

3 bedroom home Plots: 140, 141, 179 ® 180

The Abbevdale 3 bedroom home

Plots: 176, 177, 198, 199 & 200

The Winstone

4 bedroom home Plots: 112, 117, 119, 132, 134, 139,

The Holden

184, 189, 190, 191, 264 @ 303 4 bedroom home Plots: 114, 118, 122, 126, 133, 135,

149 160 163 164 167 170 181 183, 186, 187, 203, 208, 259, 271, 281, 282 @ 301

The Hollinwood

4 bedroom home Plots: 111, 161, 166, 171, 172, ®

The Ingleby

Plots: 113, 116, 120, 138, 143, 148, 260, 263, 298 @ 302

The Meriden

Plots: 115, 121, 136, 137, 152, 153,

4 bedroom home

The Avondale

Plots: 123, 131, 142, 162, 165, 182, 204, 242, 243, 246 @ 304

The Ashington

4 bedroom home Plots: 124 ® 125

4 hedroom home

Discounted Market Unit

The Wilford - DMU 2 bedroom home

Plots: 220, 221, 222, 223, 227, 228,

The Archford - DMU 3 bedroom home

Affordable Housing Shared Ownership

Affordable Housing

Sales Centre Show Home

BCP Bin Collection Point

Foul Pumping Station Visitor Parking Space

Street Light





Farmland



Existing Residential





THE WILFORD

TWO BEDROOM END-TERRACE HOME







Individual plots may vary, please speak to the Sales Adviser

The end-terraced Wilford is the ideal solution for those seeking a first or smaller home. Step through the front door and the hall leads to a separate, stylishly fitted kitchen and a downstairs WC. It then opens up into a spacious lounge and

dining area with French doors leading to the rear garden – the perfect place to entertain in good weather. Upstairs are two double bedrooms, a bathroom fitted with contemporary sanitary ware and plenty of essential storage space.



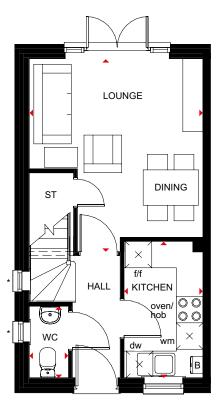
THE WILFORD TWO BEDROOM END-TERRACE HOME

Key

B Boiler

ST Store f/f Fridge/freezer space wm Washing machine space

dw Dishwasher spaceDimension location



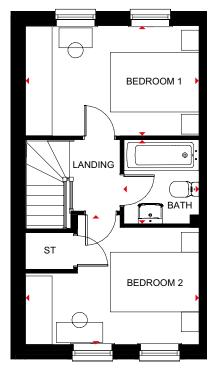
Ground Floor

 Lounge/Dining
 4362 x 3923 mm
 14'4" x 12'10"

 Kitchen
 3083 x 1780 mm
 10'1" x 5'10"

 WC
 1615 x 885 mm
 5'4" x 2'11"

*Window may be omitted on certain plots. Speak to a Sales Adviser for details on individual plots.



First Floor

 Bedroom 1
 3923 x 2492 mm
 12'10" x 8'2"

 Bedroom 2
 3923 x 2931 mm
 12'10" x 9'7"

 Bathroom
 1897 x 1695 mm
 6'3" x 5'7"



THE HADLEY

THREE BEDROOM DETACHED HOME







Individual plots may vary, please speak to the Sales Adviser

The sash-style windows give this detached home a delightfully traditional look. Yet inside, the open-plan kitchen – with its dining and family areas and separate utility room – is designed very much for busy, modern living. French doors to the garden give the whole room a bright and airy feeling.

The spacious dual-aspect lounge meanwhile provides the perfect place to relax. Upstairs are two double bedrooms, the principal bedroom with en suite, a single bedroom and a family bathroom.



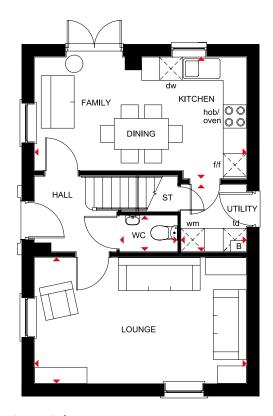


Key

B Boiler f/f Fridge/freezer space
ST Store wm Washing machine space
BH ST Bulkhead Store dw Dishwasher space

td Tumble dryer space

Dimension location



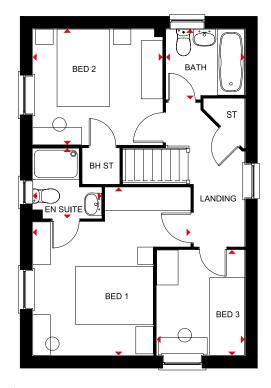
Ground Floor

 Lounge
 5455 x 3242 mm
 17'11" x 10'8"

 Kitchen/Family/
 5455 x 3131 mm
 17'11" x 10'3"

 Dining
 1727 x 1688 mm
 5'8" x 5'6"

 WC
 1484 x 932 mm
 4'10" x 3'1"



First Floor

 Bedroom 1
 4324 x 4058 mm
 14'2" x 13'3"

 En Suite
 1806 x 1771 mm
 5'11" x 5'9"

 Bedroom 2
 3341 x 2978 mm
 11'3" x 9'9"

 Bedroom 3
 2713 x 2265 mm
 8'11" x 7'5"

 Bathroom
 2025 x 1811 mm
 6'8" x 6'0"



THE ARCHFORD

THREE BEDROOM END-TERRACED HOME







Individual plots may vary, please speak to the Sales Adviser

The sash-style windows give the Archford end-terraced home a traditional look. Inside however, the stylish open-plan kitchen and dining area is designed very much for modern living with French doors opening out onto the rear garden, creating a bright, light-filled room. A lobby, separating the kitchen and the lounge, has

stairs leading to the first floor. Here, the principal bedroom has its own en suite, with a separate bathroom for the rest of the family. A further double bedroom and a single bedroom complete this attractive home.



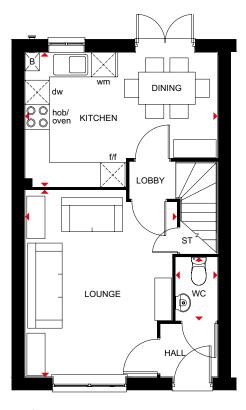
THE ARCHFORD THREE BEDROOM END TERRACED HOME

Key

B Boiler ST Store

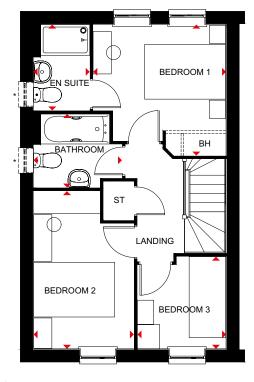
BH Bulkhead

f/f Fridge/freezer space wm Washing machine space dw Dishwasher space Dimension location



Ground Floor

Lounge Kitchen/Dining WC 4604 x 3746 mm 4750 x 3310 mm 1561 x 1030 mm 15'1" x 12'3" 15'7" x 10'10" 5'1" x 3'4"



First Floor

Bedroom 1	3234 x 3276 mm	10'7" x 10'9"
En suite	1385 x 2119 mm	4'7" x 6'11"
Bedroom 2	2475 x 3891 mm	8'1" x 12'9"
Bedroom 3	2286 x 2186 mm	7'6" x 7'2"
Bathroom	1815 x 2181 mm	5'11" x 7'2"

^{*}Window may be omitted on certain plots. Speak to a Sales Adviser for details on individual plots.



THE FAIRWAY

THREE BEDROOM HOME







Individual plots may vary, please speak to the Sales Adviser

The Fairway demonstrates a clever use of design on a corner plot to create an attractive semi-detached family home. Both the large open-plan kitchen, with dining and family areas, and the long lounge are bright and airy places thanks to French doors

leading from both rooms to the rear garden. Upstairs, a galleried landing leads to two double bedrooms – the main bedroom with en suite – a single bedroom and the family bathroom.





Key

B Boiler f/f Fridge/freezer space
ST Store wm Washing machine space

dw Dishwasher spaceDimension location

LOUNGE
oven oven
HALL KITCHEN dw mm dw B



Ground Floor

Lounge Kitchen/Dining WC

5390 x 3050 mm 5390 x 4216 mm 1448 x 1025 mm 17'8" x 10'0" 17'8" x 13'10" 4'9" x 3'4"

First Floor

 Bedroom 1
 3601 x 3111 mm
 11'10" x 10'2"

 En suite
 2161 x 1650 mm
 7'1" x 5'5"

 Bedroom 2
 3165 x 3406 mm
 10'5" x 11'2"

 Bedroom 3
 3542 x 2136 mm
 11'7" x 7'0"

 Bathroom
 2518 x 1700 mm
 8'3" x 5'7"



THE ABBEYDALE

THREE BEDROOM DETACHED HOME







Individual plots may vary, please speak to the Sales Adviser

The Abbeydale's traditional look conceals the modern, flexible home inside. A good-sized lounge, where all the family can relax, leads to a bright, open-plan kitchen and dining area, with access to the rear garden via French doors. A separate utility

adds practicality and an integral garage provides extra security. Upstairs are three double bedrooms – the spacious principal bedroom with en suite and dressing area – and a family bathroom with shower.



Key

THE ABBEYDALE
THREE BEDROOM DETACHED HOME

B Boiler BH Bulkhead
ST Store f/f Fridge/freezer space

wm Washing machine space dw Dishwasher space

td Tumble dryer space

Dimension location

B WC WITCHEN hob

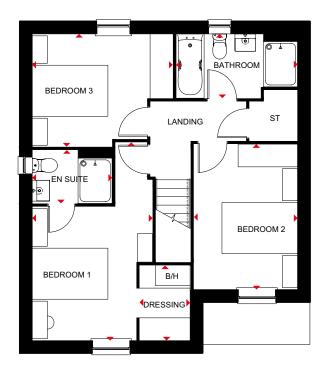
Ground Floor

 Lounge
 4699 x 3179 mm
 15'5" x 10'5"

 Kitchen/Dining
 5839 x 3322 mm
 19'2" x 10'11"

 WC
 1547 x 1087 mm
 5'1" x 3'7"

 Utility
 1687 x 1624 mm
 5'6" x 5'4"



First Floor

Bedroom 1	5242 x 3179 mm	17'2" x 10'5"
En Suite	2110 x 1412 mm	6'11" x 4'8"
Dressing	1987 x 1336 mm	6'6" x 4'5"
Bedroom 2	3845 x 2741 mm	12'7" x 9'0"
Bedroom 3	3714 x 2982 mm	12'2" x 9'9"
Bathroom	3212 x 1700 mm	10'6" x 5'7"



THE WINSTONE

FOUR BEDROOM HOME







Individual plots may vary, please speak to the Sales Adviser

The Winstone is a truly magnificent detached family home. The elegant central hall leads to the stylish open-plan kitchen with bright breakfast and family areas, and a glazed bay leading to the garden. French doors also open onto the garden from the spacious lounge. The separate dining room, study and utility room

complete the ground floor. Upstairs are four double bedrooms, the beautiful principal bedroom with dressing area and full en suite. The second bedroom also has an en suite, and the large bathroom with shower provides for the rest of the family.



THE WINSTONE

Key

B Boiler ST Store CYL Cylinder f/f Fridge/freezer space wm Washing machine space dw Dishwasher space td Tumble dryer space

Dimension location

FAMILY

OO hob KITCHEN

Oven

OVEN

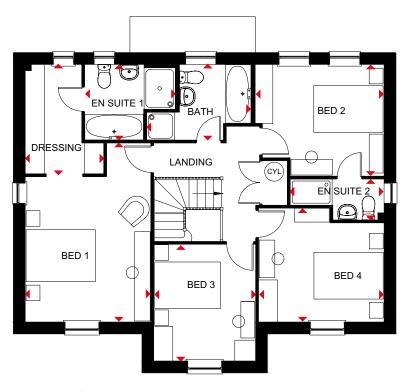
DINING

DINING

WC C

Ground Floor

Lounge 5171 x 3675 mm 16'11" x 12'0"
Kitchen/Family/Breakfast 6540 x 5725 mm 21'5" x 18'9"
Dining 3563 x 2851 mm 11'8" x 9'4"
Study 3675 x 2180 mm 12'0" x 7'2"
Utility 2250 x 1591 mm 7'4" x 5'3"
WC 1475 x 1210 mm 4'10" x 4'0"



First Floor

Bedroom 1	5169 x 3624 mm	16'11" x 11'10"
Dressing	3155 x 2265 mm	10'4" x 7'5"
En suite 1	2615 x 2182 mm	8'7" x 7'2"
Bedroom 2	3722 x 3223 mm	12'2" x 10'7"
En suite 2	2710 x 1178 mm	8'11" x 3'10"
Bedroom 3	3368 x 2940 mm	11'1" x 9'8"
Bedroom 4	3623 x 3288 mm	11'10" x 10'9"
Bathroom	3014 x 2182 mm	9'10" x 7'2"



THE HOLDEN

FOUR BEDROOM DETACHED HOME







Individual plots may vary, please speak to the Sales Adviser

Sash-style windows give The Holden a charming, traditional look, yet inside it is designed very much for modern family living. A beautiful glazed bay leading to the garden makes the openplan kitchen, family and dining areas exceptionally bright and airy. A separate utility room also has access to the garden,

while a large bay-fronted lounge and a separate study provide room to relax and work. Upstairs are four double bedrooms, the principal bedroom with en suite, and a family bathroom with shower.



THE HOLDEN FOUR BEDROOM DETACHED HOME

Key

CYL Cylinder

B Boiler f/f Fridge/freezer space
ST Store wm Washing machine space

dw Dishwasher space

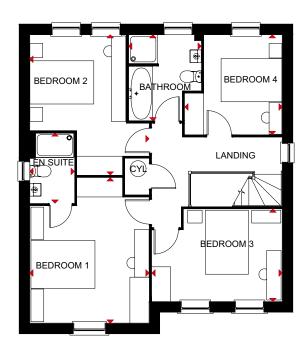
td Tumble dryer space

Dimension location

dw KITCHEN	DINING WM X
	WC ST
LOUNGE	HALL

Ground Floor

Lounge 5802 x 3728 mm 19'0" x 12'3"
Kitchen/Family/Dining 6147 x 4685 mm 20'2" x 15'4"
Study 2886 x 2361 mm 9'6" x 7'9"
Utility 2545 x 1593 mm 8'4" x 5'3"
WC 1498 x 1593 mm 4'11" x 5'3"



First Floor

Bedroom 1	4543 x 3728 mm	14'11" x 12'3"
En suite	2190 x 1390 mm	7'2" x 4'7"
Bedroom 2	4384 x 3728 mm	14'4" x 12'3"
Bedroom 3	4073 x 2886 mm	13'4" x 9'5"
Bedroom 4	3120 x 3043 mm	10'3" x 10'0"
Bathroom	2689 x 2266 mm	8'10" x 7'5"



THE HOLLINWOOD

FOUR BEDROOM DETACHED HOME







Individual plots may vary, please speak to the Sales Adviser

Sash-style windows give The Hollinwood a delightful, traditional look, while inside it is designed very much for busy family life. An attractive glazed bay leading to the garden creates a light atmosphere in the open-plan kitchen with flexible dining and family space. The kitchen also has an adjacent utility room.

The dual-aspect lounge provides the perfect place for the whole family to relax. Upstairs are three double bedrooms, the principal bedroom with en suite, a single bedroom and a family bathroom.



THE HOLLINWOOD FOUR BEDROOM DETACHED HOME

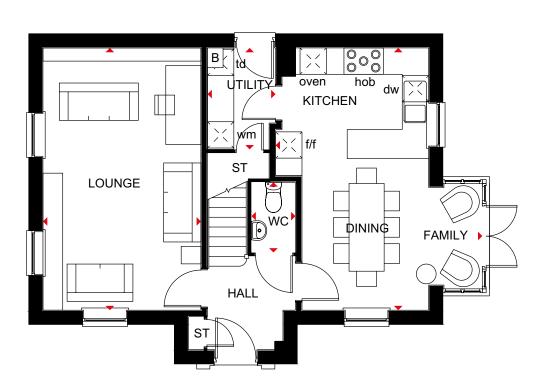
Key

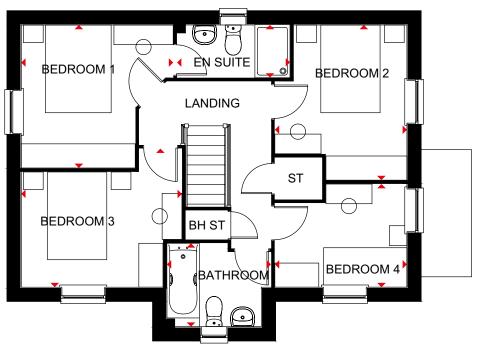
B Boiler wm Washing machine space

ST Store dw Dishwasher space

td Tumble dryer space f/f Fridge/freezer space

BH ST Bulkhead store Dimension location





Ground Floor

Lounge Kitchen/Family/Dining 5978 x 4711 mm 19'7" x 15'5" Utility WC

3600 x 5978 mm 11'10" x 19'7" 1550 x 2312 mm 5'1" x 7'7" 1000 x 1600 mm 3'3" x 5'3"

First Floor

1113111001		
Bedroom 1	3462 x 3260 mm	11'4" x 10'8"
En suite	2574 x 1200 mm	8'5" x 4'0"
Bedroom 2	3537 x 3009 mm	11'7" x 9'10"
Bedroom 3	3661 x 3159 mm	12'0" x 10'4"
Bedroom 4	3009 x 2352 mm	9'10" x 7'9"
Bathroom	2373 x 1900 mm	7'9" x 6'3"



THE INGLEBY

FOUR BEDROOM DETACHED HOME







Individual plots may vary, please speak to the Sales Adviser

The sash-style windows of this family home give it a delightfully traditional feel, while inside, the large open-plan kitchen with its dining and family areas is designed very much for modern living. Essential utility space is discreetly tucked away in a corner of the kitchen and French doors give access to the rear

garden. The separate lounge provides a comfortable haven where everyone can relax. Upstairs are two double bedrooms, the principal bedroom with en suite, two single bedrooms and a family bathroom.





Key

B Boiler ST Store

f/f Fridge/freezer space

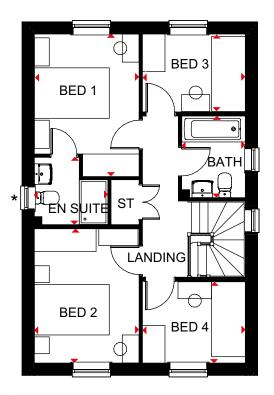
wm Washing machine space dw Dishwasher space td Tumble dryer space

Dimension location

oven FAMILY O O hob DINING KITCHEN dw f/f LOUNGE HALL

Ground Floor

4930 x 3100 mm 16'2" x 10'2" Lounge Kitchen/Family/Dining 5635 x 4305 mm 18'6" x 14'1" 2206 x 900 mm 7'3" x 2'11"



First Floor

Bedroom 1	3802 x 2800 mm	12'6" x 9'2"
En suite	1962 x 1800 mm	6'5" x 5'11"
Bedroom 2	3587 x 2800 mm	11'9" x 9'2"
Bedroom 3	2747 x 2066 mm	9'0" x 6'9"
Bedroom 4	2747 x 2172 mm	9'0" x 7'1"
Bathroom	2179 x 1700 mm	7'2" x 5'7"

*Window may be omitted on certain plots. Speak to a Sales Adviser for details on individual plots.



THE MERIDEN

FOUR BEDROOM DETACHED HOME



Individual plots may vary, please speak to the Sales Adviser

The Meriden is a bright place to call home with its attractive bay-fronted lounge and a light-filled glazed bay in the kitchen/dining area leading to the garden. A family space in the kitchen increases flexibility for living and entertaining, while a separate

utility room adds practicality and an integral garage provides extra security. Upstairs are four double bedrooms, the generous Principal bedroom with en suite, and a family bathroom with shower.

THE MERIDEN FOUR BEDROOM DETACHED HOME

Key

ST Store

B Boiler CYL Cylinder

CYL Cylinder wm Washing machine space f/f Fridge/freezer space dw Dishwasher space

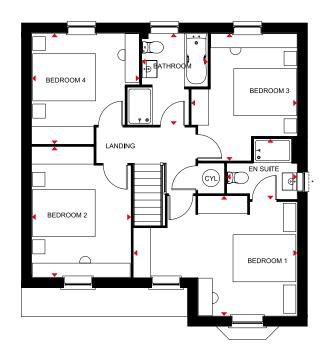
td Tumble dryer space

Dimension location

B td UTIVITY WMT WMT GARAGE	DINING OVEN HALL HALL HOLINGS
	LOUNGE

Ground Floor

Lounge 5767 x 3235 mm 18'11" x 10'7"
Kitchen/Family/Dining 6486 x 4735 mm 21'3" x 15'6"
Utility 2305 x 1877 mm 7'7" x 6'2"
WC 1786 x 882 mm 5'10" x 2'11"



Ei	ret	E1	_	_	,
ГΙ	rst	ш	О	О	r

17'1" x 12'6" 5208 x 3822 mm Bedroom 1 2235 x 1923 mm 7'4" x 6'4" En Suite 4161 x 3155 mm 13'8" x 10'4" Bedroom 2 4056 x 3365 mm 13'3" x 11'0" Bedroom 3 3527 x 3423 mm 11'7" x 11'3" Bedroom 4 Bathroom 2913 x 210 mm 9'6" x 6'11"



THE AVONDALE

FOUR BEDROOM DETACHED HOME







Individual plots may vary, please speak to the Sales Adviser

This tasteful, double-fronted, detached home, with elegant sash-style windows, provides plenty of flexible living space. The Avondale's generous open-plan kitchen has a dedicated dining area with an attractive bay window, and a separate utility room.

A large, triple-aspect lounge leads to the garden via French doors and a separate study provides quiet space to work. Upstairs are four double bedrooms, the principal with en suite, and a family bathroom with bath and shower.



THE AVONDALE FOUR BEDROOM DETACHED HOME

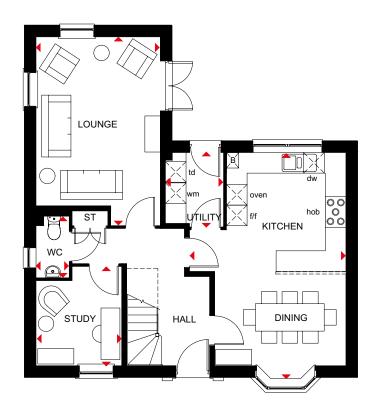
Key

CYL Cylinder

B Boiler f/f F ST Store wm V

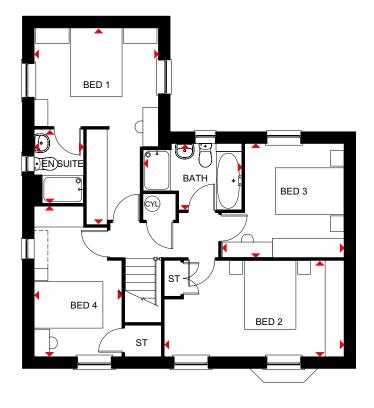
f/f Fridge/freezer space wm Washing machine space dw Dishwasher space td Tumble dryer space

Dimension location



Ground Floor

Lounge Kitchen/Dining Utility Study WC 5490 x 3615 mm 6600 x 4550 mm 2164 x 1687 mm 2885 x 2490 mm 1793 x 963 mm 5'10" x 11'10" 21'7" x 14'11" 7'7" x 5'6" 9'5" x 8'2" 5'10" x 3'1"



First Floor

Bedroom 1 5720 x 3615 mm 18'9" x 11'10" 2151 x 1435 mm En suite 7'0" x 4'8" Bedroom 2 5227 x 2800 mm 17'1" x 9'2 Bedroom 3 3566 x 3316 mm 11'8" x 10'10" Bedroom 4 4376 x 2550 mm 14'4" x 8'4" Bathroom 2871 x 1929 mm 9'5" x 6'4"



THE ASHINGTON

FOUR BEDROOM DETACHED HOME







Individual plots may vary, please speak to the Sales Adviser

The Ashington demonstrates a clever use of design on a corner plot to create an attractive detached family home. Both the large kitchen/breakfast room and the long, bayfronted lounge open onto the rear garden via French doors, naturally creating extended living space in good weather.

A separate dining room, meanwhile, is the perfect place for entertaining indoors. Upstairs are three double bedrooms – the principal bedroom with en suite – a single bedroom and the family bathroom.



THE ASHINGTON

Key

B Boiler f/ ST Store w

BH ST Bulkhead store

f/f Fridge/freezer space wm Washing machine space dw Dishwasher space Dimension location

LOUNGE

dw R

KITCHEN /

BREAKFAST

wm X

OVEN hob

DINING

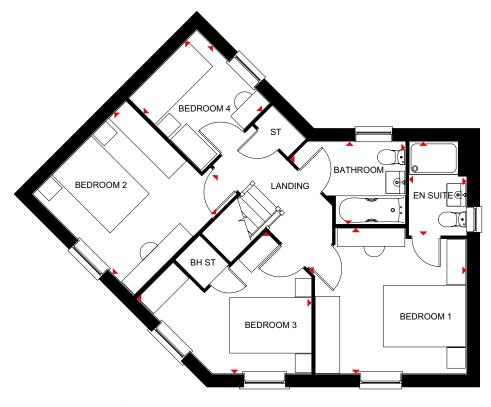
Ground Floor

 Lounge
 6047 x 3445 mm
 19'10" x 11'4"

 Kitchen/Breakfast
 5179 x 2895 mm
 17'0" x 9'6"

 Dining
 4583 x 2605 mm
 15'0" x 8'7"

 WC
 1720 x 1699 mm
 5'8" x 5'7"



First Floor

 Bedroom 1
 3823 x 3546 mm
 12'7" x 11'8"

 En suite
 2281 x 1400 mm
 7'5" x 4'7"

 Bedroom 2
 3511 x 3506 mm
 11'6" x 11'6"

 Bedroom 3
 4250 x 3455 mm
 13'11" x 11'4"

 Bedroom 4
 2350 x 2518 mm
 7'9" x 8'11"

 Bathroom
 2805 x 2015 mm
 9'2" x 6'7"



NEW HOME COMES WITH PEACE OF MIND

David Wilson Homes has been crafting beautiful new homes since 1958. Our decades of experience and unrelenting commitment to excellences means that over 90% of our homeowners would recommend us to a friend, which is why we've been awarded 5 Stars by the Home Builders Federation every year since 2010. What's more, our homes come with an NHBC Buildmark Warranty which gives you a 10 year structural warranty and a 2 year fixtures and fittings warranty** as standard. You're always safe in the knowledge that you can buy one of our new homes with confidence.

WHAT DOES YOUR WARRANTY COVER?

- Central heating system plus any fires
- Hot and cold plumbing system
- Appliances
- Kitchen units
- Electrical system
- Sanitary ware taps and shower doors
- Windows

- External and interiors doors
- Ironmongery
- Renewable energy installation (if fitted)
- Internal/external drainage system
- Boundary brick walls
- Driveway

- 24-hour emergency cover for 2 years
- An NHBC 10 year Buildmark Warranty means we have complied with the NHBC Standards which set out the technical requirements for design, materials and workmanship in new home construction. This is just one of the added benefits of buying a new home.

WARRANTY EXCLUSIONS

While your warranty includes most elements, certain aspects cannot be covered including:

- Garden landscapina
- Fences

Wear and tear

Your own alterations

- Registered Social Landlord Homes
 Carpets and floor coverings
- Failure to maintain

Wilful damage





*"We" and "us" refer to the Barratt Developments PLC Group brands. **First 2 years covered by Builder Warranty & NHBC Guarantee or similar. Years 3-10 covered by NHBC insurance or similar. Full exclusions and limitations can be found on the NHBC website. Available on virtually all of our developments. Images may include optional upgrades at additional cost. All information in this document is correct to the best of our knowledge at the time of going to print. Calls to 03 numbers are charged at the same rate as dialling an 01 or 02 number. If your fixed line or mobile service has inclusive minutes to 01/02 numbers, then calls to 03 are counted as part of this inclusive call volume. Non-BT customers and mobile phone users should contact their service providers for information about the cost of calls.

NEW HOMES

Quality Code







Housebuilders and developers who build new homes will be expected to register with the New Homes Quality Board (NHQB). As long as a house-builder or developer has followed the correct registration process, including completing the necessary training, introducing a complaints procedure, and following other processes and procedures that are needed to meet the requirements of this New Homes Quality Code (the code), they will become a registered developer.

Registered developers agree to follow the code and the New Homes Ombudsman Service, including accepting the decisions of the New Homes Ombudsman in relation to dealings with customers. If a registered developer does not meet the required standards, or fails to accept and act in line with the decisions of the New Homes Ombudsman, they may have action taken against them, including being removed from the register of registered developers.

The code sets out the requirements that registered developers must meet. The code may be updated from time to time to reflect changes to industry best practice as well as the decisions of the New Homes Ombudsman Service.

All homes built by registered developers must meet building-safety and other regulations. All registered developers should aim to make sure there are no snags or defects in their properties before the keys are handed over to a customer. If there are any snags or defects, these should be put right within the agreed timescales.

What the code covers

For the purposes of this code, 'customer' means a person who is buying or intends to buy a new home which they will live in or give to another person. (If a new home is being bought in joint names, 'the customer' includes all the joint customers.) However, the New Homes Quality

Board have also started work to consider other groups of customers and what they should be able to expect from a new home. This includes shared owners and people who are buying a new home to let to other people. Any changes the New Homes Quality Board make to the code to reflect the needs of other groups of customers will be developed through consultation, and they will continually assess and review the effectiveness of the code, and any new laws or regulations that apply. Other areas which are not covered by the code are claims for loss of property value or blight (where a property falls in value or becomes difficult to sell because of major public work in the area), personal injury or claims that are not covered by the scheme rules of the New Homes Ombudsman Service.





Nothing in this code affects any other rights the customer has by law and does not replace any legislation that applies to the new home. Customers do not have to make a complaint to the New Homes Ombudsman Service if they are not satisfied with a matter that is covered by the code. They may decide to take other action, such as through the civil courts or other ombudsman or regulator. We are on the New Homes Quality Code register of registered developers. "We" refers to the Barratt Developments PLC group brands including Barratt London, Barratt Homes and David Wilson Homes. All images used are for illustrative purposes. These and the dimensions given are illustrative for this house type and individual properties may differ. Please check with your Sales Adviser in respect of individual properties. We give maximum dimensions within each room which includes areas of fixtures and fittings including fitted furniture. All images, photographs and dimensions are not intended to be relied upon for, nor to form part of, any contract unless specifically incorporated in writing into the contract.

DAVID WILSON HOMES

WHERE QUALITY LIVES

dwh.co.uk or call 0333 355 8489