# Twigworth Green







# Twigworth Green

A taste of local life







### Welcome to Twigworth Green

This vibrant development on the outskirts of Gloucester combines modern living with community charm.

Twigworth Green offers a choice of 3 and 4 bedroom quality homes in a countryside setting. Conveniently located near the entrance to the development is a purpose-built local centre which includes facilities such as a Co-op Food store, Twigworth Bakery shop and café and takeaway outlet. On-site you'll find a wealth of public open space, play areas and a proposed primary school, sports pitches and pavilion. The Gloucestershire Way footpath runs nearby.

Twigworth Green is less than 3 miles to the city centre which boasts the magnificent, 11th Century Cathedral, two indoor shopping centres, a popular Farmers' Market; an array of independent and High Street retailers as well as pubs, cafes, restaurants, cinemas and sports and leisure facilities.

The development is just off the A38 that links the ancient riverside town of Tewkesbury, 8 miles away, to Gloucester. From the city there are trains direct to Bristol, Cardiff, Cheltenham and Worcester.

The city is also famous for the Beatrix Potter Tailor of Gloucester museum and shop and the 13th Century Blackfriars Priory – Britain's most complete example of a medieval, Dominican Priory.

Gloucester Docks has a pretty waterfront and converted Victorian warehouses, museums, bars, restaurants and cafes

- and is a regular venue for festivals throughout the year. You will find Gloucester antiques centre on Westgate Street in the city centre.

The nearby Gloucester Quays outlet centre has great value designer brands, plus a multiplex cinema and restaurants. Sports-lovers are only two miles from Gloucester's Kingsholm Rugby Ground and the city centre GL1 Leisure Centre offers the full range of sports and fitness facilities.

The spa town of Cheltenham is only a 20 minute drive away with its beautiful Regency buildings, festivals of culture and famous racecourse. Stroll along the tree-lined Promenade and enjoy the cafe culture of the historic Montpellier and Suffolks districts with their exclusive boutiques and specialist independent shops.

The Cotswolds Area of Outstanding Natural Beauty with its National Trail, woodlands and nature reserves, is only a short drive, and the ancient Royal Forest of Dean is about a half hour's drive.

These homes include popular features such as open-plan living areas, stylish fitted kitchens, bi-fold doors and spacious main bedrooms with en suites.

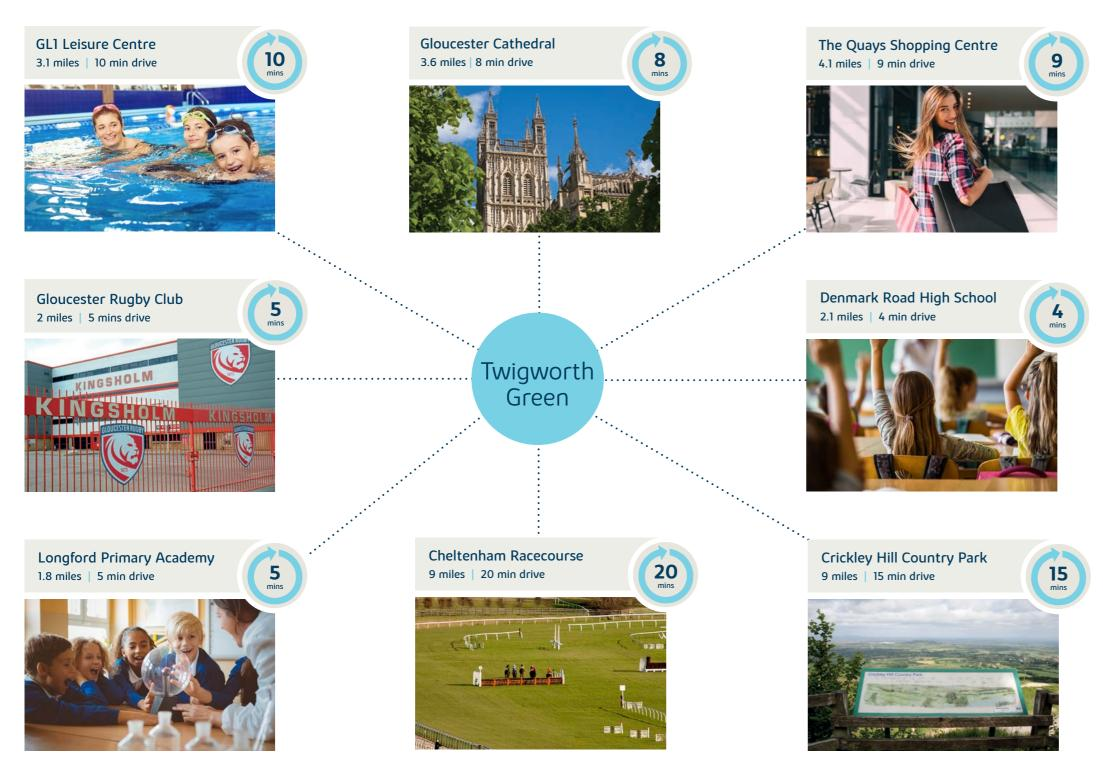
So if you're looking for a quality new home in this sought after location your search ends here.

### The perfect position

#### Education for everyone

There are proposals for Twigworth Green to have its own primary school on the development. The neighbouring village of Innsworth has Infants and Junior Schools, both rated 'Good' by Ofsted. There's also a brand new school in Longford - Longford Park Primary Academy with onsite nursery and pre-school is just five minutes drive away.


For senior pupils the city's Denmark Road High School has twice been recognised as the best secondary school in the county by the Real Schools Guide. Sir Thomas Rich's School is a grammar for boys, with Specialist College status and has a mixed sixth form. It's rated 'Outstanding' by Ofsted. The independent King's School also offers a high standard of private education for 3 – 18-year olds.



\*For further details please see our sales consultant. Distances and timings are approximate and for reference only. Calculated using maps.google.co.uk







# A community to be proud of

We know that the area surrounding your new home is just as important as the features within it. As well as bringing a range of new homes to the area, we also make commitments that are chosen based on the needs of our community, and we work with the local council to deliver them. We are proud to have invested over **£6.9 million** in local schemes to support the community surrounding your new home in Twigworth.\*

#### These schemes include:

### Sports and leisure





### Highway and footway improvements



Å

Library



\* Details correct at time of going to print. Please see the sales consultant for further details




Secondary School





### Bovis Homes has invested more than £6.9 million towards community schemes ??







Nurseries





### Personalise your new home with upgrades and extras from our **Select** range, where the choice is yours

Customise your kitchen with stylish worktops and the latest modern appliances and personalise your bathrooms with stunning ceramics.

Using the **Select** range there are various options allowing you to create your perfect property which is truly unique to you.

You can personalise every space in your home from kitchen cupboards and electrics to built in wardrobes and if you have a preference for flooring, you can select from our diverse range that includes luxurious carpets, stylish Karndean, ceramics and vinyl.

- Pick up a **Select** brochure from a sales consultant today to find an extensive list of items available, including:
- Quartz or Granite worktops
- A selection of kitchen packages including integrated appliances
- Flooring
- Built-in wardrobes
- Upgraded tiling and many more!
- The choice is yours with Select.

### Purchase assistance schemes

Wherever you are in the home-buying market – a first-time buyer, looking to step up the property ladder or a downsizer – we have a variety of great purchase assistance schemes!

Smooth Move	Smooth owners estate a estate a
Home Exchange	With Ho knowing meaning the esta
Shared Ownership	A schen of your the rem
Armed Forces	Helping home w governr
Dooosit Holock	With De
Deposit Unlock	or next Bovis H value of

**Key Worker** 



oth Move is our scheme for all existing property ers to save time and money. We deal with the te agents to sell your home and even pay the te agents' fees!

Home Exchange you can have peace of mind wing that we are your guaranteed buyer, ning you'll have a chain-free move without estate agents' fees.

neme where you can purchase up to 75% share our chosen home and pay a monthly rent on remaining part.

ing members of the Armed Forces to own a e with assistance from Bovis Homes, the ernment and the Ministry of Defence.

Deposit Unlock, whether you are a first time ext time buyer, you could purchase a new s Home with just a 5% deposit up to the e of £750,000!

Helping essential key workers get on the housing ladder with assistance from Bovis Homes and access to purchase assistance schemes requiring as little as a 5% deposit.

### A home designed with you in mind

We are constantly reviewing our houses and ensuring they are everything that our customers want in a home. We are proud to have developed and launched a new range of homes.

These homes have been created to embrace modern design and styling, whilst retaining classic architectural traditions

An integral part of the design process for our new range of homes was to ensure they have a real wow factor and eye-catching kerb appeal. From designing external elevations to create attractive street scenes through to maximising the flow and size of the rooms, the homes include a variety of features to capture the attention.

The size, positioning and number of windows in our new housing collection have created bright and airy homes, this mixed in with the higher ceilings gives your property a spacious feel. The flow and layout of the new homes has been a key consideration to accommodate today's lifestyles, with a focus on future living.

With the kitchen at the heart of the home, impressive family spaces have been included within them to create sociable living areas, while attention on bedroom 1 and en suites has given the homes added desirability.

Many of the properties include popular bi-fold doors helping to bring the outside in and enhance the gardens as an extended living area.





# Firm foundations means peace of mind for you

When buying a new home, you want to be sure you can trust your builder. Choosing a Bovis Home gives you the peace of mind that comes from choosing a company that has been building some of the **best homes in the UK for more than a hundred years.** 

We pride ourselves on being one of the country's leading housebuilders and have established an enviable reputation for the quality of our build and design, specification and customer service.

Each Bovis Home is carefully planned both to meet your needs and to integrate into the existing location.

We will often use local materials and reflect regional features. Trees are retained wherever possible and new landscaping added, along with footpaths and cycleways in many cases to help create a wonderful place to live.



### Twigworth Green Tewkesbury Road, Twigworth Gloucester GL2 9GT 01452 642082

#### From Gloucester

- Leave Gloucester on Black Dog Way
- At the roundabout continue onto the A38 Tewkesbury Road
- At the next roundabout take the second exit
- Continue on the A38 Tewkesbury Road for approximately one mile
- On entering Twigworth pass St Matthew's Church
- Twigworth Green will be found at the roundabout on your right.

Cover photograph of Twigworth. Not view from the development. The streetscene has been produced for illustrative purposes only. Please check the details of the homes you are interested in with our sales consultant.

Vistry Cotswolds region Cleeve Hall, Cheltenham Road, Bishops Cleeve, Cheltenham, Gloucestershire GL52 8GD. Telephone: 01242 388 502 Produced by the Vistry Group Design Studio. When you have finished with this leaflet please recycle it. WTWIG DS08471 / 12.23





This plan has been produced for home identification purposes only and is not to scale. The development layout, landscaping and tenure of all dwellings may be subject to change throughout the course of the development. Finishes and materials may vary from those shown on the plan. Please check the details of your chosen plot and house type with the sales consultant. Development layout plan correct at time of production.



### The Rowan 3 bedroom home

Bovis Homes

### The Rowan

3 bedroom home

Ground floor		metres	feet / inches
Kitchen	2.8	5 x 2.46	9' 4" x 8' 1"
Sitting / dining room	5.4	9 x 5.19	18' 0" x 17' 0"
First floor			
Bedroom 1	3.6	8 x 3.57	12' 1" x 11' 8"
Bedroom 2	2.9	7 x 2.44	9' 8" x 8' 0"
Bedroom 3	3.5	4 x 2.13	11' 7" x 6' 11"
ovn o	ven	ffzs	fridge freezer space
h l	hob	cup'd	cupboard
ds dishwasher sp	ace	<≻	measuring points
ws washing machine sp	ace		

#### The Rowan | X306 Twigworth Green |

The floorplan has been produced for illustrative purposes only. Room sizes shown are between arrow points as indicated on plan. The dimensions have tolerances of + or -50mm and should not be used other than for general guidance. If specific dimensions are required, enquiries should be made to the sales consultant. The floor plans shown are not to scale. Measurements are based on the original drawings. Slight variations may occur during construction.

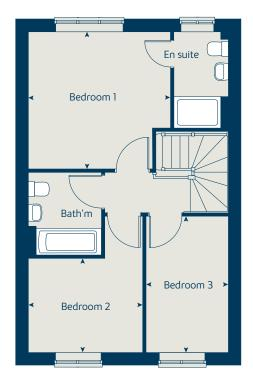
The illustrations shown are computer generated impressions of how the property may look and are indicative only. External details or finishes may vary on individual plots and homes may be built in either detached or attached styles depending on the development layout. Exact specifications, window styles and whether a property is left or right handed may differ from plot to plot. Please speak to our sales consultant for specific plot details.

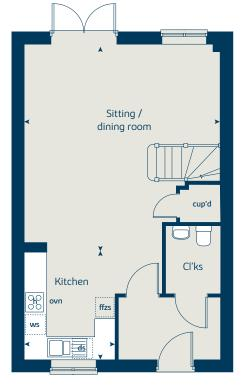
Produced by the Vistry Group Design Studio.

When you have finished with this leaflet please recycle it. WTWIG DS08471 / 02.24  $\,$ 

## Bovis Homes

#### First floor







### The Spruce 3 bedroom home

Bovis Homes

### The Spruce

3 bedroom home

Ground floor		metres	feet / inches
Kitchen	3.23	3 x 2.69	10' 7" x 8' 9"
Dining area	3.14	4 x 2.30	10' 3" x 7' 6"
Sitting room	5.53	3 x 3.32	18' 1" x 10' 10"
First floor			
Bedroom 1	3.39	€ x 3.33	11' 1" x 10' 11"
Bedroom 2	3.61 x 3.18		11' 10" x 10' 5"
Bedroom 3	3.6	1 x 2.25	11' 10" x 7' 4"
ovn	oven	ffzs	fridge freezer space
h	hob	cup'd	cupboard
ds dishwasher space		<b>&lt; &gt;</b>	measuring points

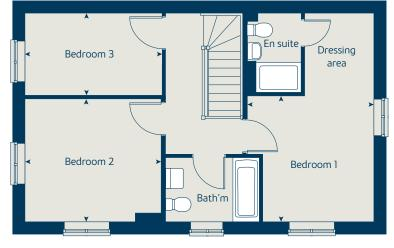
#### The Spruce | X307 (IF) Twigworth Green |

The floorplan has been produced for illustrative purposes only. Room sizes shown are between arrow points as indicated on plan. The dimensions have tolerances of + or -50mm and should not be used other than for general guidance. If specific dimensions are required, enquiries should be made to the sales consultant. The floor plans shown are not to scale. Measurements are based on the original drawings. Slight variations may occur during construction.

The illustrations shown are computer generated impressions of how the property may look and are indicative only. External details or finishes may vary on individual plots and homes may be built in either detached or attached styles depending on the development layout. Exact specifications, window styles and whether a property is left or right handed may differ from plot to plot. Please speak to our sales consultant for specific plot details.

Produced by the Vistry Group Design Studio. When you have finished with this leaflet please recycle it. WTWIG DS08471 / 02.24

#### First floor









### The Beech 3 bedroom home

Bovis Homes

### The Beech

### 3 bedroom home

Ground floor	metres	feet / inches
Kitchen / dining room	4.74 x 2.93	15' 6" x 9' 7"
Sitting room	4.00 x 3.72	13' 1" x 12' 2"
First floor		
Bedroom 2	4.74 x 2.50	15' 7" x 8' 2"
Bedroom 3	3.39 x 2.49	11' 1" x 8' 2"
Second floor		
Bedroom 1	4.74 x 4.06	15' 6" x 13' 3"
ovn ove	n ffzs	fridge freezer space
h ho	b cup'd	cupboard
ds dishwasher spac	e 🔺 >	measuring points
ws washing machine space		

#### The Beech | X309 Twigworth Green |

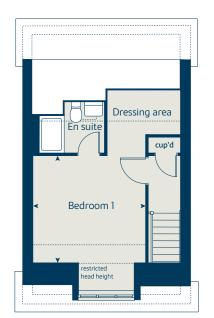
The floorplan has been produced for illustrative purposes only. Room sizes shown are between arrow points as indicated on plan. The dimensions have tolerances of + or -50mm and should not be used other than for general guidance. If specific dimensions are required, enquiries should be made to the sales consultant. The floor plans shown are not to scale. Measurements are based on the original drawings. Slight variations may occur during construction.

The illustrations shown are computer generated impressions of how the property may look and are indicative only. External details or finishes may vary on individual plots and homes may be built in either detached or attached styles depending on the development layout. Exact specifications, window styles and whether a property is left or right handed may differ from plot to plot. Please speak to our sales consultant for specific plot details.

Produced by the Vistry Group Design Studio. When you have finished with this leaflet please recycle it. WTWIG DS08471 / 02.24

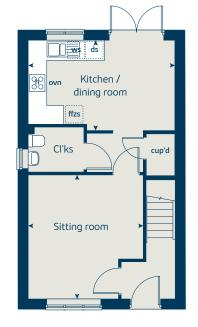
## Bovis Homes

#### Second floor



#### First floor







### **The Aspen** 4 bedroom home

Bovis Homes

## The Aspen

4 bedroom home

Ground floor		metres	feet / inches
Kitchen / dining area	7.77 x 3.37		25' 6" x 11' 0"
Sitting room	5.04	4 x 3.39	16' 6" x 11' 1"
Study	2.01 x 2.01		6' 7" x 6' 7"
First floor			
Bedroom 1	4.05	5 x 2.68	13' 3" x 9' 5"
Bedroom 2	3.63 x 3.20		11' 11" x 10' 6"
Bedroom 3	4.07 x 2.45		13' 4" x 8' 0"
Bedroom 4	3.6	1 x 2.45	11' 10" x 8' 0"
ovn o	ven	ffzr	fridge freezer
h	hob	ldr	larder
ds dishwasher sp	ace	cup'd	cupboard
ws washing machine sp	ace	< >	measuring points

#### The Aspen | X414 (F) Twigworth Green |

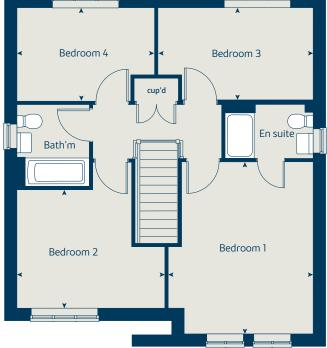
The floorplan has been produced for illustrative purposes only. Room sizes shown are between arrow points as indicated on plan. The dimensions have tolerances of + or -50mm and should not be used other than for general guidance. If specific dimensions are required, enquiries should be made to the sales consultant. The floor plans shown are not to scale. Measurements are based on the original drawings. Slight variations may occur during construction.

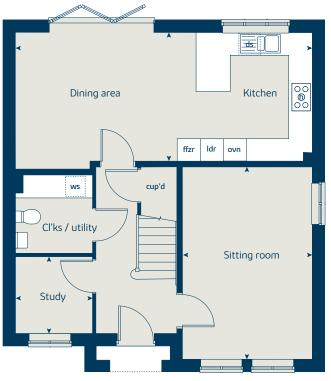
The illustrations shown are computer generated impressions of how the property may look and are indicative only. External details or finishes may vary on individual plots and homes may be built in either detached or attached styles depending on the development layout. Exact specifications, window styles and whether a property is left or right handed may differ from plot to plot. Please speak to our sales consultant for specific plot details.

Produced by the Vistry Group Design Studio.

When you have finished with this leaflet please recycle it. WTWIG DS08471 / 02.24  $\,$ 

First floor









### The Orchard 4 bedroom home

Bovis Homes

### The Orchard 4 bedroom home

Ground floor	metres	feet / inches		
Kitchen / family / dining	8.00 x 3.55	26' 3" x 11' 8"		
Sitting room	4.32 x 4.29	14' 2" x 14' 1"		
Study	2.68 x 1.84			
First floor				
Bedroom 1	4.29 x 3.05	14' 1" x 10' 0'		
Bedroom 2	4.71 x 2.93			
Bedroom 3	bom 3 3.63 x 2.68			
Bedroom 4	3.58 x 3.20	11' 9" x 10' 6"		
ovn oven	ds	dishwasher space		
h hob	ldr	larder		
ws washing machine space	cup'd	cupboard		
ffzr fridge freezer	< >	measuring points		

#### The Orchard | W4025 Twigworth Green |

The floorplan has been produced for illustrative purposes only. Room sizes shown are between arrow points as indicated on plan. The dimensions have tolerances of + or -50mm and should not be used other than for general guidance. If specific dimensions are required, enquiries should be made to the sales consultant. The floor plans shown are not to scale. Measurements are based on the original drawings. Slight variations may occur during construction.

The illustrations shown are computer generated impressions of how the property may look and are indicative only. External details or finishes may vary on individual plots and homes may be built in either detached or attached styles depending on the development layout. Exact specifications, window styles and whether a property is left or right handed may differ from plot to plot. Please speak to our sales consultant for specific plot details.

Bovis Homes

Produced by the Vistry Group Design Studio. When you have finished with this leaflet please recycle it. WTWIG DS08471 / 02.24

First floor







### 3 bedroom Sage Home Homes 410 & 411





### 3 bedroom Sage Home

### Homes 410 & 411

Ground floor		metres	feet / inches
Kitchen	2.85	5 x 2.46	9′ 4″ x 8′ 1″
Sitting / dining roon	n 5.4	9 x 5.19	18′ 0″ x 17′ 0″
First floor			
Bedroom 1	3.68	3 x 3.57	12′ 1″ x 11′ 8″
Bedroom 2	2.97	7 x 2.44	9′ 8″ x 8′ 0″
Bedroom 3	3.5	4 x 2.13	11′ 7″ x 6′ 11″
ovn	oven	ffzs	fridge freezer space
h	hob	cup'd	cupboard
ds dishwasher	space	< >	measuring points
ws washing machine	space		

The floorplan has been produced for illustrative purposes only. Room sizes shown are between arrow points as indicated on plan. The dimensions have tolerances of + or -50mm and should not be used other than for general guidance. If specific dimensions are required, enquiries should be made to the sales consultant. The floor plans shown are not to scale. Measurements are based on the original drawings. Slight variations may occur during construction.

The illustrations shown are computer generated impressions of how the property may look and are indicative only. External details or finishes may vary on individual plots and homes may be built in either detached or attached styles depending on the development layout. Exact specifications, window styles and whether a property is left or right handed may differ from plot to plot. Please speak to our sales consultant for specific plot details.

Produced by the Vistry Group Design Studio. When you have finished with this leaflet please recycle it. 135-L4830 DS03523 / 02.24



built by Bovis Homes 🕷

#### First floor

