

Beaumont Park Nuneaton

bovishomes.co.uk





Our name has been synonymous with building since 1885, when Charles William Bovis bought a construction company in the London Borough of Marylebone and changed its name to CW Bovis & Co.

From those foundations has grown a Bovis heritage to be proud of, including quality homes and communities across Britain.

Welcome to Beaumont Park

Our stylish development of brand-new homes is located in the historic market town of Nuneaton, the largest town in the beautiful county of Warwickshire.

Beaumont Park offers a contemporary collection of 2, 3, 4 and 5 bedroom homes.













A taste of local life

Beaumont Park is a prestigious development of brand new two to five bedroom family homes, positioned on the outskirts of Nuneaton, just off The Long Shoot.

Location

Beaumont Park is located on the desirable north side of Nuneaton, located just 3 miles from the centre of the historic town. It is less than 10 miles from Coventry and the M69 is just 5 miles away. Being 3 miles from Nuneaton train station, getting around for work or pleasure is a breeze. Regular trains run directly to London Euston taking around 1 hour and 15 minutes. Trains also run to Birmingham New Street taking around 30 minutes. For international destinations, Birmingham Airport is just 20 miles away.

Entertainment and Leisure

There are plenty of options for things to do with the family in Nuneaton, with ODEON Luxe Cinema, Adventure Soft Play World and Nuneaton Bowl, all in the town and Hartshills Hayes Country Park just 3 miles from the town centre. There is also a Nuffield Health with a gym and swimming pool as well as a multitude of local sports facilities at The Pingles Stadium.

Nuneaton town centre offers a great mix of shops for everyone, from unique independents and designer boutiques to national retailers at Ropewalk Shopping Centre. There is also a market held in the town centre twice a week, presenting a wide selection of local Warwickshire produce. Nuneaton is also host to a wide variety of pubs, bars and restaurants all within easy access.

Education

There are several primary schools in Nuneaton with the nearest school to the development being Milby Primary School, which offers reception to year six. While for secondary and sixth form education, Higham Lane School is located 2 miles away. There are also several other primary and secondary schools, sixth forms and colleges located close to the development and in the surrounding area.

The Beaumont Park collection

Beaumont Park boasts a stunning range of two to five bedroom homes each with unique views and aspects. Discover your dream home in Nuneaton today.



The Redwood
5 bedroom home



The Maple
4 bedroom home



The Aspen
4 bedroom home



The Chestnut
4 bedroom home



The Juniper
4 bedroom home



The Rosewood
4 bedroom home



The Beech
3 bedroom home



The Spruce
3 bedroom home



The Rowan
3 bedroom home



The Acer 2 bedroom home

Pre-sold homes

1 bedroom homes

2 bedroom homes

3 bedroom homes

4 bedroom homes

v visitor space bcp bin collection point



The Redwood

5 bedroom home

Floor area 1504 sqft 139 sqm

Ground floor	metres	feet / inches
Kitchen	3.43 x 3.24	11' 3" x 10' 7"
Dining / family area	5.35 x 3.24	17' 6" x 10' 7"
Sitting room	4.28 x 3.39	14' 0" x 11' 1"

First floor

Bedroom 1	4.10 x 3.39	13' 5" x 11' 1"
Bedroom 2	3.02 x 2.91	9' 9" x 9' 11"
Bedroom 3	3.35 x 2.91	10' 11" x 9' 6"
Bedroom 4	3.03 x 2.94	9' 11" x 9' 6"
Bedroom 5	2.94 x 2.19	9' 6" x 7' 2"

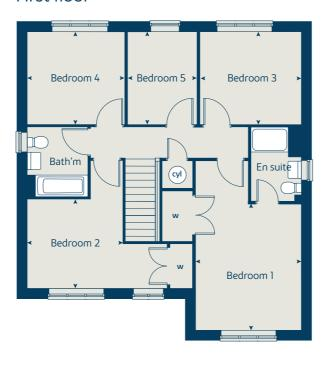
The Redwood | X5415 01 vt CNUNE |
This floorplan has been produced for illustrative purposes only. Room sizes shown are between arrow points as indicated on plan. The dimensions have tolerances of + or -50mm and should not be used other than for general guidance. If specific dimensions are required, enquiries should be made to the sales consultant.

larder	ldr	oven	ovn
hot water cylinder	cyl	hob	h
wardrobe	w	dishwasher	dw
measuring points	< ≻	washing machine space	WS
		fridge freezer	ffzr

Ground floor



First floor





The Maple

4 bedroom home

Floor area 1792 sqft 166 sqm

Ground floor	metres	feet / inches
Kitchen	3.74 x 3.50	12' 3" x 11' 5"
Family / dining area	7.29 x 3.80	23' 11" x 12' 6"
Sitting room	4.50 x 3.50	14' 9" x 11' 5"
Study	2.50 x 2.29	8' 2" x 7' 6"

First floor

Bedroom 1	6.58 x 3.50	21' 6" x 11' 5"
Bedroom 2	3.69 x 3.50	12' 1" x 11' 5"
Bedroom 3	4.17 x 2.90	13' 8" x 9' 6"
Bedroom 4	2.95 x 2.90	9' 8" x 9' 6"

The Maple | X416 01 CNUNE |

This floorplan has been produced for illustrative purposes only. Room sizes shown are between arrow points as indicated on plan. The dimensions have tolerances of + or -50mm and should not be used other than for general guidance. If specific dimensions are required, enquiries should be made to the sales consultant.

hot water cylinder	cyl	oven	ovn
wardrobe	w	hob	h
cupboard	cup'd	dishwasher space	ds
measuring points	< ≻	washing machine space	WS
		fridge freezer	ffzr



right handed may differ from plot to plot. The floorplans shown are not to scale. Measurements are based on the original drawings. Slight variations may occur during construction.







The Aspen

4 bedroom home

Floor area 1370 sqft 127 sqm

Ground floor	metres	feet / inches
Kitchen / dining area	7.77 x 3.37	25' 6" x 11' 0"
Sitting room	5.04 x 3.39	16' 6" x 11' 1"
Study	2.02 x 2.01	6' 7" x 6' 7"

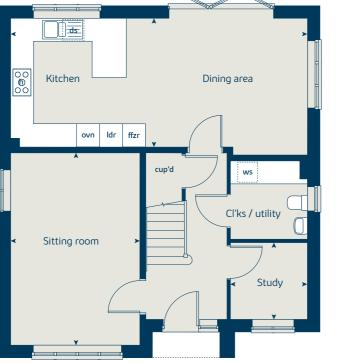
First floor

Bedroom 1	4.51 x 4.09	14' 10" x 13' 5'
Bedroom 2	3.63 x 3.10	11' 11" x 10' 2'
Bedroom 3	4.07 x 2.42	13′ 4″ x 7′ 11″
Bedroom 4	3.61 x 2.45	11' 10" x 8' 0"

The Aspen | X414 (IF) 01 CNUNE |
This floorplan has been produced for illustrative purposes only.
Room sizes shown are between arrow points as indicated on plan. The dimensions have tolerances of + or -50mm and should not be used other than for general guidance. If specific dimensions are required, enquiries should be made to the sales consultant.

larde	ldr	oven	ovn
wardrobe	w	hob	h
cupboard	cup'd	dishwasher space	ds
measuring points	< ≻	washing machine space	WS
		fridge freezer	ffzr

Ground floor





The Chestnut

4 bedroom home

Floor area 1368 sqft 127 sqm

Ground floor	metres	feet / inches
Kitchen	3.91 x 3.04	12' 9" x 9' 8"
Dining / family area	4.59 x 2.96	15' 0" x 9' 9"
Sitting room	4.97 x 3.40	16' 4" x 11' 1"
Study	3.40 x 1.81	11' 1" x 5' 11"

First floor

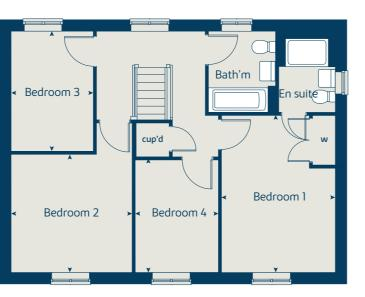
Bedroom 1	4.47 x 3.24	14' 8" x 10' 8"
Bedroom 2	3.43 x 3.36	11' 3" x 11' 0"
Bedroom 3	3.42 x 2.31	11' 3" x 7' 7"
Bedroom 4	3.20 x 2.34	10' 6" x 7' 8"

The Chestnut | X413 01 CNUNE |

This floorplan has been produced for illustrative purposes only. Room sizes shown are between arrow points as indicated on plan. The dimensions have tolerances of + or -50mm and should not be used other than for general guidance. If specific dimensions are required, enquiries should be made to the sales consultant.

fridge freezer	ffzr	oven	ovn
wardrobe	w	hob	h
cupboard	cup'd	dishwasher space	ds
measuring points	< ≻	washing machine space	ws
		larder	ldr

First floor



Ground floor



* Window applies to selected plots only. Please see sales consultant for further details.



The Juniper 4 bedroom home

Floor area 1217 sqft 113 sqm

Ground floor	metres	feet / inches
Kitchen / dining / family area	7.21 x 3.52	23' 7" x 11' 7"
Sitting room	4.55 x 3.04	14' 7" x 10' 0"
Study	2.34 x 1.85	7' 8" x 6' 0"

First floor

Bedroom I	4.66 x 3.05	15′ 3″ x 10′ 0″
Bedroom 2	2.97 x 2.84	9' 8" x 9' 3"
Bedroom 3	3.51 x 2.38	11' 6" x 7' 9"
Bedroom 4	2.93 x 2.38	9' 7" x 7' 9"

The Juniper | X412 01 CNUNE |

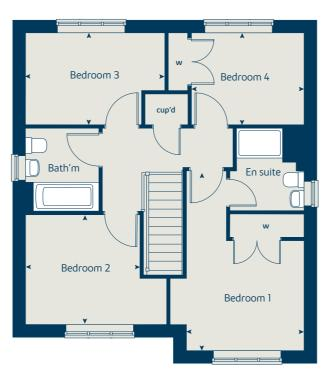
This floorplan has been produced for illustrative purposes only. Room sizes shown are between arrow points as indicated on plan. The dimensions have tolerances of + or -50mm and should not be used other than for general guidance. If specific dimensions are required, enquiries should be made to the sales consultant.

ovn	oven	ffzr	fridge freezer
h	hob	w	wardrobe
ds	dishwasher space	cup'd	cupboard
WS	washing machine space	< ≻	measuring points
ldr	larder		

Ground floor



First floor





^{*} Windows apply to selected plots only. Please see sales consultant for further details.

The Rosewood

4 bedroom home

Floor area

1160 sqft 107 sqm

Ground floor	metres	feet / inches
Kitchen / dining area	5.52 x 3.50	18' 1" x 11' 6"
Sitting room	4.41 x 3.40	14' 5" x 11' 2"

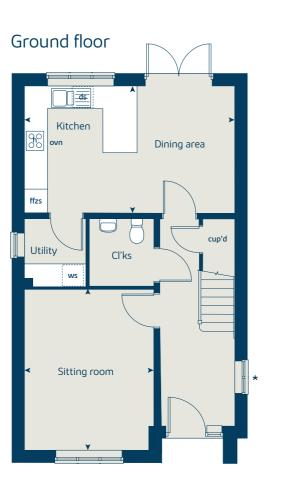
First floor

Bedroom 1	3.60 x 3.28	11' 9" x 10' 9"
Bedroom 2	3.28 x 2.68	10' 9" x 8' 9"
Bedroom 3	3.52 x 2.16	11' 7" × 7' 1"
Bedroom 4	2.56 x 2.16	8' 5" x 7' 1"

The Rosewood | X4308 (IF) 01 VT CNUNE |

This floorplan has been produced for illustrative purposes only. Room sizes shown are between arrow points as indicated on plan. The dimensions have tolerances of + or -50mm and should not be used other than for general guidance. If specific dimensions are required, enquiries should be made to the sales consultant.

fridge freezer space	ffzs	oven	ovn
cupboar	cup'd	hob	h
measuring poin	< ≻	dishwasher space	ds
		washing machine space	ws



Bedroom 1 Bedroom 3 Cup'd Cup'd Cup'd Bedroom 4 Bedroom 4

* Windows apply to selected plots only. Please see sales consultant for further details.



The Beech

3 bedroom home

Floor area

1124 sqft 104 sqm

Ground floor	metres	feet / inches
Kitchen / dining room	4.74 x 2.91	15' 6" x 9' 6"
Sitting room	3.99 x 3.72	13' 1" x 12' 2"

First floor

Bedroom 2	4.74 x 2.62	15' 6" x 8' 7"	
Bedroom 3	3.39 x 2.49	11' 1" x 8' 2"	

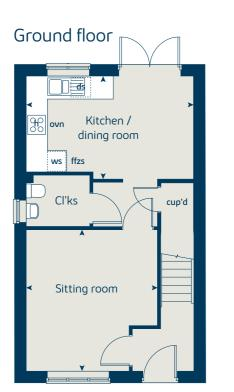
Second floor

Bedroom 1 3.62 x 3.44 11' 10" x 11' 3"

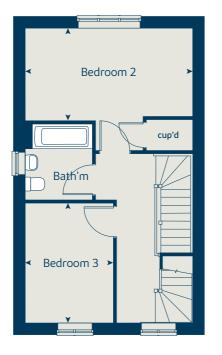
The Beech | X309 v1 CNUNE |

This floorplan has been produced for illustrative purposes only. Room sizes shown are between arrow points as indicated on plan. The dimensions have tolerances of + or -50mm and should not be used other than for general guidance. If specific dimensions are required, enquiries should be made to the sales consultant.

fridge freezer spa	ffzs	oven	ovn
cupboa	cup'd	hob	h
measuring poin	< ≻	dishwasher space	ds
		washing machine space	ws



First floor



Second floor





The Spruce

3 bedroom home

Floor area

1079 sqft 100 sqm

Ground floor	metres	feet / inches
Kitchen / dining area	5.51 x 3.12	18' 1" x 10' 2"
Sitting room	5.52 x 3.32	18' 1" x 10' 10"

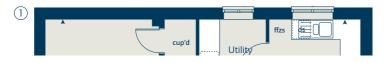
First floor

Bedroom 1	3.35 x 3.33	10' 11" x 10' 11"
Bedroom 2	3.61 x 3.18	11' 10" x 10' 5"
Bedroom 3	3 61 x 2 25	11' 10" x 7' 4"

The Spruce | X307 (IF) 01 CNUNE |
This floorplan has been produced for illustrative purposes only. Room sizes shown are between arrow points as indicated on plan. The dimensions have tolerances of + or -50mm and should not be used other than for general guidance. If specific dimensions are required, enquiries should be made to the sales consultant.

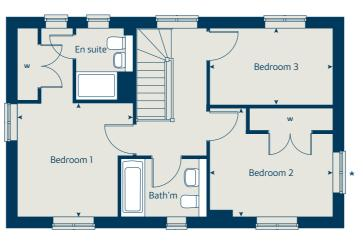
6.1. 6			
fridge freezer spac	ffzs	oven	ovn
cupboard	cup'd	hob	h
wardrobe	w	dishwasher space	ds
measuring point	< ≻	washing machine space	WS

Ground floor





First floor





- * Window applies to selected plots only. Please see sales consultant for further details.
- ① Alternative window layout applies to selected plots only. Please see sales consultant for further details.
- ② Alternative ground floor applies to selected plots only. Please see sales consultant for further details.



The Rowan

3 bedroom home

Floor area

931 sqft 86 sqm

Ground floor	metres	feet / inches
Kitchen	2.85 x 2.46	9' 4" x 8' 1"
Sitting / dining room	5.49 x 5.19	18' 0" x 17' 0"

First floor

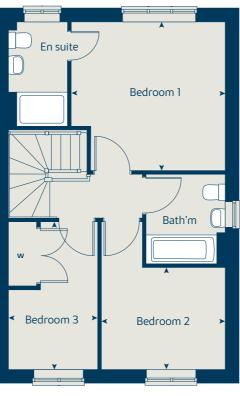
Bedroom 1	3.68 x 3.57	12' 1" x 11' 8'
Bedroom 2	2.98 x 2.43	9' 8" x 8' 0'
Bedroom 3	3.52 x 2.13	11' 7" x 6' 11'

The Rowan | X306 01 CNUNE |
This floorplan has been produced for illustrative purposes only. Room sizes shown are between arrow points as indicated on plan. The dimensions have tolerances of + or -50mm and should not be used other than for general guidance. If specific dimensions are required, enquiries should be made to the sales consultant.

fridge freezer spac	ffzs	oven	ovn
cupboar	cup'd	hob	h
wardrob	w	dishwasher space	ds
measuring point	< ≻	washing machine space	WS



First floor







The Acer

2 bedroom home

Floor area

768 sqft 71 sqm

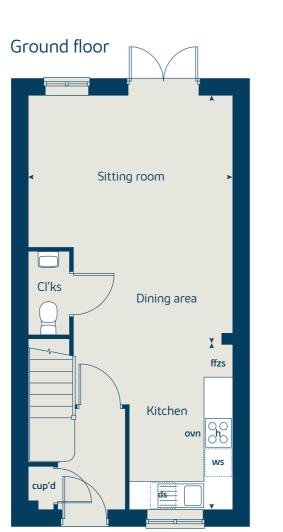
metres	feet / inches
3.33 x 3.24	10' 9" x 10' 0"
5.18 x 4.19	16' 9" x 13' 7"
	3.33 x 3.24

First floor

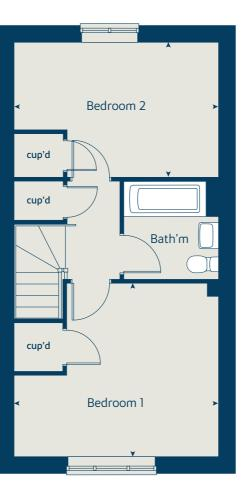
Bedroom 1	4.19 x 3.57	13' 9" x 11' 9"
Bedroom 2	4.19 x 2.76	13' 9" x 9' 0"

The Acer | WM222 CNUNE |
This floorplan has been produced for illustrative purposes only. Room sizes shown are between arrow points as indicated on plan. The dimensions have tolerances of + or -50mm and should not be used other than for general guidance. If specific dimensions are required, enquiries should be made to the sales consultant.

fridge freezer spac	ffzs	oven	ovn
cupboar	cup'd	hob	h
measuring point	< ≻	dishwasher space	ds
		washing machine space	WS



First floor







Enhance and personalise your new home with upgrades and extras from our **Select** range

On top of the unique specification at Beaumont Park, you can also use the Bovis Homes Select brochure to add even more finishing touches to your property and personalise your new home even more.

Customise your kitchen with stylish worktops and the latest modern appliances and personalise your bathrooms with stunning ceramics. Using the Select range there re various options allowing you to create your perfect property which is truly unique to you.

You can personalise every space in your home from kitchen cupboards and electrics to built in wardrobes and if you have a preference for flooring, you can select from our diverse range that includes luxurious carpets, ceramics and vinyl.

The availability of items is subject to the stage of build and can vary by development and housetype. Our sales consultants will be pleased to provide guidance.

Pick up a **Select** brochure from your sales consultant today to find an extensive list of items available. Such as:

- Quartz kitchen worktops
- · Premium appliance packages
- Flooring
- · Built-in Symphony wardrobes
- \cdot Upgraded tiling in main bathroom and en suite

A home designed with you in mind

We are constantly reviewing our houses and ensuring they are everything that our customers want in a home. That's why we are proud to have developed and launched our new range of homes.

These homes have been created to embrace modern design and styling, whilst retaining the classic architectural traditions on which Bovis Homes has built its heritage and brand since 1885.

An integral part of the design process for our new range of homes was to ensure they have a real wow factor and eye-catching kerb appeal. From designing external elevations to create attractive street scenes through to maximising the flow and size of the rooms, the homes include a variety of features to capture the attention.

The size, positioning and number of windows in our new collection have created bright and airy homes, this mixed in with the higher ceilings gives your property a spacious feel.

The flow and layout of the new homes has been a key consideration to accommodate today's lifestyles, with a focus on future living. With the kitchen at the heart of the home, impressive family spaces have been included to create spacious, sociable living areas, while attention to master bedrooms and en suites has given the homes added desirability.

Beaumont Park

The Long Shoot, Nuneaton CVII 6BG 02477 283951







Every care has been taken in the preparation of this brochure. [Brand] operates a programme of continuous product development. Features, internal and external, may vary from time to time and may differ from those shown in this brochure. The development layout, landscaping and tenure of all dwellings may be subject to change throughout the course of the development.

Computer generated images, maps, photography, and imagery are intended for illustrative purposes. Features, designs, materials, and visual depictions must be treated as general guidance only. Please speak to a sales consultant for details of specific homes.

The streetscene shown on the front has been produced for illustrative purposes only. Please check the details of the homes you are interested in with the sales consultant.

Vistry West Midlands region

Bromwich Court, Highway Point, Gorsey Lane, Coleshill, Warwickshire B46 1JU. Telephone: 01675 437 000

Produced by the Vistry Group Design Studio. CNUNE DS09480 / 03.24



