

# Around the local neighbourhood

- Jessie Younghusband Primary School
- Bishop Luffa Secondary School
- Westgate Leisure Centre
- 4 South Downs

- 5 Pallant House Gallery
- 6 Bishop's Palace Garden
- 7 Chichester Cathedral
- 8 The Novium

- 9
  - Priory Park
  - Chichester
    Festival Theatre
- University of Chichester
- St Richard's
  Hospital

# Minerva Heights Chichester

A fine collection of 3 & 4 bedroom homes.

Situated off Old Broyle Road, Chichester, yet within easy reach of the countryside and coast, Minerva Heights is a fantastic collection of new homes, delivering a whole new way of community living. It offers its own primary school, country park, sports pitches and retail/employment/health centre, yet is situated less than 2 miles from the shops, bars and restaurants at the heart of Chichester. This magnificent cathedral city offers abundant heritage, culture, entertainment and leisure facilities, plus a range of schools, a university, theatre, museums, waterways, parks and gardens.

Within easy reach, Chichester Harbour provides splendid opportunities for sailing, while the South Downs National Park offers a beautiful landscape for walking, cycling and horse riding. The seaside resort of Bognor is around 8 miles away, while a host of local attractions include Fishbourne Roman Palace and Goodwood House. Minerva Heights enjoys good access to the A27, A3 and M27, while the nearest train station is Chichester (1.8 miles) for direct routes to London Victoria (95 mins) and Southampton Central (52 mins).

Distances shown are by road (Source: Google). Fastest journey times are shown (Source: National Rail Enquiries).







# Development layout

#### 4 bedroom home

- The Charlton Home **243**
- The Bosham Homes 237, 239, 261, 262 & 267

### 3 bedroom home

- The Midhurst Homes 236, 238, 242, 246, 247, 250, 255, 260 & 268
- The Eveleigh Homes 240, 241, 244, 245, 248, 249, 256, 257, 258, 259, 263, 264, 265 & 266
- The Chester Homes 278, 279, 280, 281, 282, 283, 284, 285, 286 & 287

#### Affordable Housing \*

- 1 bedroom homes
- 2 bedroom homes
- 3 bedroom homes
- Development by others

Visitor Parking Space CS Garage Entrance

BS

Cycle Store

Not to scale. Trees and landscaping are indicative only and may alter during construction. The trees, shrubs and gardens shown are illustrative only. Finishes and materials may vary from those shown here. Please ask your Sales Consultant for specific details.

Bin Store



# Specification

Updated January 2023

We give you so much more

Minerva Heights
Chichester PO19 3PH | 01243 717 221



# Specification

# We give you so much more

Each home will be independently surveyed during construction by NHBC, who will issue their 10 year warranty certificate on completion of the home.

3 bedroom homes

4 bedroom home

#### Kitchens

|   | Symphony fitted kitchen with premium worktops, upstand and stainless steel splashback behind hoblish and stainless steel splashback splas |
|---|--|
| • | Single stainless steel under work top electric oven  |
|   | Stainless steel gas hob  |
|   | Integrated hood (and 4 bed semi's only)  |
| • | Chimney hood   |
|   | Space for fridge freezer   |
|   | Space for dishwasher with plumbing and electric supply   |
|   | Space for washing machine with plumbing and electric supply  |
|   | Single bowl stainless steel sink with chrome mixer tap   |

#### Bathrooms, cloakrooms & ensuites

| Contemporary white sanitary ware with chrome fittings | - | - |
|---|---|---|
| Half height tiling to walls above bath                | - | - |
| Full height tiling to shower enclosure                | - | - |
| Splashback tiling above basin only                    | - | - |

### Electrical & lighting

| • | • | White  pendant  lights  throughout  (except  cloak room, kitchen, bathroom  and  ensuite) |
|---|---|---|
|   | • | Telephone BT point in Living Room adjacent to main TV position                            |
| • |   | Telephone BT points in Living Room adjacent to main TV position, and Family Room          |
| • | • | White switches, plates and sockets  |
| • | • | Kitchen, Cloakroom, Bathroom and Ensuite to have white batten holder                      |
| • | • | Media plate to living room  |

#### General

| Walls in White supermatt emulsion                         | - | - |
|---|---|---|
| Ceilings in white Supermatt emulsion                      | - | - |
| Internal woodwork in gloss white                          | - | • |
| White internal doors with satin chrome fittings           | - | - |
| White gloss staircase with white newel caps and handrails | - | - |
| Gas fired combi or system boiler                          | - | • |
| External door with multipoint locking system and doorbell | - | - |
| Low energy external light to front door                   | - | - |

Linden Homes subscribes to the consumer Code of Conduct.

 $Please\ refer\ to\ www.consumercode for home builders.com\ or\ ask\ your\ Sales\ Consultant\ for\ further\ information.$ 





Minerva Heights
Chichester PO19 3PH | 01243 717 221
lindenhomes.co.uk



# The Midhurst

3 bedroom home

#### First Floor



# Ground Floor



#### **Ground Floor**

Living Room

5.59m x 3.11m 18'4" x 10'3"

Kitchen

2.94m x 2.71m 9'8" x 8'11"

Dining Area

2.71m x 2.64m 8'11" x 8'8"

#### First Floor

Bedroom 1

3.15m x 3.07m 10'4" x 10'1"

Bedroom 2

3.36m x 3.19m 11'1" x 10'6"

Bedroom 3

2.76m x 2.44m 9'1" x 8'0"

LH Lofthatch ◀ ► Measuring points F/F Space for fridge freezer

Please note, floorplans and dimensions are taken from architectural drawings and are for guidance only. Dimensions stated are within a tolerance of plus or minus 50 mm. Overall dimensions are usually stated and there may be projections into these. With our continual improvement policy we constantly review our designs and specification to ensure we deliver the best product to our customers. Computer generated images not to scale. Finishes and materials may vary and landscaping is illustrative only. Kitchen layouts are indicative only and may change. To confirm specific details on our homes please ask your Sales Consultant. September 2022.





The Eveleigh 3 bedroom home

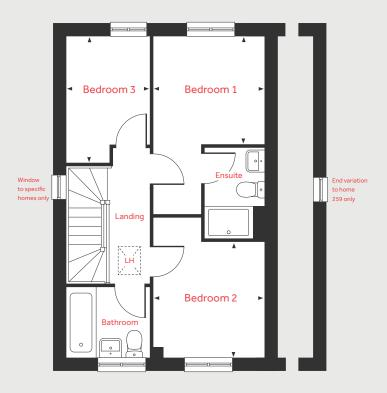
Minerva Heights
Chichester PO19 3PH | 01243 717 221



# The Eveleigh

3 bedroom home

### First Floor



## Ground Floor



#### **Ground Floor**

Living Room

4.98m x 3.19m 16'4" x 10'6"

Kitchen/Dining Area

4.78m x 2.80m 15'9" x 9'2"

#### First Floor

Bedroom 1

2.78m x 2.71m 9'2" x 8'11"

Bedroom 2

2.90m x 2.78m 9'6" x 9'1"

Bedroom 3

3.20m x 2.12m 10'6" x 7'0"

LH Loft hatch F/F Space for fridge freezer

Cpd Cupboard ✓ ► Measuring points

Please note, floorplans and dimensions are taken from architectural drawings and are for guidance only. Dimensions stated are within a tolerance of plus or minus 50 mm. Overall dimensions are usually stated and there may be projections into these. With our continual improvement policy we constantly review our designs and specification to ensure we deliver the best product to our customers. Computer generated images not to scale. Finishes and materials may vary and landscaping is illustrative only. Kitchen layouts are indicative only and may change. To confirm specific details on our homes please ask your Sales Consultant. September 2022.



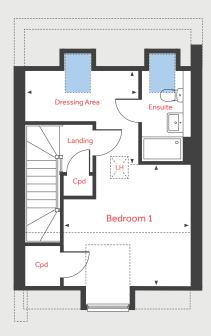


The Chester 3 bedroom home

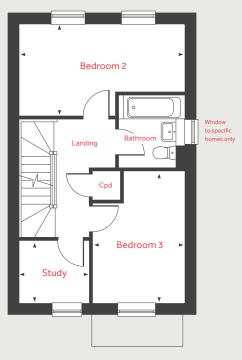
Minerva Heights
Chichester PO19 3PH | 01243 717 221



### Second Floor



#### First Floor



### **Ground Floor**



# The Chester

3 bedroom home

#### **Ground Floor**

Living Room

4.80m x 3.63m 15'9" x 11'11"

Kitchen

2.61m x 2.45m 8'7" x 8'0"

Dining Area

2.75m x 2.61m 9'0" x 8'7"

#### First Floor

Bedroom 2

4.80m x 2.63m 15'9" x 8'7"

Bedroom 3

3.80m x 2.63m 12'6" x 8'7"

Study

2.10m x 1.80m 6'11" x 5'11"

#### Second Floor

Bedroom 1

4.02m x 3.71m 13'2" x 12'2"

Dressing Area

3.30m x 2.69m 10'10" x 8'10"

 LH
 Loft hatch
 Welux window

 Cpd
 Cupboard
 ✓ ►
 Measuring points

 F/F
 Integrated fridge freezer
 -- Reduced ceiling height

 W
 Space for wardrobe

Please note, floorplans and dimensions are taken from architectural drawings and are for guidance only. Dimensions stated are within a tolerance of plus or minus Somm. Overall dimensions are usually stated and there may be projections into these. With our continual improvement policy we constantly review our designs and specification to ensure we deliver the best product to our customers. Computer generated images not to scale. Finishes and materials may vary and landscaping is illustrative only. Kitchen layouts are indicative only and may change. To confirm specific details on our homes please ask your Sales Consultant. September 2022.





The Charlton 4 bedroom home

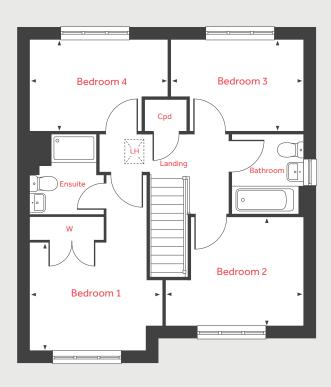
Minerva Heights
Chichester PO19 3PH | 01243 717 221
lindenhomes.co.uk



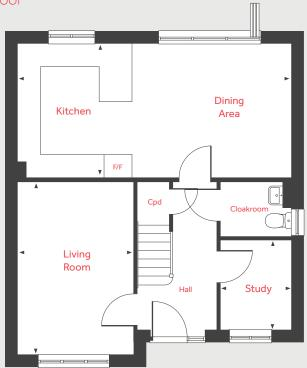
# The Charlton

4 bedroom home

## First Floor



## Ground Floor



#### **Ground Floor**

Living Room

4.55m x 3.05m 14'11" x 10'0"

Kitchen/Dining Area

7.21m x 3.52m 23'8" x 11'7"

Study

2.35m x 1.86m 7'9" x 6'1"

#### First Floor

Bedroom 1

3.48m x 2.86m 11'5" x 9'5"

Bedroom 2

3.65m x 2.85m 12'0" x 9'5"

Bedroom 3

3.52m x 2.39m 11'7" x 7'10"

Bedroom 4

3.62m x 2.39m 11'11" x 7'10"

LH Loft hatch F/F Integrated fridge freezer
Cpd Cupboard ✓ ► Measuring points

Please note, floorplans and dimensions are taken from architectural drawings and are for guidance only. Dimensions stated are within a tolerance of plus or minus 50mm. Overall dimensions are usually stated and there may be projections into these. With our continual improvement policy we constantly review our designs and specification to ensure we deliver the best product to our customers. Computer generated images not to scale. Finishes and materials may vary and landscaping is illustrative only. Kitchen layouts are indicative only and may change. To confirm specific details on our homes please ask your Sales Consultant. September 2022.



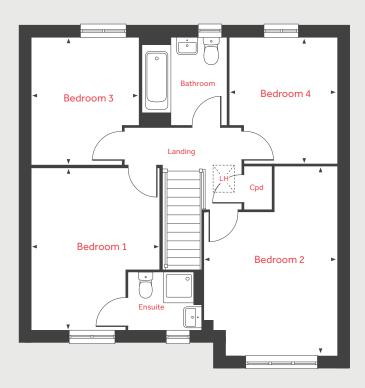


The Bosham 4 bedroom home

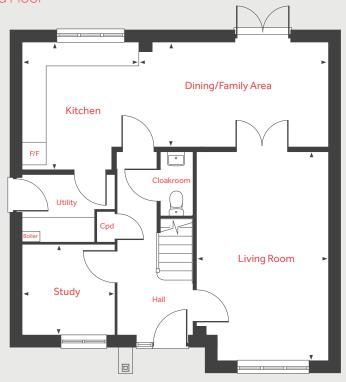
Minerva Heights
Chichester PO19 3PH | 01243 717 221
lindenhomes.co.uk



## First Floor



## **Ground Floor**



# The Bosham

4 bedroom home

#### **Ground Floor**

| Living Room   |               |
|---------------|---------------|
| 5.50m x 3.50m | 18'1" × 11'6" |

Kitchen

3.34m x 3.04m 11'0" x 10'0"

Dining/Family Area

5.02m x 2.75m 16'6" x 9'0"

Study

2.41m x 2.37m 7'11" x 7'9"

#### First Floor

#### Bedroom 1

Bedroom 2

4.98m x 3.50m 16'4" x 11'6"

Bedroom 3

3.35m x 2.88m 11'0" x 9'5"

Bedroom 4

3.34m x 2.82m 11'0" x 9'3"

LH Lofthatch F/F Integrated fridge freezer
Cpd Cupboard ✓ ► Measuring points

Please note, floorplans and dimensions are taken from architectural drawings and are for guidance only. Dimensions stated are within a tolerance of plus or minus 50mm. Overall dimensions are usually stated and there may be projections into these. With our continual improvement policy we constantly review our designs and specification to ensure we deliver the best product to our customers. Computer generated images not to scale. Finishes and materials may vary and landscaping is illustrative only. Kitchen layouts are indicative only and may change. To confirm specific details on our homes please ask your Sales Consultant. September 2022.

