Norman Cross







Norman Cross

A taste of local life

bovishomes.co.uk







Welcome to Haddon Peake



This new development of 2, 3, 4 and 5 bedroom homes is situated within easy reach of Peterborough City Centre.

Haddon Peake at Great Haddon Wood is a new housing development that offers the best of both worlds. You can enjoy life amongst the villages, with the option to venture into more bustling urban areas.

The surrounding area will have you spoilt for choice with its green spaces. The picturesque Crown Lakes Country Park and Ferry Meadows Country Park can be reached in approximately 12 minutes by car. Sacrewell Farm is another great day out and takes a similar amount of time to get to by car.

Our range of homes at Haddon Peake are designed to embrace contemporary living with popular features such as open-plan living, stylish fitted kitchens and master bedrooms with en suite. These new homes are the perfect choice for first-time buyers and growing families alike. Surrounded by villages steeped in history, with old buildings that give each area a unique charm.

When it comes to amenities, you'll be situated within easy reach of schools, shopping centres and employment opportunities, and a road network that'll get you to London and more local destinations. Transport links are excellent, with a fast access to the A1, and Peterborough Station just a 15-minute drive away providing access to major hubs such as London King's Cross, Stanstead Airport and Birmingham New Street. Cambridge is also easily accessible in just under an hour.


So, if you're looking for a quality new home near Peterborough, then your search ends here!

The perfect position

Education for everyone

When deciding on a new home for you and the family, we understand how important it is to be able to choose a good school. The good news is that Peterborough is noted for its array of excellent schools.

With renowned state schools including the 'Good' Stanground Academy, 'Good' rated Braybrook Primary School, and St John's Primary School nearby, you'll be spoiled for choice living in one of our new homes near Peterborough.



1.6 miles | 5 mins drive







Co-op 2.0 miles | 6 mins drive



Queensgate shopping Centre 10.3 miles | 16 mins drive

16



Haddon Peake

Boongate retail park

8.6 miles | 10 mins drive







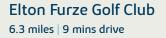
















Ferry Meadows
5.4 miles | 8 mins drive











Personalise your new home with upgrades and extras from our **Select** range, where the choice is yours

Customise your kitchen with stylish worktops and the latest modern appliances and personalise your bathrooms with stunning ceramics.

Using the **Select** range there are various options allowing you to create your perfect property which is truly unique to you.

You can personalise every space in your home from kitchen cupboards and electrics to built in wardrobes and if you have a preference for flooring, you can select from our diverse range that includes luxurious carpets, ceramics and vinyl.

Pick up a **Select** brochure from your sales consultant today to find an extensive list of items available, including:

- · Silestone worktops
- A selection of kitchen packages including integrated appliances
- · Flooring
- · Built-in wardrobes
- · Upgraded tiling and many more!

The choice is yours - with Select.



Purchase assistance schemes

Wherever you are in the home-buying market - a first-time buyer, looking to step up the property ladder or a downsizer - we have a variety of great purchase assistance schemes!

Smooth Move

Are you an existing home owner? Our Smooth Move service is designed to help you sell your old property quickly so that you can make the move into a brand new Bovis Home. We'll deal with the estate agents on your behalf, and even pay the estate agents' fees when your house is sold!

Home Exchange

Are you an existing home owner? Our Home Exchange scheme is the simple way to make sure you don't lose out on your brand new Bovis Home - and saves you time and money along the way. We'll buy your property at market value, therefore there are no last minute 'drop-outs', you avoid estate agents fees, and there are no price renegotiations late in the day!

A home designed with you in mind


We are constantly reviewing our houses and ensuring they are everything that our customers want in a home. We are proud to have developed and launched a new range of homes.

These homes have been created to embrace modern design and styling, whilst retaining classic architectural traditions. An integral part of the design process for our new range of homes was to ensure they have a real wow factor and eye-catching kerb appeal. From designing external elevations to create attractive street scenes through to maximising the flow and size of the rooms, the homes include a variety of features to capture the attention.

The size, positioning and number of windows in our new housing collection have created bright and airy homes, this mixed in with the higher ceilings gives your property a spacious feel.

The flow and layout of the new homes has been a key consideration to accommodate today's lifestyles, with a focus on future living. With the kitchen at the heart of the home, impressive family spaces have been included within them to create sociable living areas, while attention on master bedrooms and en suites has given the homes added desirability.

Many of the properties include popular bi-fold doors helping to bring the outside in and enhance the gardens as an extended living area.





Firm foundations means peace of mind for you

When buying a new home, you want to be sure you can trust your builder. Choosing a Bovis Home gives you the peace of mind that comes from choosing a company that has been building some of the **best homes in the UK for more than a hundred years**.

We pride ourselves on being one of the country's leading housebuilders and have established an enviable reputation for the quality of our build and design, specification and customer service.


Each Bovis Home is carefully planned both to meet your needs and to integrate into the existing location.

We will often use local materials and reflect regional features. Trees are retained wherever possible and new landscaping added, along with footpaths and cycleways in many cases to help create a wonderful place to live.

Norman Cross, Peterborough, PE7 3TB Tel 01733 910 483

Directions

- From the A1 junction 16
- Take the exit to Norman Cross
- Exit onto the a15 London Road towards Yaxley and Haddon
- Follow the road
- Turn left off the A15 on to Central Boulevard





Cover photograph of local countryside. Not view from the development. The streetscene has been produced for illustrative purposes only, please check the details of the homes you are interested in with the sales consultant.

Bovis Homes Limited, East Anglia region

 $A shurst, Southgate\ Park,\ Bakewell\ Road,\ Peterborough\ PE2\ 6YS.\ Telephone:\ 01733\ 396600$

Produced by the Vistry Group Design Studio.

When you have finished with this leaflet please recycle it.





Norman Cross

Specification

bovishomes.co.uk



Norman Cross

Use this guide to see what features are included in your new home. Your sales consultant will be happy to discuss the **Select** range of extras available.

PP)															
	2 bedroom	The Cherry	3 bedroom	The Beech	The Cypress	The Hazel	The Poplar	The Rowan	The Spruce	4 bedroom	The Aspen	The Maple	The Willow	5 bedroom	The Vein
itchen															
worktops)		-		•	•	•	-	-	-		-	•	-		
worktops)															•
			1												

.

•	Choice of standard fitted kitchen (doors & worktops)
	Choice of premium fitted kitchen (doors & worktops)
•	Stainless steel sink and drainer (single bowl) with chrome mixer tap
	Stainless steel sink and drainer (single and a half bowl) with chrome mixer tap
	Stainless steel sink and drainer (single bowl) with chrome mixer tap in utility
•	Indesit hob (60cm) with built-in single underoven, with stainless steel splashback and curved glass chimney hood.
	Hotpoint hob (60cm) with built-in single underoven, with stainless steel splashback and curved glass chimney hood.
	Hotpoint hob (75 cm) with built-in double high level oven, with glass splashback and curved glass chimney hood.
	Bosch (75cm) hob with built-in double oven at high level, with glass splashback and stainless steel pyramid chimney hood
•	Pre-wired for under-unit lighting option
	LED under-unit flexible strip lighting
•	Fridge/freezer space
	Integrated (Indesit) 50/50 fridge-freezer
•	Space for integrated dishwasher with plumbing and electrics
	Integrated (Indesit) dishwasher
	Space for washing machine with plumbing and electrics in utility
-	Space for washing machine with plumbing and electrics in kitchen
_	

	Space for washing machine with plantoning and electrics in literature
	Bathrooms and en suites(s)
•	Ideal Standard contemporary white Concept Air sanitaryware suite with Aqua blade WC technology
•	Ideal Standard close coupled WC to cloakroom
	Handheld hair wash attachment
	Ideal Standard low profile shower tray with glass enclosure to ensuite
	Walk in shower in ensuite to selected bedrooms
•	Choice of standard Porcelanosa wall tiling (splashback, half-height over bath, and full-height to shower cubicle)*
	Choice of standard Porcelanosa wall tiling (half-height to walls with fitted sanitary ware, half-height over bath, and full-height to shower cubicle)*
•	Chrome bezel LED bulkhead to bathroom and en suite(s)

Chrome towel warmer in bathroom and en suite(s)

•	•	•	•	•		•		•	•
•	•	•	•	•	•	•	•	•	•
•	•	-	•	-	•	•	-	•	•
•	•	•	•	•	•	•	•	•	•
							-		•
-	•	•	•	•	•	•	•	•	
									•
•	•	•	•	•	•	•	•	•	•
						•	•	•	•

. . .







	2 bedroom	The Cherry	3 bedroom	The Rowan	The Cypress	The Hazel	The Poplar	The Spruce	The Beech	4 bedroom	The Aspen	The Maple	The Willow	5 bedroom	The Yew
Doors and Windows															
Front door with multi-point security locking system and security chain		•		•	•	•	•	•	•			•	•		•
PVCu double glazing to windows		•		•	•	•	-	•	•		•	•	•		•
Double glazed PVCu French doors				•	•	•	-	•	•						•
Powder coated aluminium double glazed bi-fold doors											•	•	•		•
Internal doors to be Cottage style pre-primed with Brass Satin finish handles		•		•	•	•	-	•	•		•	•	•		•
Paving outside French/bi fold door		•		•	•	•	-	•	•		•	•	•		•
General															
White painted walls and smooth white ceilings		•		•	•	•	•	•	•				•		
Combined usb/double sockets in kitchen and bedroom 1			,						•		_	•			
Multi-media point in living room		•		•	•			•	•		_	•			
TV point to bedroom 1 and family room (where applicable)									•		-				
Master telephone socket (plus to study where shown)		•					-	•	•		_				
s central heating with wall mounted combi-boiler, programme selector and room thermostat(s)		•		•	•	•	•	•	•		•		•		
Gas central heating with wall mounted boiler and separate hot water cylinder, programme selector and room thermostat(s)												•			•
Thermostatic valves to all radiators (with the exception of rooms with separate thermostat control)		•		•	•	•	•	•	•		•	•	•		•
Fitted external tap		-		•	-	-	-	-	-		•	•	-		•
External light fitted to front porch and wiring for external light to rear door		-		•	•	-	-	-	-		•	•	-		•
Mains wired smoke detectors with battery back-up		-		•	-	-	-	-	-		•	•	-		•
ttery powered Carbon Monoxide detector (wall mounted) to be provided for each floor		-		•	•	•	•	•	•		•	-	•		•
Power and lighting to 'on plot' garage (where applicable)		-		•	-	-	-	-	-		•	•	-		•
Enclosed fenced rear garden, and garden gate (where applicable).		•		•	•	•	•	•	•			•	•		•
Landscaped front gardens		•		•	•	•	•	•	•			•	•		•
NHBC Buildmark cover		•		•	•	•	•	•	•		•	•	•		•
First two years' customer service support from Bovis Homes				-											

Fitted as standard - included in the property

^{*} Subject to stage of construction

So much choice...

Part of the excitement of buying a new home is the thrill of being the first person to live in the property and having a brand new contemporary kitchen and modern bathroom. Our premium brand partners ensure that all of our fixtures and fittings comply with the latest Government building regulations and only branded appliances are installed in your new home.

Once you know what specification comes included, you'll have a choice from our specially selected tiles for your kitchen and bathrooms, as well as kitchen worktops and cupboard doors. You can then use the Bovis Homes Select brochure to add the finishing touches to your home to make it extra special for you!

From personalising your bathrooms with stunning ceramics, or adding smooth sliding wardrobes to your master bedroom, there are a wide range of additional options and upgrades available.

The availability of items is subject to the stage of build, and can vary by development and house type. Our sales consultants will be happy to provide guidance.









The specification shown is correct at the time of production. Bovis Homes is continually reviewing and updating the specification on all house / apartment types and therefore reserves the right to change specification details. Photographs depict typical Bovis Homes interiors and may include optional upgrades. For full details regarding the current specification and finishes, please speak to our sales consultant.

Produced by the Vistry Group Design Studio.

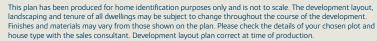
When you have finished with this leaflet please recycle it. HADDON GTHAD / 02.24



Development plan

2 bedroom homes The Cherry visitor parking 3 bedroom homes The Beech Proposed future The Cypress development The Hazel The Poplar Proposed The Rowan future development The Spruce 85 86 73 63 4 bedroom homes The Aspen The Maple The Willow

Masterplan



Pre-sold homes

1 and 2 bedroom apartments



5 bedroom homes

The Yew



The Cherry



The Cherry

2 bedroom home

Gro	und floor	metres	feet / inches
Sitti	ng room	3.72 x 3.65	12' 2" x 12' 0"
Kitc	hen / dining	4.73 x 3.25	15' 7" x 10' 8"
First	t floor		
Bedi	room 1	4.74 x 3.45	15' 7" x 11' 4"
Bedi	room 2	4.74 x 2.56	13' 2" x 8' 5"
ovn	oven	ffzs	fridge freezer space
h	hob	cup'd	cupboard
WS	washing machine space	< ≻	measuring points
ldr	larder		

The Cherry | C224011A HADDON |

The floorplan has been produced for illustrative purposes only. Room sizes shown are between arrow points as indicated on plan. The dimensions have tolerances of + or -50mm and should not be used other than for general guidance. If specific dimensions are required, enquiries should be made to the sales consultant. The floor plans shown are not to scale. Measurements are based on the original drawings. Slight variations may occur during construction.

The illustrations shown are computer generated impressions of how the property may look and are indicative only. External details or finishes may vary on individual plots and homes may be built in either detached or attached styles depending on the development layout. Exact specifications, window styles and whether a property is left or right handed may differ from plot to plot. Please speak to our sales consultant for specific plot details.

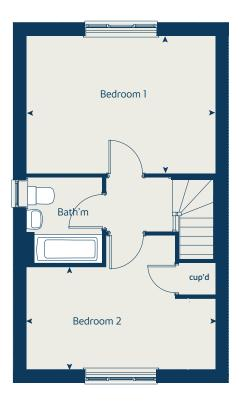
Produced by the Vistry Group Design Studio.

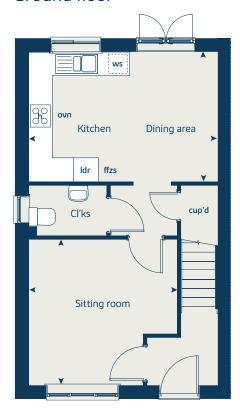
When you have finished with this leaflet please recycle it.

HADDON GTHAD / 02.24



First floor







The Beech



The Beech

3 bedroom home

Ground floor	metres	feet / inches
Sitting room	3.72 x 3.99	12' 2" x 13' 1"
Kitchen / dining	4.74 x 2.91	15' 7" x 9' 7"
First floor		
Bedroom 2	4.74 x 2.62	15' 7" x 8' 7"
Bedroom 3	2.47 x 3.39	8' 2" x 11' 2"
Second floor		
Bedroom 1	3.01 x 3.62	9' 11" x 11' 11"
ovn oven	ffzs	fridge freezer space
h hob	cup'd	cupboard
ws washing machine space	< ≻	measuring points
ds dishwasher space		

The Beech | C30911A HADDON |

The floorplan has been produced for illustrative purposes only. Room sizes shown are between arrow points as indicated on plan. The dimensions have tolerances of + or -50mm and should not be used other than for general guidance. If specific dimensions are required, enquiries should be made to the sales consultant. The floor plans shown are not to scale. Measurements are based on the original drawings. Slight variations may occur during construction.

The illustrations shown are computer generated impressions of how the property may look and are indicative only. External details or finishes may vary on individual plots and homes may be built in either detached or attached styles depending on the development layout. Exact specifications, window styles and whether a property is left or right handed may differ from plot to plot. Please speak to our sales consultant for specific plot details.

Produced by the Vistry Group Design Studio.

When you have finished with this leaflet please recycle it.

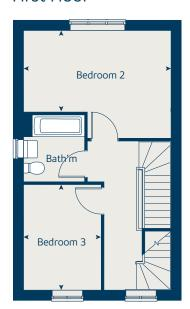
HADDON GTHAD / 02.24

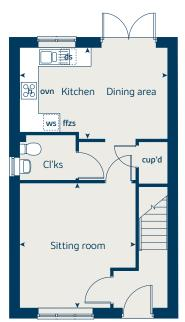


Second Floor



First Floor







The Cypress



The Cypress

3 bedroom home

Ground floor	metres	feet / inches		
Sitting room	3.40 x 4.40	11' 2" x 14' 6"		
Kitchen / dining area	5.52 x 3.13	18' 2" x 10' 3"		
First floor				
Bedroom 1	3.27 x 4.10	10' 9" x 13' 6		
Bedroom 2	3.27 x 2.82	10' 9" x 9' 3"		
Bedroom 3	2.16 x 2.53	7' 1" x 11' 7"		
ovn over	n ffzs	fridge freezer space		
h hol	o cup'd	cupboard		
ds dishwasher space	e ∢≻	measuring points		

The Cypress | C308001A HADDON |

The floorplan has been produced for illustrative purposes only. Room sizes shown are between arrow points as indicated on plan. The dimensions have tolerances of + or -50mm and should not be used other than for general guidance. If specific dimensions are required, enquiries should be made to the sales consultant. The floor plans shown are not to scale. Measurements are based on the original drawings. Slight variations may occur during construction.

The illustrations shown are computer generated impressions of how the property may look and are indicative only. External details or finishes may vary on individual plots and homes may be built in either detached or attached styles depending on the development layout. Exact specifications, window styles and whether a property is left or right handed may differ from plot to plot. Please speak to our sales consultant for specific plot details.

 * Window applies to plot 65 & 66 only. Please speak to your sales consultant for more information.

Produced by the Vistry Group Design Studio.

When you have finished with this leaflet please recycle it.

HADDON GTHAD / 02.24



First floor







The Hazel



The Hazel

3 bedroom home

Grou	and floor	metres	feet / inches
Sittir	ng room	3.66 x 4.16	12' - 0" x 13' - 8"
Kitch	nen / dining	2.98 x 5.19	9' - 10" x 17' - 0"
First	floor		
Bedr	room 1	3.54 x 3.28	11' - 7" x 10' - 9
Bedr	room 2	2.95 x 2.72	9' - 8" x 8' - 11"
Bedr	room 3	2.15 x 3.48	7' - 1" x 11' - 5"
ovn	oven	ds	dishwasher space
h	hob	ffzs	fridge freezer space
ws	washing machine space	cup'd	cupboard
ldr	larder	< ≻	measuring points
_			

The Hazel | C305011A HADDON |

The floorplan has been produced for illustrative purposes only. Room sizes shown are between arrow points as indicated on plan. The dimensions have tolerances of + or -50mm and should not be used other than for general guidance. If specific dimensions are required, enquiries should be made to the sales consultant. The floor plans shown are not to scale. Measurements are based on the original drawings. Slight variations may occur during construction.

The illustrations shown are computer generated impressions of how the property may look and are indicative only. External details or finishes may vary on individual plots and homes may be built in either detached or attached styles depending on the development layout. Exact specifications, window styles and whether a property is left or right handed may differ from plot to plot. Please speak to our sales consultant for specific plot details.

Produced by the Vistry Group Design Studio.

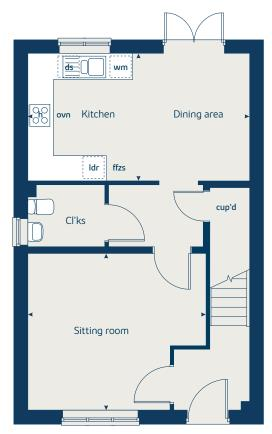
When you have finished with this leaflet please recycle it.

HADDON GTHAD / 02.24



First floor







The Poplar



The Poplar

3 bedroom home

Ground floor	metres	feet / inches
Kitchen / dining	4.74 x 4.38	15' 7" x 14' 5"
Study	2.57 x 2.32	8' 5" x 7' 7"
First floor		
Sitting room	4.74 x 3.46	15' 7" x 11' 4"
Bedroom 3	4.74 x 2.57	15' 7" x 8' 5"
Second floor		
Bedroom 1	4.74 x 3.46	15' 6" x 11' 4"
Bedroom 2	4.74 x 2.57	15' 7" x 8' 5"
ovn oven	ldr	larder
h hob	ffzs	fridge freezer space
ws washing machine space	cup'd	cupboard
ds dishwasher space	< ≻	measuring point

The Poplar | C31001 HADDON |

The floorplan has been produced for illustrative purposes only. Room sizes shown are between arrow points as indicated on plan. The dimensions have tolerances of + or -50mm and should not be used other than for general guidance. If specific dimensions are required, enquiries should be made to the sales consultant. The floor plans shown are not to scale. Measurements are based on the original drawings. Slight variations may occur during construction.

The illustrations shown are computer generated impressions of how the property may look and are indicative only. External details or finishes may vary on individual plots and homes may be built in either detached or attached styles depending on the development layout. Exact specifications, window styles and whether a property is left or right handed may differ from plot to plot. Please speak to our sales consultant for specific plot details.

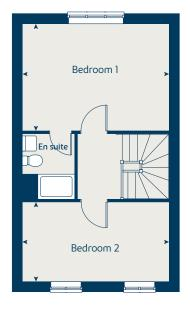
Produced by the Vistry Group Design Studio.

When you have finished with this leaflet please recycle it.

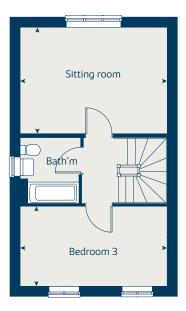
HADDON GTHAD / 02.24

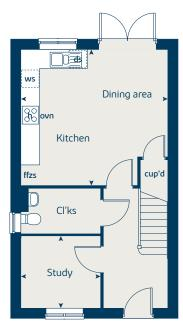


Second Floor



First Floor







The Rowan



The Rowan

3 bedroom home

Ground floor	metres	feet / inches
Sitting / dining room	5.19 x 5.23	17' 0" x 18' 0"
Kitchen	2.46 x 2.85	8' 1" x 9' 4"
First floor		
Bedroom 1	3.68 x 3.57	12' 1" x 11' 9"
Bedroom 2	2.97 x 2.44	9' 9" x 8' 0"
Bedroom 3	2.12 x 3.54	7' 0" x 11' 7"
	en ffzs	
OVN OVE		fridge freezer space
h ho	ob cup'd	cupboard
ws washing machine space	ce < >	measuring points

The Rowan | C306011A HADDON |

The floorplan has been produced for illustrative purposes only. Room sizes shown are between arrow points as indicated on plan. The dimensions have tolerances of + or -50mm and should not be used other than for general guidance. If specific dimensions are required, enquiries should be made to the sales consultant. The floor plans shown are not to scale. Measurements are based on the original drawings. Slight variations may occur during construction.

The illustrations shown are computer generated impressions of how the property may look and are indicative only. External details or finishes may vary on individual plots and homes may be built in either detached or attached styles depending on the development layout. Exact specifications, window styles and whether a property is left or right handed may differ from plot to plot. Please speak to our sales consultant for specific plot details.

 * Window applies to plots 59, 60, 72 & 73 only. Please speak to your sales consultant for more information.

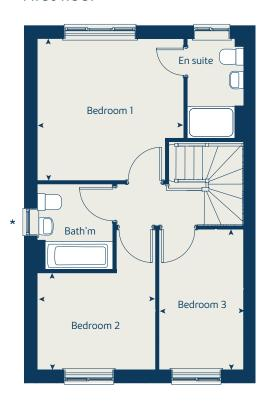
Produced by the Vistry Group Design Studio.

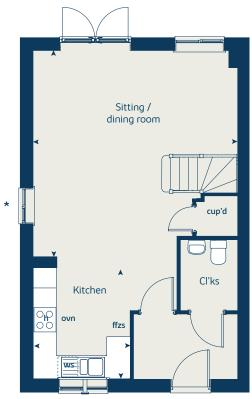
When you have finished with this leaflet please recycle it.

HADDON GTHAD / 02.24



First floor







The Spruce



The Spruce

3 bedroom home

Ground floor		metres	feet / inches
Sitting room	3.	32 x 5.52	10' 11" x 18' 2"
Kitchen	2	.69 x 3.16	8' 10" x 10' 4"
Dining area	3	.14 x 2.36	10' 4" x 7' 9"
First floor			
Bedroom 1	2.	94 x 5.52	9' 8" x 10' 11"
Bedroom 2	3.	59 x 3.26	11' 10" x 10' 9"
Bedroom 3	3	.63 x 2.17	11' 11" x 7' 2"
ovn h	oven hob	ffzs	fridge freezer space
		cup'd	cupboard
ds dishwasher s		< >	measuring points
ws washing machine s	pace		

The Spruce | C307001A HADDON |

The floorplan has been produced for illustrative purposes only. Room sizes shown are between arrow points as indicated on plan. The dimensions have tolerances of + or -50mm and should not be used other than for general guidance. If specific dimensions are required, enquiries should be made to the sales consultant. The floor plan shown are not to scale. Measurements are based on the original of drawings. Slight variations may occur during construction.

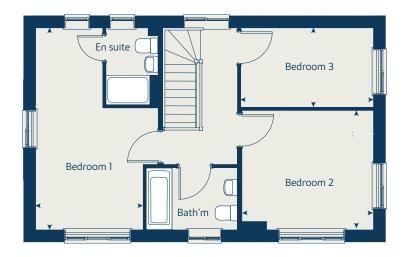
The illustrations shown are computer generated impressions of how the property may look and are indicative only. External details or finishes may vary on individual plots and homes may be built in either detached or attached styles depending on the development layout. Exact specifications, window styles and whether a property is left or right handed may differ from plot to plot. Please speak to our sales consultant for specific plot details.

Produced by the Vistry Group Design Studio.

When you have finished with this leaflet please recycle it.

HADDON GTHAD / 02.24

First floor









The Aspen



The Aspen

4 bedroom home

Ground floor	metres	feet / inches
Sitting room	3.39 x 5.04	11' 1" x 16' 6"
Kitchen / dining area	7.79 x 3.38	25' 6" x 11' 1"
Study	2.02 x 2.02	6' 8" x 6' 7
First floor		
Bedroom 1	3.82 x 4.52	12' 6" x 14' 10"
Bedroom 2	3.87 x 3.11	12' 8" x 10' 2"
Bedroom 3	4.08 x 2.42	13' 4" x 7' 11"
Bedroom 4	3.61 x 2.46	11' 10" x 8' 1"
ovn ove		larder
h ho	b ffzr	fridge freezer
ds dishwasher space	e cup'd	cupboard
ws washing machine space	e < >	measuring points

The Aspen | C414001A HADDON |

The floorplan has been produced for illustrative purposes only. Room sizes shown are between arrow points as indicated on plan. The dimensions have tolerances of + or -50mm and should not be used other than for general guidance. If specific dimensions are required, enquiries should be made to the sales consultant. The floor plans shown are not to scale. Measurements are based on the original drawings. Slight variations may occur during construction.

The illustrations shown are computer generated impressions of how the property may look and are indicative only. External details or finishes may vary on individual plots and homes may be built in either detached or attached styles depending on the development layout. Exact specifications, window styles and whether a property is left or right handed may differ from plot to plot. Please speak to our sales consultant for specific plot details.

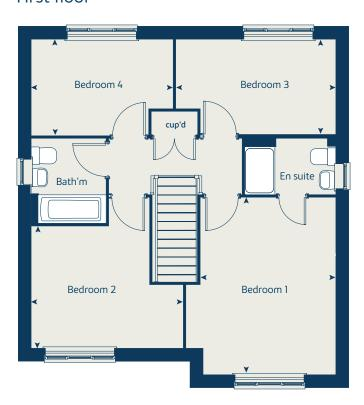
Produced by the Vistry Group Design Studio.

When you have finished with this leaflet please recycle it.

HADDON GTHAD / 02.24



First floor







The Maple



The Maple

4 bedroom home

Ground floor	metres	feet / inches
Living room	3.50 x 4.50	11' - 6" x 14' - 9"
Kitchen	3.50 x 3.81	11' - 6" x 12' - 6"
Dining area	7.28 x 3.02	23' - 11" x 9' - 11"
Study	2.50 x 2.29	8' - 3" x 7' - 6"

First floor

Bedroom 1	3.50 x 3.60	11' - 6" x 11' - 10"
Bedroom 2	3.56 x 3.69	11' - 8" x 12' - 1"
Bedroom 3	2.90 x 4.17	9' - 6" x 13' - 8"
Bedroom 4	2.90 x 2.95	9' - 5" x 9' - 8"

larder	ldr	oven	ovn
fridge freezer	ffzr	hob	h
cupboard	cup'd	dishwasher space	ds
measuring points	< ≻	washing machine space	WS

The Maple | C416001A HADDON |

The floorplan has been produced for illustrative purposes only. Room sizes shown are between arrow points as indicated on plan. The dimensions have tolerances of + or -50mm and should not be used other than for general guidance. If specific dimensions are required, enquiries should be made to the sales consultant. The floor plans shown are not to scale. Measurements are based on the original drawings. Slight variations may occur during construction.

The illustrations shown are computer generated impressions of how the property may look and are indicative only. External details or finishes may vary on individual plots and homes may be built in either detached or attached styles depending on the development layout. Exact specifications, window styles and whether a property is left or right handed may differ from plot to plot. Please speak to our sales consultant for specific plot details.

Produced by the Vistry Group Design Studio.

When you have finished with this leaflet please recycle it. ${\tt HADDON\,GTHAD\,/\,02.24}$



First floor







The Willow



The Willow

4 bedroom home

Ground floor	metres	feet / inches
Sitting room	3.22 x 4.42	10' 7" x 14' 6"
Kitchen / dining area	5.97 x 3.77	19' 7" x 12' 4"
First floor		
Bedroom 2	3.33 x 4.89	10' 11" x 16' 1"
Bedroom 3	3.33 x 4.04	10' 11" x 11' 0"
Bedroom 4	2.56 x 2.92	8' 5" x 9' 7"
Second floor		
Bedroom 1	4.34 x 5.61	14' 3" x 11' 6"
ovn oven	ffzr	fridge freezer
h hob	cup'd	cupboard
ds dishwasher space	< ≻	measuring points
ws washing machine space		

The Willow | C411001A HADDON |

The floorplan has been produced for illustrative purposes only. Room sizes shown are between arrow points as indicated on plan. The dimensions have tolerances of + or -50mm and should not be used other than for general guidance. If specific dimensions are required, enquiries should be made to the sales consultant. The floor plans shown are not to scale. Measurements are based on the original drawings. Slight variations may occur during construction.

The illustrations shown are computer generated impressions of how the property may look and are indicative only. External details or finishes may vary on individual plots and homes may be built in either detached or attached styles depending on the development layout. Exact specifications, window styles and whether a property is left or right handed may differ from plot to plot. Please speak to our sales consultant for specific plot details.

Produced by the Vistry Group Design Studio.

When you have finished with this leaflet please recycle it.

HADDON GTHAD / 02.24

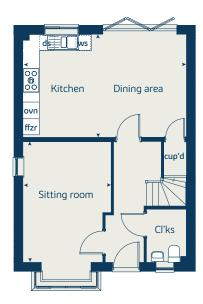


Second floor



First floor







The Yew



The Yew

5 bedroom home

Ground floor	metres	feet / inches
Sitting room	3.17 x 4.69	10' 5" x 15' 5"
Kitchen	3.16 x 3.71	10' 5" x 12' 2"
Dining area	3.16 x 4.73	10' 5" x 15' 7"
Study	3.17 x 1.76	10' 5" x 5' 9"
First floor		
Bedroom 1	3.73 x 4.18	12' 3" x 11' 5"
Bedroom 3	3.22 x 4.20	10' 7" x 13' 9"
Bedroom 5	2.91 x 2.27	9' 7" x 7' 5"
Second floor		
Bedroom 2	3.21 x 5.01	10' 7" x 14' 8"
Bedroom 4	3.73 x 2.86	12' 3" x 8' 5"
ovn oven	ffzr	fridge freezer
h hob	cup u	cupboard
ds dishwasher space	•	hot water cylinder
ws washing machine space Idr larder		measuring points

The Yew | C519001A HADDON |

The floorplan has been produced for illustrative purposes only. Room sizes shown are between arrow points as indicated on plan. The dimensions have tolerances of + or -50mm and should not be used other than for general guidance. If specific dimensions are required, enquiries should be made to the sales consultant. The floor plans shown are not to scale. Measurements are based on the original drawings. Slight variations may occur during construction.

The illustrations shown are computer generated impressions of how the property may look and are indicative only. External details or finishes may vary on individual plots and homes may be built in either detached or attached styles depending on the development layout. Exact specifications, window styles and whether a property is left or right handed may differ from plot to plot. Please speak to our sales consultant for specific plot details.

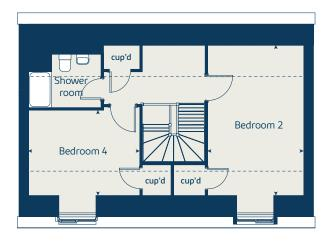
Produced by the Vistry Group Design Studio.

When you have finished with this leaflet please recycle it.

HADDON GTHAD / 02.24



Second floor



First floor



