

Trinity Fields Bishopton, Stratford upon Avon

millerhomes

the place to be[®]

Plot Information

Hopwas/Colton See Page 08



See Page 10

Bamford See Page 12

Martley See Page 14

Clifton See Page 16

Malvern See Page 18

Astley See Page 20

Elmley See Page 22

Broadway See Page 24

Pebworth See Page 26

Witley See Page 28

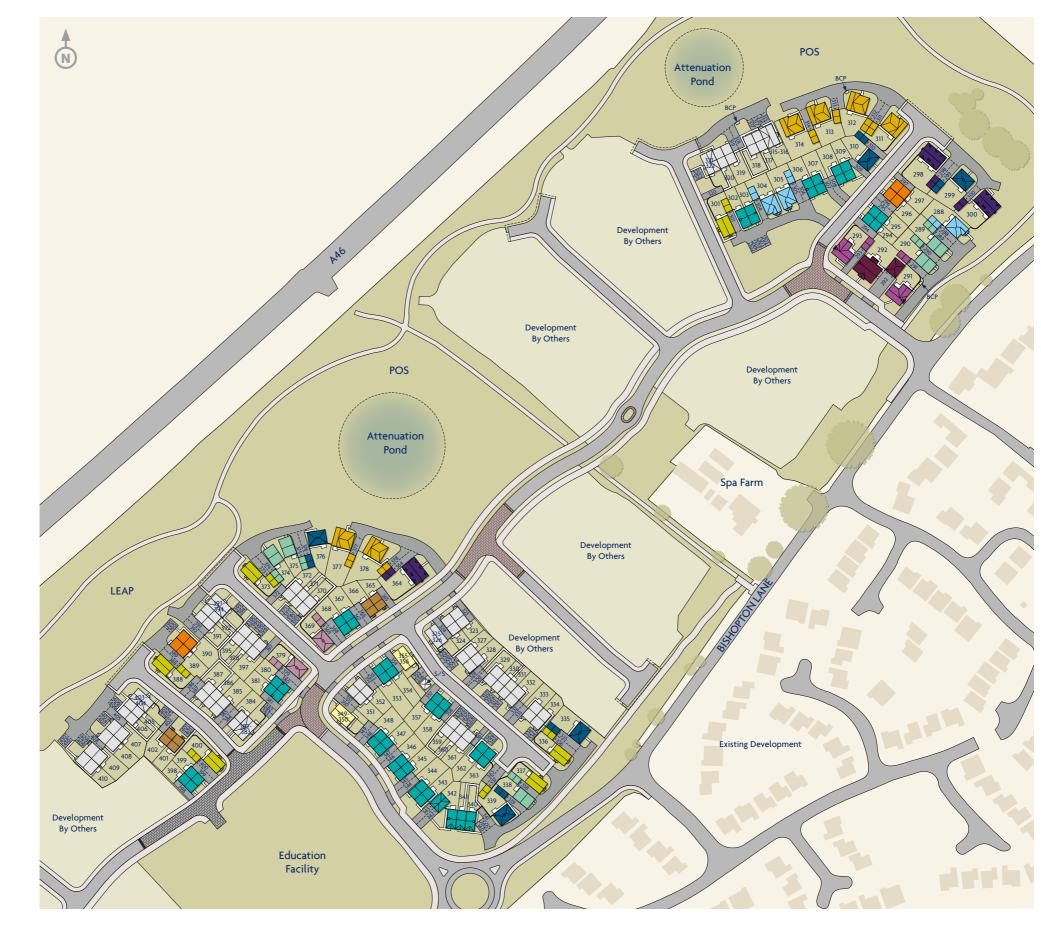
Alms See Page 30

Wolverley See Page 32

Affordable Housing

The artist's impressions (computer-generated graphics) have been prepared for illustrative purposes and are indicative only. They do not form part of any contract, or constitute a representation or warranty. External appearance may be subject to variation upon completion of the project. Please note that the site plan

is not drawn to scale.



A new home. The start of a whole new chapter for you and your family. And for us, the part of our job where bricks and mortar becomes a place filled with activity and dreams and fun and love. We put a huge amount of care into the houses we build, but the story's not finished until we match them up with the right people. So, once you've chosen a Miller home, we'll do everything we can to make the rest of the process easy, even enjoyable. From the moment you make your decision until you've settled happily in, we'll be there to help.









Living in Trinity Fields 02 Welcome home 06 Floor plans 08 How to find us 40


Trinity Fields 01



Trinity Fields is less than five minutes drive from the A46 and around 50 minutes from the centre of Birmingham, with frequent local buses from The Ridgeway into Stratford town centre. Stratfordupon-Avon Parkway station, offering direct trains to Birmingham and London Marylebone, is just a few minutes' walk away, and there is a Park and Ride facility beside the station with electric car charging points and a shuttle bus service into the town. The path along the Stratford-upon-Avon canal, which passes the development, is part of National Cycle Route 5 and offers a pleasant route into town or out to the countryside.

Just half a mile away, there is a post office and a convenience store stocking most everyday items. The Morrisons supermarket around a mile away includes a pharmacy, and a little further on there is a Tesco Superstore and a retail park, with names such as Boots, Argos, Next, M&S and Asda interspersed with restaurants and cafés. Stratford upon Avon is a delightful and varied shopping environment, with many specialist food retailers, fashion stores and bookshops alongside banks, cafés, hairdressers, restaurants and pubs. A twice-monthly farmers' market is held in the town's market square.





The artist's impressions (computergenerated graphics) have been prepared for illustrative purposes and are indicative only. They do not form part of any contract, or constitute a representation or warranty. External appearance may be subject to variative.

This beautifully landscaped new neighbourhood, featuring an outstanding selection of energy efficient one, two, three, four and five bedroom homes arranged around expansive open wooded spaces and water features, brings an exciting flagship residential development into an exceptional location. With their peaceful setting and wide horizons, these inviting homes are just half an hour's walk from the picturesque, historic centre of Stratford upon Avon and close to excellent road and rail links. Welcome to Trinity Fields.



Hopwas/ Colton

Hopwas

The open-plan arrangement of this inviting apartment, with its expertly organised kitchen area lit by dual aspect windows that fill the space with natural light, is the perfect blend of contemporary style and maximum utility.

Ground Floor

Kitchen/Living 5.75m x 3.02m 18'11" x 9'11"

Principal Bedroom 4.14m x 3.69m 13'7" x 12'2"

Bathroom 2.16m x 1.88m 71" x 6'2"

The living room and kitchen incorporate dual aspect windows, transforming the interior of this comfortable apartment into a bright, convivial space. The crisp, subtly L-shaped open plan living area offers both visual appeal and great convenience, perfect for the modern lifestyle.

Colton

First Floor

Kitchen/Living 5.75m x 4.16m 18'11" x 13'8"

Principal Bedroom 4.14m x 3.75m 13'7" x 12'4"

Bathroom 1.96m x 2.16m 6'5" x 7'1"

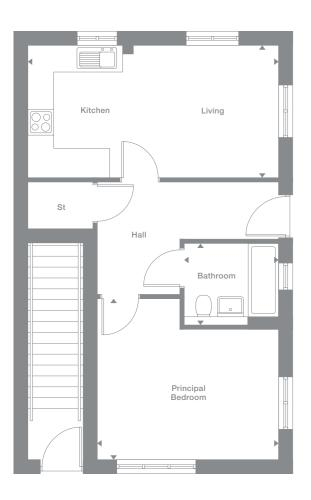
Plots

Hopwas 349, 355* Floor Space Hopwas

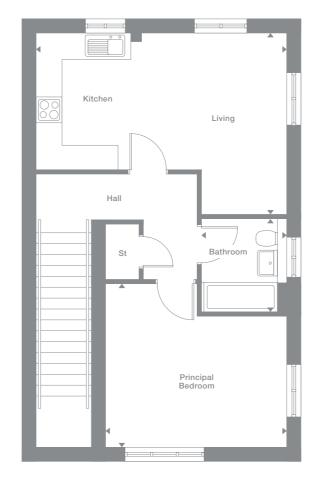
498 sq ft Colton Colton 350, 356* 571 sq ft



Ground Floor



First Floor



Photography represents typical Miller Homes' interiors and exteriors. All plans in this brochure are not drawn to scale and are for illustrative purposes only. Consequently, they do not form part of any contract. Room layouts are provisional and may be subject to alteration. Please refer to the 'Important Notice' section at the back of this brochure for more information.

* Plots are a mirror image of plans shown above

Upton

Overview
The hall leads into an expertly designed kitchen and a welcoming, comfortable living and dining room enhanced by feature french doors, adding a focal point as well as bringing flexibility to the dining arrangements on summer evenings. The principal bedroom incorporates useful storage space.

Ground Floor

Living/Dining 4.39m x 3.31m 14'5" x 10'11"

Kitchen 1.91m x 3.54m 6'3" x 11'7"

WC 0.99m x 1.45m 3'3" x 4'9"

4.39m x 3.43m 14'5" x 11'3" Bedroom 2

First Floor

Principal Bedroom

2.28m x 3.42m 7'6" x 11'3"

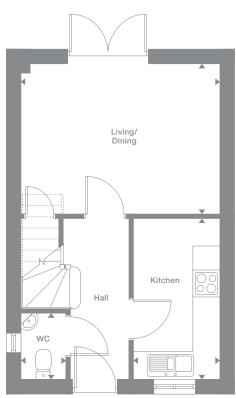
Bathroom 2.01m x 1.90m 67" x 6'3"

Plots 365*, 366, 401, 402*

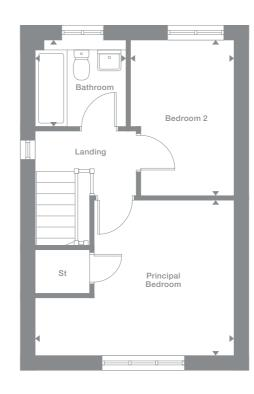
Floor Space 657 sq ft



Ground Floor



First Floor



Photography represents typical Miller Homes' interiors and exteriors. All plans in this brochure are not drawn to scale and are for illustrative purposes only. Consequently, they do not form part of any contract. Room layouts are provisional and may be subject to alteration. Please refer to the 'Important Notice' section at the back of this brochure for more information.

^{*} Plots are a mirror image of plans shown above

Bamford

Overview

As well as bringing a bright, inspiring ambience to the space, the french doors of the living and dining room help to accentuate the benefits of the garden. The second bedroom, with its twin windows and built-in cupboard, provides a comfortable private retreat.

Ground Floor

Living/Dining 4.07m x 3.84m 13'4" x 12'7"

Kitchen 1.93m x 3.34m 6'4" x 11'0"

WC 1.93m x 1.05m 6'4" x 3'5"

First Floor Principal Bedroom 4.07m x 3.04m 13'4" x 10'0"

Bedroom 2 4.07m x 3.03m 13'4" x 9'11"

Bathroom

1.89m x 2.16m 6'3" x 7'1"

Plots

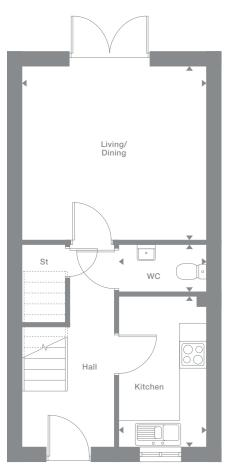
294*, 295, 302, 303*, 306, 307*, 308, 309*, 340*,

Floor Space 737 sq ft

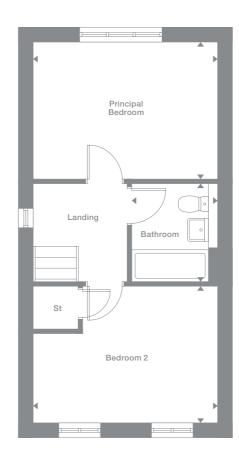
341, 342, 343*, 344, 345*, 346, 347*, 348, 353*, 354, 357*, 358, 362*, 363, 367*, 368, 380*, 381, 398, 399*



Ground Floor



First Floor



Photography represents typical Miller Homes' interiors and exteriors. All plans in this brochure are not drawn to scale and are for illustrative purposes only. Consequently, they do not form part of any contract. Room layouts are provisional and may be subject to alteration. Please refer to the 'Important Notice' section at the back of this brochure for more information.

^{*} Plots are a mirror image of plans shown above

Martley

Overview

Incorporating a thoughtfully laid out kitchen and a superb dual aspect living and dining room with feature french doors that enhance enjoyment of the garden, this beautifully planned bungalow delivers convenience with enormous style. The bathroom includes a separate shower cubicle.

Ground Floor

Living/Dining 4.34m x 5.09m 14'2" x 16'9"

Kitchen

Principal Bedroom

Bedroom 2

3.17m x 2.90m

Bathroom

10'4" x 7'2"

4.37m x 3.08m 14'4" x 10'1"

4.34m x 3.16m 14'2" x 10'4"

10'4" x 9'6"

3.17m x 2.20m

Plots

311*, 312, 313, 314, 377, 378

Floor Space 760 sq ft

Ground Floor



Photography represents typical Miller Homes' interiors and exteriors. All plans in this brochure are not drawn to scale and are for illustrative purposes only. Consequently, they do not form part of any contract. Room layouts are provisional and may be subject to alteration. Please refer to the 'Important Notice' section at the back of this brochure for more information.

^{*} Plots are a mirror image of plans shown above Twindows to Plots 311, of plans shown above 312, 314 and 378 only

Clifton

Overview

The subtly L-shaped geometry of the living and dining room presents endless opportunities for creative arrangements, with the french doors adding an attractive focal point. The principal bedroom, with its en-suite shower room and thoughtfully provided cupboard, adds a note of luxury.

Ground Floor

Living 4.51m x 3.11m 14'10" x 10'3"

Dining 3.50m x 2.00m 11'6" x 6'7"

Kitchen 2.29m x 3.21m 7'6" x 10'6"

WC 0.94m x 2.06m 31" x 6'9"

Bathroom

First Floor

Principal Bedroom 2.82m x 3.21m 9'3" x 10'6"

En-Suite 1.59m x 2.06m 5'3" x 6'9"

Bedroom 2 2.36m x 3.32m 7'9" x 10'11"

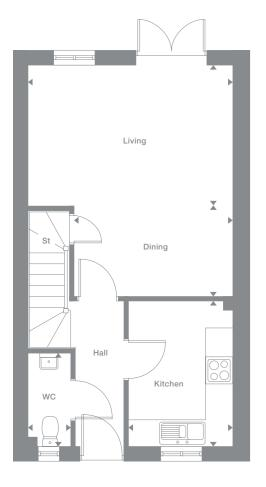
Bedroom 3 2.05m x 2.22m 6'9" x 7'4"

2.36m x 1.70m 7'9" x 5'7"

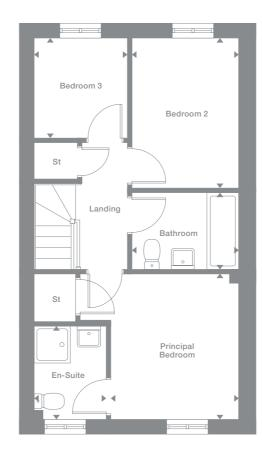
Plots 296*, 297, 389*, 390 Floor Space 819 sq ft



Ground Floor



First Floor



Photography represents typical Miller Homes' interiors and exteriors. All plans in this brochure are not drawn to scale and are for illustrative purposes only. Consequently, they do not form part of any contract. Room layouts are provisional and may be subject to alteration. Please refer to the 'Important Notice' section at the back of this brochure for more information.

Trinity Fields

^{*} Plots are a mirror image of plans shown above

Malvern

Overview

The french doors that open the dining kitchen to the garden present the option of alfresco dining or coffee on the patio on summer evenings. The principal bedroom is en-suite, and the third bedroom could be transformed into a superb home office.

Ground Floor

Lounge 3.10m x 4.71m 10'2" x 15'6"

Dining 2.83m x 3.50m

Kitchen 2.47m x 3.50m 8'1" x 11'6"

9'4" x 11'6"

WC 0.95m x 2.28m 3'2" x 7'6"

En-Suite 1.56m x 2.28m 5'2" x 7'6" Bedroom 2

First Floor

3.64m x 3.38m

12'0" x 11'1"

Principal Bedroom

Bedroom 2 3.21m x 2.74m 10'7" x 9'0"

Bedroom 3 1.99m x 2.83m 6'7" x 9'4"

Bathroom 1.9lm x 2.05m 6'3" x 6'9"

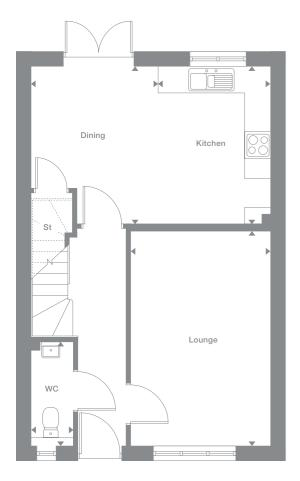
Plots

289*, 290*, 338*, 374*, 375

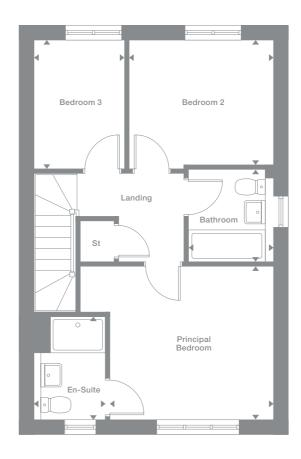
Floor Space 956 sq ft



Ground Floor



First Floor



Photography represents typical Miller Homes' interiors and exteriors. All plans in this brochure are not drawn to scale and are for illustrative purposes only. Consequently, they do not form part of any contract. Room layouts are provisional and may be subject to alteration. Please refer to the 'Important Notice' section at the back of this brochure for more information.

18 Trinity Fields

^{*} Plots are a mirror image of plans shown above

Astley

Overview

A dual-aspect lounge, with its feature bay window, shares the ground floor with a superb dual aspect family kitchen, with french doors making the dining area special and a separate laundry room to help with household management. One of the three bedrooms is en-suite.

Ground Floor

9'8" x 8'0"

Lounge 3.67m x 5.54m 12'1" x 18'2"

Kitchen 2.93m x 2.43m

En-Suite 1.77m x 2.06m 5'10" x 6'9"

Dining 2.93m x 3.11m 9'8" x 10'3"

Bedroom 2 2.99m x 3.31m 9'10" x 10'11"

First Floor

3.40m x 3.12m

11'2" x 10'3"

Principal Bedroom

Laundry 2.04m x 1.92m 6'8" x 6'4"

Bedroom 3 2.60m x 2.33m 8'6" x 7'8"

WC 1.02m x 1.43m 3'4" x 4'8"

Bathroom 1.90m x 2.09m 6'3" x 6'10"

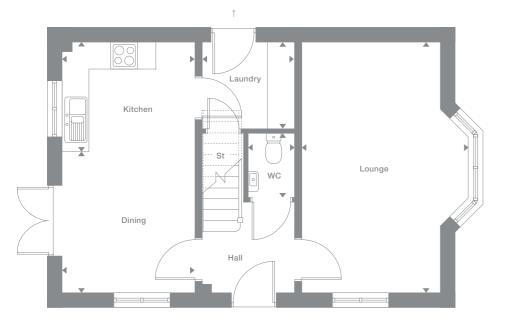
Plots

301, 336, 337*, 373*, 388*, 400*

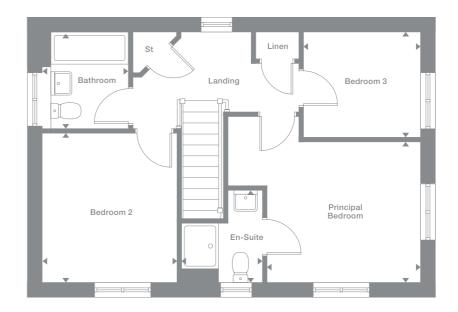
Floor Space 1,009 sq ft



Ground Floor



First Floor



Photography represents typical Miller Homes' interiors and exteriors. All plans in this brochure are not drawn to scale and are for illustrative purposes only. Consequently, they do not form part of any contract. Room layouts are provisional and may be subject to alteration. Please refer to the 'Important Notice' section at the back of this brochure for more information.

^{*} Plots are a mirror image of plans shown above

* Laundry door to plots 301, 336, 373, 388, 400 only

Elmley

Overview With stylish french doors, the dual aspect lounge provides an inspiring, light-filled backdrop to family life. The dining kitchen features a separate laundry room, and the en-suite principal bedroom is accessed via a bright landing.

Ground Floor Lounge 2.95m x 5.95m 9'8" x 19'7" Dining

2.87m x 3.52m 9'5" x 11'7"

Kitchen

2.87m x 2.43m 9'5" x 8'0"

Laundry 2.00m x 1.79m 67" x 511"

WC 1.81m x 0.85m 5'11" x 2'9"

First Floor Principal Bedroom 2.99m x 3.60m 9'10" x 11'10"

En-Suite

2.23m x 2.03m 7'4" x 6'8"

Bedroom 2 2.64m x 2.81m 8'8" x 9'3"

Bedroom 3 2.90m x 3.05m 9'6" x 10'0"

Bathroom 1.92m x 2.26m 6'4" x 7'5"

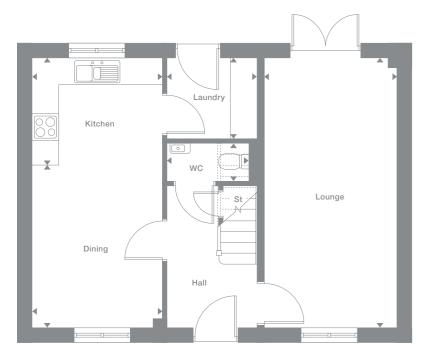
Plots 299*, 310*, 335,

Floor Space 1,034 sq ft

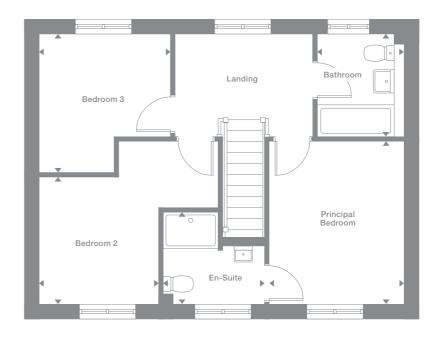
339*, 376*



Ground Floor



First Floor



22 Trinity Fields

Photography represents typical Miller Homes' interiors and exteriors. All plans in this brochure are not drawn to scale and are for illustrative purposes only. Consequently, they do not form part of any contract. Room layouts are provisional and may be subject to alteration. Please refer to the 'Important Notice' section at the back of this brochure for more information.

^{*} Plots are a mirror image of plans shown above

Broadway

Overview Both the lounge and the dining kitchen are dual aspect, with triple windows in the lounge and french doors in the dining area creating a wonderfully light, natural ambience. The practical features include a separate laundry room and an en-suite principal bedroom.

Ground Floor

Lounge 2.95m x 5.95m 9'8" x 19'7"

Dining 2.87m x 3.22m 9'5" x 10'7"

Kitchen 2.87m x 2.73m 9'5" x 8'11"

Laundry 2.00m x 1.79m 6'7" x 5'11"

WC 1.81m x 0.85m 5′11" x 2′9"

First Floor

Principal Bedroom 2.99m x 3.60m 9'10" x 11'10"

En-Suite 2.23m x 2.03m 7'4" x 6'8"

Bedroom 2 2.64m x 2.81m 8'8" x 9'3"

Bedroom 3 2.90m x 3.05m 9'6" x 10'0"

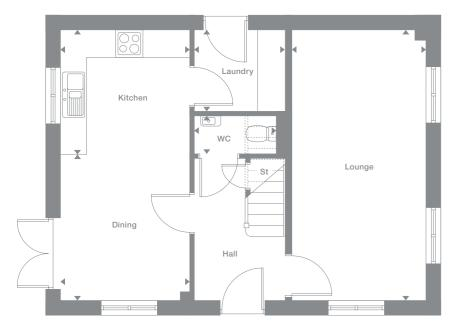
Bathroom 1.92m x 2.26m 6'4" x 7'5"

Plots 369, 379*

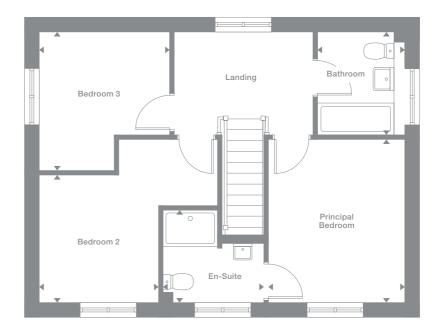
Floor Space 1,034 sq ft



Ground Floor



First Floor



Photography represents typical Miller Homes' interiors and exteriors. All plans in this brochure are not drawn to scale and are for illustrative purposes only. Consequently, they do not form part of any contract. Room layouts are provisional and may be subject to alteration. Please refer to the 'Important Notice' section at the back of this brochure for more information.

^{*} Plots are a mirror image of plans shown above

Pebworth

Overview

French doors in both the lounge and the striking kitchen, dining and family room add a fascinating dynamic to the accommodation, integrating the garden into the living area while bringing an airy, bright appeal to both rooms. The en-suite principal bedroom adds style to comfort.

Ground Floor

Lounge 3.15m x 4.05m 10'4" x 13'3"

Family

3.26m x 1.98m 10'8" x 6'6"

Dining 3.26m x 1.98m 10'8" x 6'6"

Kitchen 3.26m x 3.26m 10'8" x 10'8"

WC 1.18m x 1.92m 3′11" x 6′4"

First Floor

Principal Bedroom 3.45m x 3.75m 11'4" x 12'4"

En-Suite 3.01m x 1.71m

9'11" x 5'8"

Bedroom 2 3.45m x 3.38m 11'4" x 11'1"

Bedroom 3 3.61m x 3.09m 11'10" x 10'2"

Bathroom 1.90m x 2.24m 6'3" x 7'4"

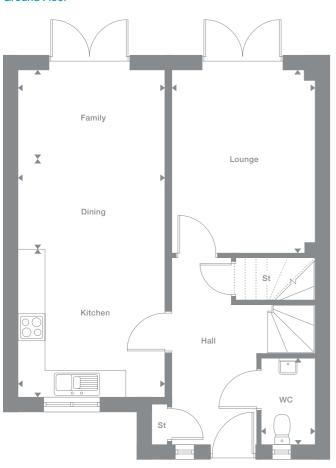
Plots

288, 304, 305*

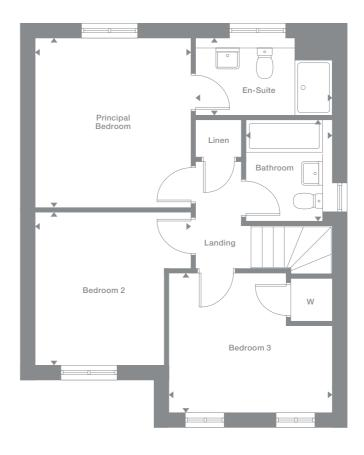
Floor Space 1,102 sq ft



Ground Floor



First Floor



Photography represents typical Miller Homes' interiors and exteriors. All plans in this brochure are not drawn to scale and are for illustrative purposes only. Consequently, they do not form part of any contract. Room layouts are provisional and may be subject to alteration. Please refer to the 'Important Notice' section at the back of this brochure for more information.

Trinity Fields

^{*} Plots are a mirror image of plans shown above

Witley

Overview

All three ground floor rooms are dual aspect, with french doors in both the lounge and the family kitchen and a charming, traditional bay window in the formal dining room. One of the four bedrooms is dual aspect, and the principal bedroom is en-suite.

Ground Floor

Lounge 3.26m x 5.27m 10'9" x 17'4"

Dining 3.28m max x 4.13m

10'9" x 13'7" Kitchen/Family 4.64m x 4.35m

15'3" x 14'4" WC

0.93m x 1.93m 31" x 6'4"

First Floor Principal Bedroom 4.64m x 2.71m 15'3" x 8'11"

En-Suite

2.47m x 1.24m 8'1" x 4'1"

Bedroom 2 4.75m x 2.64m 15'7" x 8'8"

Bedroom 3 3.49m x 2.88m 11'6" x 9'6"

Bedroom 4

2.33m x 2.29m 7'8" x 7'6"

Bathroom

2.69m x 1.70m 8'10" x 5'7"

Plots 291*, 293

Floor Space 1,290 sq ft



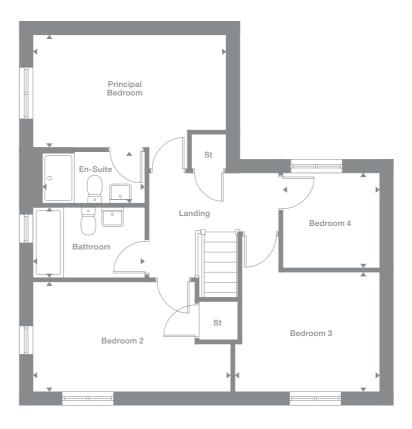
29

Ground Floor

28



First Floor



Trinity Fields Trinity Fields

Photography represents typical Miller Homes' interiors and exteriors. All plans in this brochure are not drawn to scale and are for illustrative purposes only. Consequently, they do not form part of any contract. Room layouts are provisional and may be subject to alteration. Please refer to the 'Important Notice' section at the back of this brochure for more information.

^{*} Plots are a mirror image of plans shown above

Alms

Overview

Entered from a striking hall with a feature staircase, all of the principal rooms offer dual aspect outlooks. Both the family area adjoining the kitchen and the lounge include french doors, and all four bedrooms, including the principal suite, have charming dormer windows.

Ground Floor

Lounge 4.24m x 4.11m 13'11" x 13'6"

Dining 3.10m x 2.74m 10'2" x 9'0"

Kitchen/Family 4.01m x 7.00m 13'2" x 23'0"

Laundry 1.93m x 1.80m 6'4" x 5'11"

WC 1.93m x 0.95m 6'4" x 3'2

Principal Bedroom 4.19m x 3.94m 13'9" x 12'11"

En-Suite 2.96m x 2.69m 9'9" x 8'10"

First Floor

Bedroom 2 4.11m x 2.96m 13'6" x 9'9"

Bedroom 3 3.14m x 3.76m 10'4" x 12'4"

Bedroom 4 3.14m x 3.15m 10'4" x 10'4"

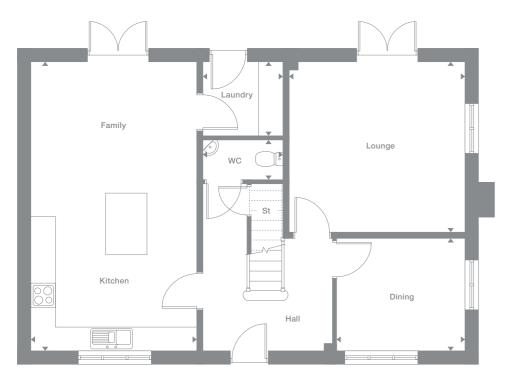
Bathroom 3.03m x 1.78m 9'11" x 5'10"

Plots 298, 300*, 364*

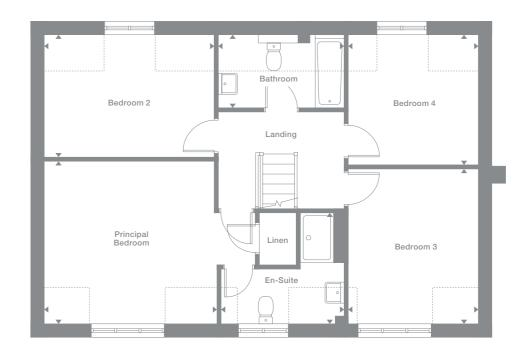
Floor Space 1,590 sq ft



Ground Floor



First Floor



30 Trinity Fields Trinity Fields

Photography represents typical Miller Homes' interiors and exteriors. All plans in this brochure are not drawn to scale and are for illustrative purposes only. Consequently, they do not form part of any contract. Room layouts are provisional and may be subject to alteration. Please refer to the 'Important Notice' section at the back of this brochure for more information.

^{*} Plots are a mirror image of plans shown above

Wolverley

Ground Floor

Kitchen

Study

WC

Laundry

Overview A magnificent hall leads into a lounge where double doors open on to a dining room. The family kitchen incorporates a delightful conservatorylike breakfast area. Two bedrooms are en-suite, and the principal suite includes a sumptuous dressing area. This is an exceptional home.

Family/ Breakfast

Hall

St

Lounge 3.56m x 5.31m 11'8" x 17'5"

Dining 3.56m x 2.66m 11'8" x 8'9"

Family/Breakfast 2.71m x 5.62m 8'11" x 18'6"

Kitchen 3.96m x 3.71m 13'0" x 12'2"

Laundry 2.33m x 1.68m 7'8" x 5'6"

Study 3.52m x 2.42m 11'7" x 7'11"

WC 1.09m x 1.68m 3'7" x 5'6"

Dining

Lounge

Bedroom 5 2.690m x 2.680m 8'10" x 8'10"

8'5" x 7'8"



Principal Bedroom 3.64m x 4.04m 11'11" x 13'3"

Dressing 2.44m x 2.25m 8'0" x 7'5"

En-Suite 1 2.44m x 1.58m 8'0" x 5'2"

First Floor

Bedroom 2 3.52m x 2.68m 11'7" x 8'10"

En-Suite 2 1.43m x 2.68m

4'8" x 8'10" Bedroom 3

3.59m x 2.85m 11'9" x 9'4"

Bedroom 4 2.97m x 3.19m 9'9" x 10'6"

Bathroom 2.56m x 2.34m



Floor Space 1,885 sq ft



First Floor



Photography represents typical Miller Homes' interiors and exteriors. All plans in this brochure are not drawn to scale and are for illustrative purposes only. Consequently, they do not form part of any contract. Room layouts are provisional and may be subject to alteration. Please refer to the 'Important Notice' section at the back of this brochure for more information.

^{*} Plots are a mirror image of plans shown above

The Miller Difference

"Buying a property is one of the most important decisions in life and I am delighted that Miller Homes made it an easy one for me.'

Chris Mackenzie Miller Home Owne

"We are so impressed with the exceptional customer service and quality of our home that we've recommended Miller Homes to a friend."

Helen Moscrop Miller Home Owner

The Miller Difference

We're enormously proud of the homes we've been building for the last 85 years, and throughout that time we've been listening to our customers and learning from them. From insisting on the best workmanship and the highest quality materials right around a showhome our responsibilities to the environment.

During this time we've seen many generations of families enjoy our homes and developments, and we've seen the happy, to just be satisfied, thriving communities they've become.

Trust

For us, the most important people are the customers who choose our homes in which to build their future. Their satisfaction and confidence in us, from our very first meeting onwards, is a key measure of our success.

We're proud of the independent surveys that consistently show our high levels of customer satisfaction. That's the real barometer of our quality and our service.

Helping where we can

We invest everything into your customer journey - it's designed Sales Manager who not just to please you, will give you any but to exceed your expectations.

Miller customer, we'll listen to you right from the start. From the day you first look through to recognising until long after you've moved in, we're here We'll invite you to a to offer help and support. We've been with your Site doing this a long time Manager during the so we have a vast amount of experience new home, where to draw on.

> We don't want you we want you to be proud of your new home and delighted by the whole experience. We want you to recommend us, too.

Pushing up standards We frequently

win awards for the quality of our homes. building it. For their generous specification, skilful construction, beautiful We don't just locations, and for the create more teams that build them. homes, we enhance We are acknowledged locations with our experts in the field. You can see the quality of our product will make friends, and you will notice the quality of our service as we guide you through the many and surroundings. different ways of buying your home. It's a customer journey website to keep you that has taken 85 years to perfect.

We know the importance of workmanship and job satisfaction. We look after our teams, we train and employ the best people and we reward safe and careful practice.

Keeping you involved

First you'll meet your Development help you need in choosing and buying your home. Then When you become a your Site Manager, who will supervise the build of your home and answer your questions along the way.

> pre-plaster meeting construction of your you'll get to see, first hand, the attention to detail, care and craftsmanship involved.

Wherever practical, we ask you to choose your own kitchen and bathroom including your own tiles, worktops, appliances and other options. Your home becomes personal to you long before we've finished

A Better Place

developments. Places where people enjoy family life and take pride in their neighbourhoods We provide a unique mymillerhome.com up to date on the build progress of your home and to help you get to know the area, your neighbours and live more sustainably once you've moved in.

For your future

For us, success is building exceptional homes, in sustainable communities. And that's how we've built a business that goes from strength to strength.







As a popular tourist destination, Stratford upon Avon offers a vast choice of entertainment. In addition to the renowned Royal Shakespeare Company, the town has a variety of theatres and venues presenting an eclectic choice of live entertainment. There are also several musical societies and two cinemas.

Health and fitness amenities include a Bannatyne Health Club and Spa a short walk from the development, the Stratford Leisure Centre with its 33m swimming pool, and Stratford Sports Club where activities range from cricket and hockey to athletics and snooker. There are three local golf clubs and a celebrated racecourse, and the vast expanse of the beautiful Cotswold Hills lies to the south.









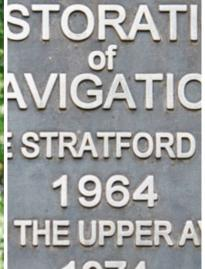








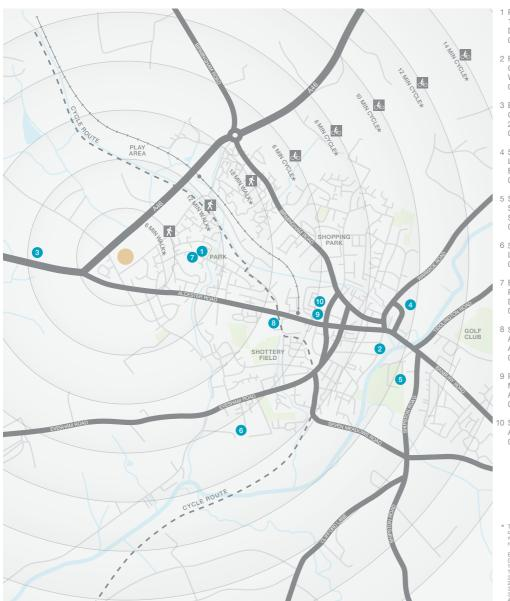




When you leave the car at home and explore the local area by foot or bicycle, you get to know it so much better. And by using local shops and services, you'll help to keep the neighbourhood vibrant and prosperous. Every place has its own personality, and once you move in you'll soon find your favourite walks, and the shops you like best. As a starting point this map shows some of the most useful features and services within a short stroll or bike ride.

Bishopton Primary School, a fiveminute walk away, is a popular and highly-regarded school, and Stratford-several GP surgeries upon-Avon High School, which achieved Academy status in 2011, sits alongside spacious playing fields near the town centre. Both schools are

accredited as 'Good' by Ofsted. Rother House Medical Centre, the nearest of operates extended hours on some days for commuters, and Stratford Hospital's minor injuries unit is around one and a half miles from the development.



- 1 Post Office 140-144 Drayton Avenue 01789 292 419
- 2 Royal Shakespeare Company, Waterside 01789 331 111
- 3 Bannatyne Health Club and Spa, 294 Alcester Road 01789 299 666
- 4 Stratford Leisure Centre, Bridgeway 01789 268 826
- Stratford-upon-Avon Sports Club, Swans Nest Lane 01789 296 629
- 6 Stratford Racecourse Luddington Road 01789 267 949
- 7 Bishopton Primary School, Drayton Avenue 01789 205 058
- 8 Stratford-upon-Avon School, Alcester Road 01789 268 051
- 9 Rother House Medical Centre, Alcester Road 01789 269 386
- 0 Stratford Hospital Arden Street 01789 205 831



How to find us

For development opening times please see millerhomes.co.uk or call 03301 732 925

From M40 **Junction 15**

signs for Stratford via the A46 through the roundabouts. Around a mile and a half after leaving the motorway, at the roundabout follow tourist signs for Anne Hathaway's the second exit, for Bishopton. After seven Road for one and hundred yards, at the roundabout take the second exit and the development is on the right.

Sat Nav: CV37 9QY

From Stratford Town Centre and the East

From junction 15, follow From Bridge Foot, bear left into Bridge Street. At the end of the dual carriageway take the second roundabout exit into Wood Street and carry on into Alcester Road, passing the turreted clock left. Stay on Alcester a half miles, through one roundabout, then opposite the Texaco garage turn right into The Ridgeway. Take the next right, and the development is on the left.

Cottage. Four miles on, tower then the Old at the roundabout take Thatch Tavern on the







a better place





Although every care has been taken to ensure the accuracy of all the information given, the contents do not form part of any contract, or constitute a representation or warranty, and, as such, should be treated as a guide only. Interested parties should check with the Development Sales Manager and confirm all details with their solicitor. The developer reserves the right to amend the specification, as necessary, without prior notice, but to an equal or higher standard. Please note that items specified in literature and showhomes may depict appliances, fittings and decorative finishes that do not form part of the standard specification. The project is a new development which is currently $under\ construction.\ Measurements\ provided\ have\ not\ been\ surveyed\ on\text{-}site.\ The\ measurements\ have\ been\ taken$ from architect's plans, and, as such, may be subject to variation during the course of construction. Not all the units described have been completed at the time of going to print and measurements and dimensions should be checked with the Development Sales Manager and confirmed with solicitors.





Trinity Fields Bishopton, Stratford upon Avon

millerhomes

02 Living in Bishopton

06 Welcome Home

08 Floorplans

36 The Miller Difference

38 Useful Contacts

40 How to Find Us

A new home. The start of a whole new chapter for you and your family. And for us, the part of our job where bricks and mortar becomes a place filled with activity and dreams and fun and love. We put a huge amount of care into the houses we build, but the story's not finished until we match them up with the right people. So, once you've chosen a Miller home, we'll do everything we can to make the rest of the process easy, even enjoyable. From the moment you make your decision until you've settled happily in, we'll be there to help.





Plot Information N Hopwas/Colton See Page 08 Loxley See Page 10 Upton See Page 12 Bamford See Page 14 Clifton See Page 16 Bayton See Page 18 Astley See Page 20 Elmley See Page 22

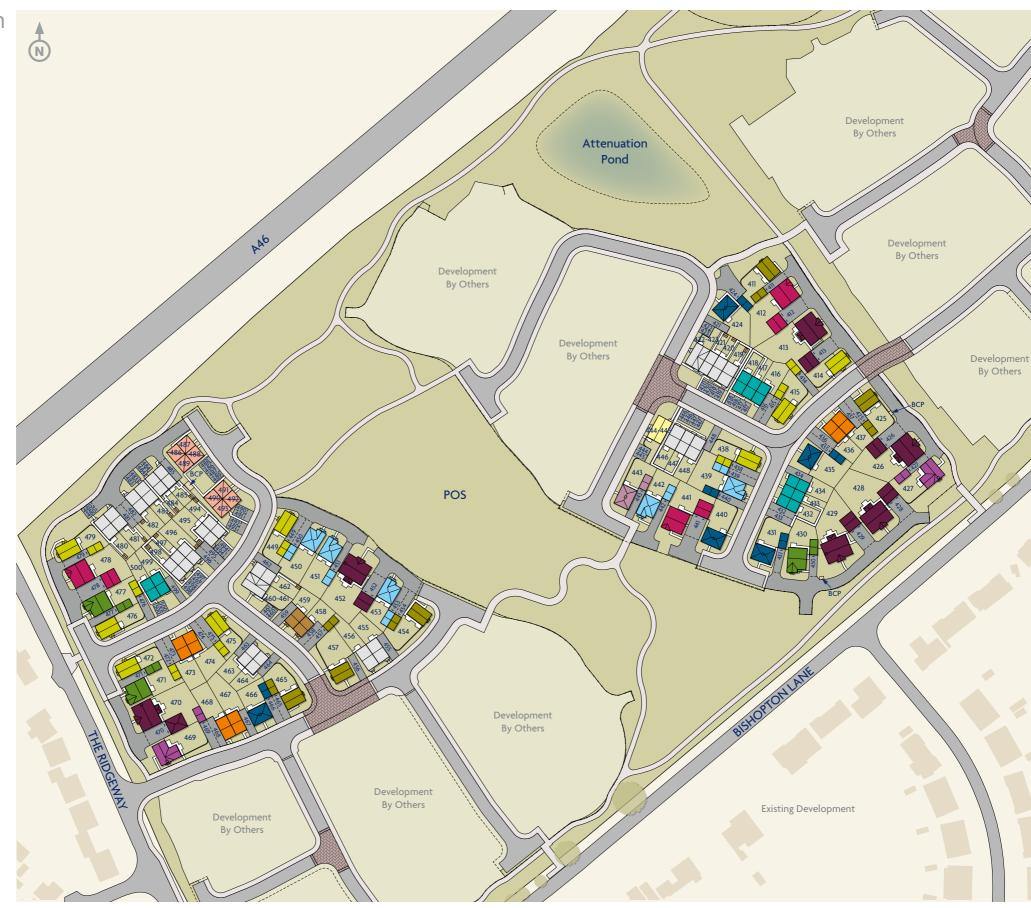
The artist's impressions (computer-generated graphics) have been prepared for illustrative purposes and are indicative only. They do not form part of any contract, or constitute a representation or warranty. External appearance may be subject to variation upon completion of the project Please note that the site plan is not drawn to scale.

Broadway

See Page 24

Pebworth See Page 26 Witley See Page 28 Hampton See Page 30

Astwood See Page 32 Wolverley See Page 34 Affordable Housing

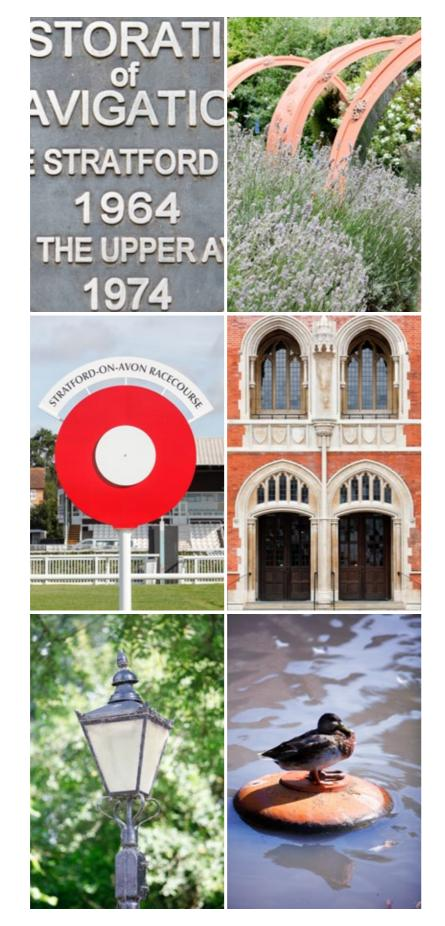



Quality of life is Trinity Fields is less __ Just half a mile away, _ As a popular than five minutes there is a post office tourist destination, drive from the A46 and a convenience Stratford upon Avon and around 50 store stocking most offers a vast choice minutes from the everyday items. of entertainment. centre of Birmingham, The Morrisons In addition to the pick up a pint of with frequent local supermarket around renowned Royal buses from The a mile away includes Shakespeare Ridgeway into a pharmacy, and a Company, the like finding the right Stratford town little further on there town has a variety school or having a centre. Stratfordis a Tesco Superstore of theatres and upon-Avon Parkway and a retail park, with venues presenting you need to know that the community station, offering Argos, Next, M&S of live entertainment. and Asda interspersed There are also direct trains to you're moving to Birmingham and will support you and your family, London Marylebone, with restaurants and several musical walk away, and there Avon is a delightful two cinemas. is a Park and Ride and varied shopping facility beside the environment, with some useful station with electric many specialist food car charging points retailers, fashion and a shuttle bus stores and bookshops the development, farmers' market is is part of National held in the town's Cycle Route 5 and offers a pleasant route into town or out to the

Health and fitness amenities include a Bannatyne Health Club and Spa a short walk from the development, the Stratford Leisure Centre with its 33m swimming pool, and Stratford Sports Club where activities range from cricket and hockey to athletics and snooker. There are three local golf clubs and a celebrated racecourse, and the vast expanse of the beautiful Cotswold Hills lies to the south.

Bishopton Primary School, a fiveminute walk away, is a popular and highly-regarded school, and Stratfordupon-Avon High School, which achieved Academy status in 2011, sits alongside spacious playing fields near the town centre. Both schools are accredited as 'Good' by Ofsted.

Rother House Medical Centre, the nearest of several GP surgeries operates extended hours on some days for commuters, and Stratford Hospital's minor injuries unit is around one and a half miles from the development.





Welcome home

This beautifully landscaped new neighbourhood, featuring an outstanding selection of energy efficient one, two, three, four and five bedroom homes arranged around expansive open wooded spaces and water features, brings an exciting flagship residential development into an exceptional location. With their peaceful setting and wide horizons, these inviting homes are just half an hour's walk from the picturesque, historic centre of Stratford upon Avon and close to excellent road and rail links.

Welcome to Trinity Fields.

The artist's impressions (computergenerated graphics) have been prepared for illustrative purposes an are indicative only. They do not form part of any contract, or constitute a representation or warranty. External appearance may be subject to variat upon completion of the project.



Hopwas/ Colton

Hopwas

The open-plan arrangement of this inviting apartment, with its expertly organised kitchen area lit by dual aspect windows that fill the space with natural light, is the perfect blend of contemporary style and maximum utility.

Ground Floor

Kitchen/Living 5.75m x 3.02m 18'11" x 9'11"

Principal Bedroom 4.14m x 3.69m 13'7" x 12'2"

Bathroom 2.16m x 1.88m 7'1" x 6'2"

The living room and kitchen incorporate dual aspect windows, transforming the interior of this comfortable apartment into a bright, convivial space. The crisp, subtly L-shaped open plan living area offers both visual appeal and great convenience, perfect for the modern lifestyle.

Colton

First Floor

Kitchen/Living 5.75m x 4.16m 18'11" x 13'8"

Principal Bedroom 4.14m x 3.75m 13'7" x 12'4"

Bathroom 1.96m x 2.16m 6'5" x 7'1"

Floor Space

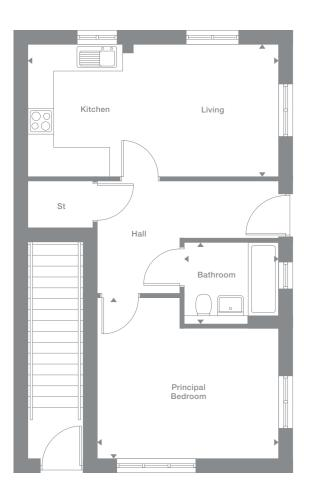
Hopwas 498 sq ft

> Colton 571 sq ft

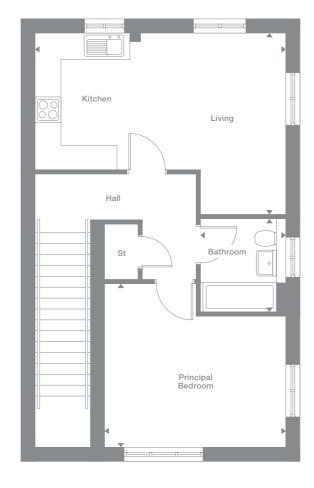
> > Plots may be a mirror image of the floor plans. Please see Development Sales Manager for details



Ground Floor



First Floor



Photography represents typical Miller Homes' interiors and exteriors. All plans in this brochure are not drawn to scale and are for illustrative purposes only. Consequently, they do not form part of any contract. Room layouts are provisional and may be subject to alteration. Please refer to the 'Important Notice' section at the back of this brochure for more information.

* Plots are a mirror image of plans shown above

Trinity Fields

09

Loxley

Overview

Designed to optimise comfort and convenience without any compromise in style, the dual aspect, open plan living area presents a welcoming and supremely practical setting for relaxing and entertaining. Upstairs, twin windows fill the bedroom with natural light, and the landing incorporates useful cupboard space.

Ground Floor

Living/Kitchen 5.05m x 5.05m 16'5" x 16'5"

WC 1.09m x 1.68m 3'7" x 5'6"

First Floor

Principal Bedroom 5.05m x 2.80m 16'5" x 9'2"

Bathroom 1.90m x 2.15m 6'3" x 7'0"

Floor Space

560 sq ft

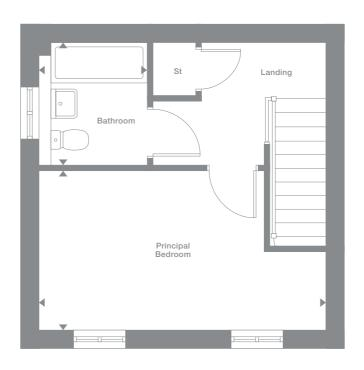


Plots may be a mirror image of the floor plans. Please see Development Sales Manager for details

Ground Floor



First Floor





Upton

Overview

The hall leads into an expertly designed kitchen and a welcoming, comfortable living and dining room enhanced by feature french doors, adding a focal point as well as bringing flexibility to the dining arrangements on summer evenings. The principal bedroom incorporates useful storage space.

Ground Floor

Living/Dining 4.39m x 3.31m 14'5" x 10'11"

Kitchen 1.91m x 3.54m 6'3" x 11'7"

WC 0.99m x 1.45m 3'3" x 4'9"

First Floor Principal Bedroom 4.39m x 3.43m 14'5" x 11'3"

Bedroom 2 2.28m x 3.42m 7'6" x 11'3"

Bathroom

2.01m x 1.90m 67" x 6'3"

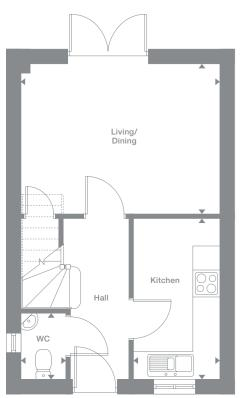
Floor Space

657 sq ft

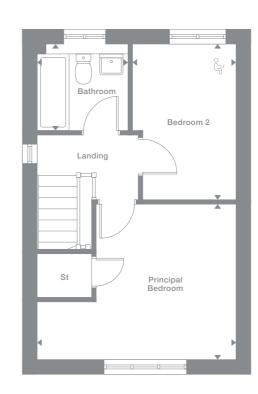


Plots may be a mirror image of the floor plans. Please see Development Sales Manager for details

Ground Floor



First Floor



Office space area

Photography represents typical Miller Homes' interiors and exteriors. All plans in this brochure are not drawn to scale and are for illustrative purposes only. Consequently, they do not form part of any contract. Room layouts are provisional and may be subject to alteration. Please refer to the "Important Notice" section at the back of this brochure for more information.

* Plots are a mirror image of plans shown above

13

Bamford

Overview

As well as bringing a bright, inspiring ambience to the space, the french doors of the living and dining room help to accentuate the benefits of the garden. The second bedroom, with its twin windows and built-in cupboard, provides a comfortable private retreat.

Ground Floor

Living/Dining 4.07m x 3.84m 13'4" x 12'7"

Kitchen 1.93m x 3.34m 6'4" x 11'0"

WC 1.93m x 1.05m 6'4" x 3'5"

First Floor Principal Bedroom 4.07m x 3.04m 13'4" x 10'0"

Bedroom 2 4.07m x 3.03m

13'4" x 9'11"

Bathroom 1.89m x 2.16m 6'3" x 7'1"

Floor Space

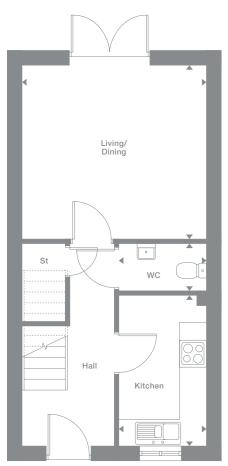
737 sq ft



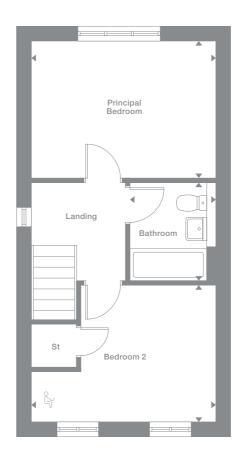
15

Plots may be a mirror image of the floor plans. Please see Development Sales Manager for details

Ground Floor



First Floor



Office space area

Clifton

Overview

The subtly L-shaped geometry of the living and dining room presents endless opportunities for creative arrangements, with the french doors adding an attractive focal point. The principal bedroom, with its en-suite shower room and thoughtfully provided cupboard, adds a note of luxury.

Ground Floor

Living 4.51m x 3.11m 14'10" x 10'3"

Dining 3.50m x 2.00m

11'6" x 6'7" **Kitchen**2.29m x 3.21m

7'6" x 10'6" WC

0.94m x 2.06m 3'1" x 6'9"

Bedroom 3 2.05m x 2.22m 6'9" x 7'4"

Bathroom 2.36m x 1.70m 7'9" x 5'7"

First Floor

2.82m x 3.21m

1.59m x 2.06m

9'3" x 10'6"

En-Suite

5'3" x 6'9"

Bedroom 2

7'9" x 10'11"

2.36m x 3.32m

Principal Bedroom

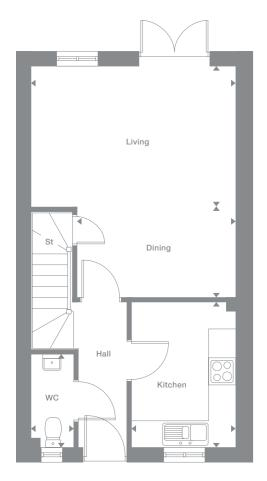
Floor Space

819 sq ft

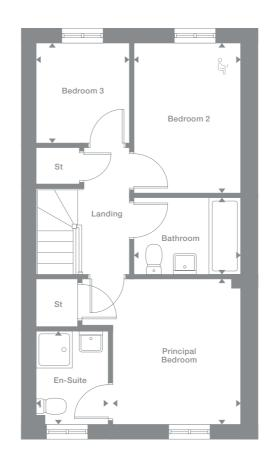


Plots may be a mirror image of the floor plans. Please see Development Sales Manager for details

Ground Floor



First Floor



Office space area

Bayton

Overview

The breathtaking triple aspect lounge with its bay window and french doors complements a dual aspect dining kitchen with a second set of french doors, creating a magnificent setting for entertaining. Upstairs, a gallery landing leads to three bedrooms, one of them en-suite.

Ground Floor

Lounge 3.67m x 5.45m 12'1" x 17'11"

Dining 2.55m x 2.99m 8'5" x 9'10"

Kitchen 2.55m x 2.45m 8'5" x 8'1"

WC

1.59m x 0.94m 5'3" x 3'1"

r First Floor

Principal Bedroom 3.13m x 3.44m 10'4" x 11'3"

En-Suite

1.93m x 1.69m 6'4" x 5'7"

Bedroom 2

1

2.59m x 2.86m 8'6" x 9'5" Bedroom 3

2.59m x 1.85m 8'6" x 6'1"

Bathroom 2.04m x 1.91m 6'9" x 6'3"

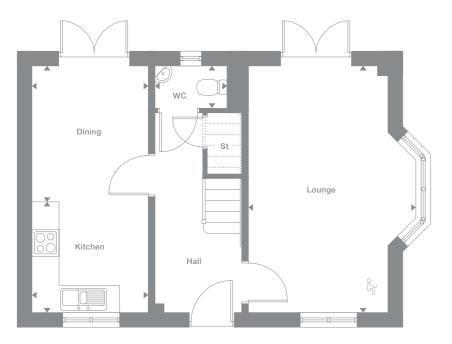
Floor Space

933 sq ft

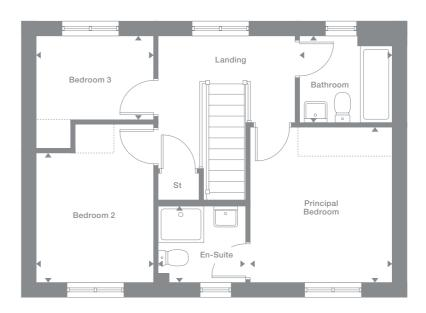


Plots may be a mirror image of the floor plans. Please see Development Sales Manager for details

Ground Floor



First Floor



Astley

Overview

A dual-aspect lounge, with its feature bay window, shares the ground floor with a superb dual aspect family kitchen, with french doors making the dining area special and a separate laundry room to help with household management. One of the three bedrooms is en-suite.

Ground Floor

Lounge 3.67m x 5.54m 12'1" x 18'2"

Kitchen

En-Suite 2.93m x 2.43m 1.77m x 2.06m 9'8" x 8'0" 5'10" x 6'9"

Dining 2.93m x 3.11m 9'8" x 10'3"

Bedroom 2 2.99m x 3.31m 9'10" x 10'11"

First Floor

3.40m x 3.12m

11'2" x 10'3"

Principal Bedroom

Laundry 2.04m x 1.92m 6'8" x 6'4"

Bedroom 3 2.60m x 2.33m

WC 1.02m x 1.43m 3'4" x 4'8"

8'6" x 7'8"

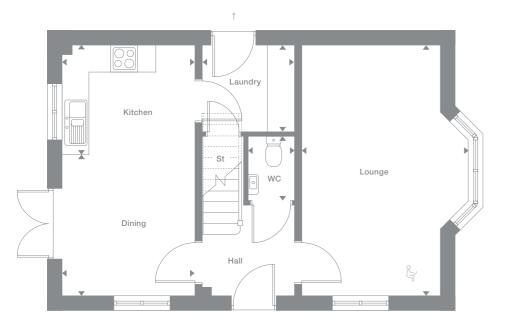
Bathroom 1.90m x 2.09m 6'3" x 6'10"

Floor Space 1,009 sq ft

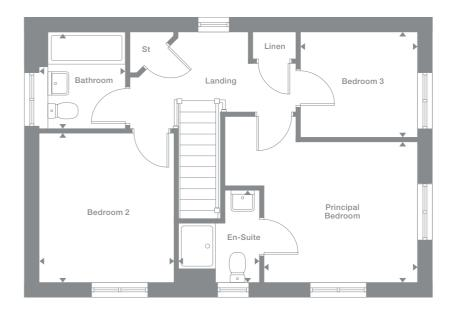


Plots may be a mirror image of the floor plans. Please see Development Sales Manager for details

Ground Floor



First Floor



21

Elmley

Overview With stylish french doors, the dual aspect lounge provides an inspiring, light-filled backdrop to family life. The dining kitchen features a separate laundry room, and the en-suite principal bedroom is accessed via a bright landing.

Lounge 2.95m x 5.95m 9'8" x 19'7"

Dining 2.87m x 3.52m

Kitchen 2.87m x 2.43m 9'5" x 8'0"

9'5" x 11'7"

Laundry 2.00m x 1.79m 67" x 511"

WC 1.81m x 0.85m 5'11" x 2'9"

Ground Floor

First Floor Principal Bedroom 2.99m x 3.60m 9'10" x 11'10"

En-Suite

2.23m x 2.03m 7'4" x 6'8"

Bedroom 2 2.64m x 2.81m 8'8" x 9'3"

Bedroom 3 2.90m x 3.05m

Bathroom

9'6" x 10'0"

1.92m x 2.26m 6'4" x 7'5"

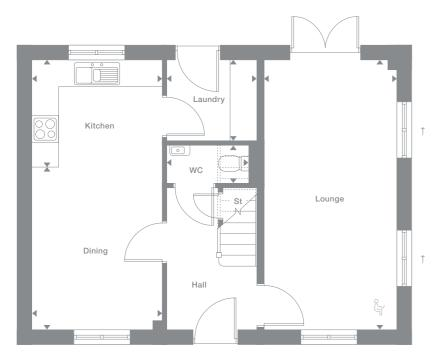
Floor Space 1,034 sq ft

† Windows to Plots 431 and 440 only

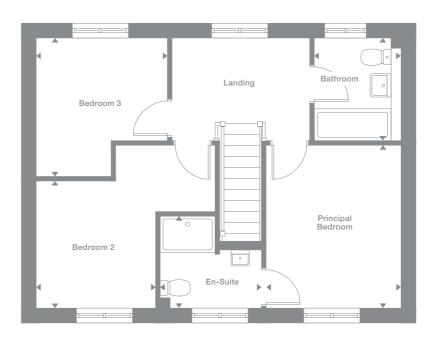
Plots may be a mirror image of the floor plans. Please see Development Sales Manager for details



Ground Floor



First Floor



Office space area

Broadway

Overview Both the lounge and the dining kitchen are dual aspect, with triple windows in the lounge and french doors in the dining area creating a wonderfully light, natural ambience. The practical features include a separate laundry room and an en-suite principal bedroom.

Ground Floor

Lounge 2.95m x 5.95m 9'8" x 19'7"

Dining 2.87m x 3.22m

En-Suite 2.23m x 2.03m 7'4" x 6'8"

First Floor

2.99m x 3.60m

9'10" x 11'10"

Principal Bedroom

Kitchen 2.87m x 2.73m

9'5" x 10'7"

Bedroom 2 2.64m x 2.81m 9'5" x 8'11" 8'8" x 9'3"

Laundry 2.00m x 1.79m 6'7" x 5'11"

Bedroom 3 2.90m x 3.05m 9'6" x 10'0"

WC 1.81m x 0.85m 5′11" x 2′9"

Bathroom 1.92m x 2.26m 6'4" x 7'5"

Floor Space 1,034 sq ft

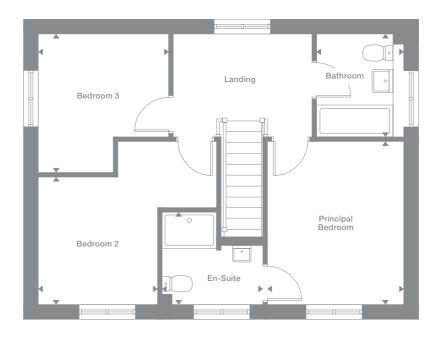


Plots may be a mirror image of the floor plans. Please see Development Sales Manager for details

Ground Floor



First Floor



Office space area

Pebworth

Overview

French doors in both the lounge and the striking kitchen, dining and family room add a fascinating dynamic to the accommodation, integrating the garden into the living area while bringing an airy, bright appeal to both rooms. The en-suite principal bedroom adds style to comfort.

Lounge 3.15m x 4.05m 10'4" x 13'3"

Family

3.26m x 1.98m 10'8" x 6'6"

Dining

3.26m x 1.98m 10'8" x 6'6"

Kitchen 3.26m x 3.26m 10'8" x 10'8"

WC 1.18m x 1.92m 3'11" x 6'4"

Ground Floor

First Floor Principal Bedroom 3.45m x 3.75m 11'4" x 12'4"

En-Suite

3.01m x 1.71m 9'11" x 5'8"

Bedroom 2

3.45m x 3.38m 11'4" x 11'1"

Bedroom 3 3.61m x 3.09m 11'10" x 10'2"

Bathroom 1.90m x 2.24m 6'3" x 7'4"

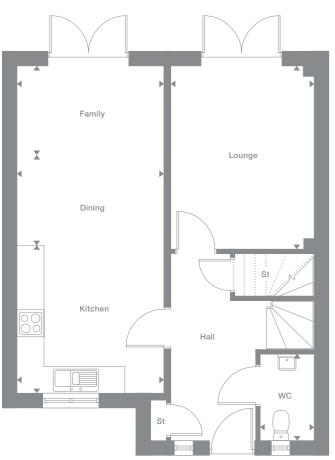
Floor Space

1,102 sq ft

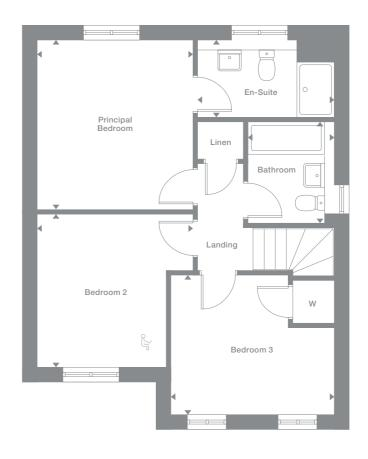


Plots may be a mirror image of the floor plans. Please see Development Sales Manager for details

Ground Floor



First Floor





Office space area

Witley

Overview

All three ground floor rooms are dual aspect, with french doors in both the lounge and the family kitchen and a charming, traditional bay window in the formal dining room. One of the four bedrooms is dual aspect, and the principal bedroom is en-suite.

Ground Floor

Lounge 3.26m x 5.27m 10'9" x 17'4"

Dining

3.28m _{max} x 4.13m 10'9" x 13'7"

Kitchen/Family 4.64m x 4.35m 15'3" x 14'4"

WC 0.93m x 1.93m 31" x 6'4"

First Floor

Principal Bedroom 4.64m x 2.71m 15'3" x 8'11"

En-Suite

2.47m x 1.24m 8'1" x 4'1"

Bedroom 2 4.75m x 2.64m 15'7" x 8'8"

Bedroom 3 3.49m x 2.88m 11'6" x 9'6"

Bedroom 4 2.33m x 2.29m 7'8" x 7'6"

Bathroom 2.69m x 1.70m 8'10" x 5'7"

Floor Space

1,290 sq ft



Plots may be a mirror image of the floor plans. Please see Development Sales Manager for details

Ground Floor



First Floor



Office space area

Hampton

Overview
Distinguished by a stylish bay window, the classic lounge counterpoints a superb kitchen where french doors enhance the dining area to add special pleasure to mealtimes. There is a private study and a laundry, and the gallery landing leads to four bedrooms, one of them en-suite.

Ground Floor

Lounge 3.65m x 5.13m 12'0" x 16'10"

Kitchen 3.81m x 2.99m

En-Suite 1.61m x 2.07m 12'6" x 9'10" 5'4" x 6'10"

Laundry

Bedroom 2 2.08m x 1.66m 3.79m x 2.75m 6'10" x 5'5" 12'5" x 9'1"

Dining 3.33m x 3.88m

Bedroom 3 3.26m x 2.74m 10'8" x 9'0"

First Floor

3.65m x 4.60m

12'0" x 15'01"

Principal Bedroom

10'11" x 12'9" Study 2.08m x 2.06m 6'10" x 6'9"

Bedroom 4 2.08m x 3.14m 6'10" x 10'4"

WC

Bathroom 2.08m x 1.08m 2.72m x 2.04m 6'10" x 3'07" 8'11" x 6'8"

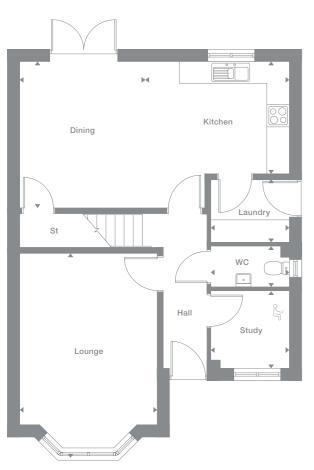
Floor Space

1,381 sq ft

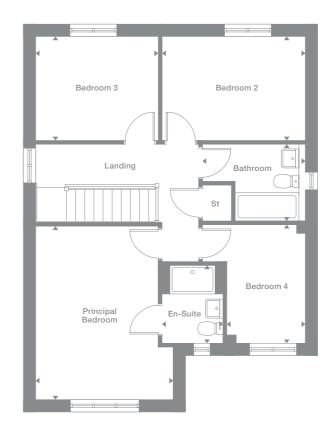


Plots may be a mirror image of the floor plans. Please see Development Sales Manager for details

Ground Floor



First Floor

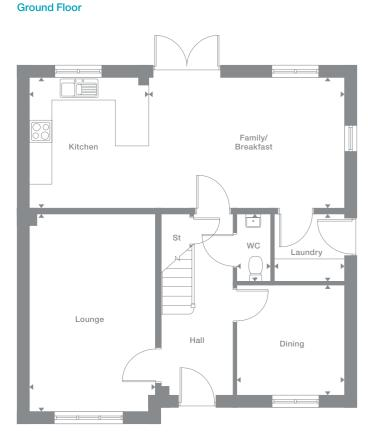


Office space area

Astwood

Overview

The elegant lounge and formal dining room complement a striking, broad family kitchen and breakfast room with feature french doors, creating a flexible, natural social space. With a dedicated laundry and four bedrooms, two of them en-suite, this is a immensely flexible and impressive home.



Ground Floor

Lounge 3.35m x 5.22m 11'0" x 17'2"

Kitchen 3.18m x 3.47m

En-Suite 1.69m x 2.09m 10'5" x 11'5" 5'7" x 6'10"

Family/Breakfast 5.16m x 3.47m 16'11" x 11'5"

Bedroom 2 3.40m x 3.21m 11'2" x 10'7"

First Floor

3.82m x 4.47m

12'7" x 14'8"

Principal Bedroom

Laundry 1.86m x 1.78m 6'1" x 5'10"

En-Suite 2 2.37m x 1.81m 7'9" x 5'11"

Dining 2.85m x 2.90m 9'4" x 9'6"

Bedroom 3 2.72m x 3.83m 8'11" x 12'7"

WC 0.90m x 1.78m 2'11" x 5'10"

Bedroom 4 2.53m x 3.63m 8'4" x 11'11"

Bathroom 2.91m x 2.00m 9'7" x 6'7"

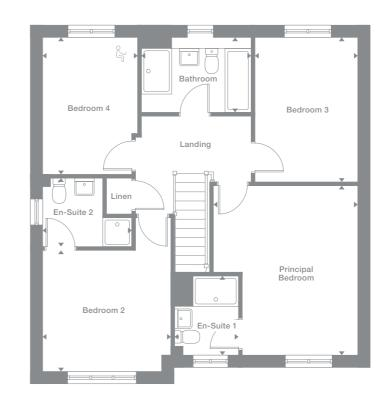
Floor Space

1,541 sq ft



Plots may be a mirror image of the floor plans. Please see Development Sales Manager for details

First Floor





Office space area

Photography represents typical Miller Homes' interiors and exteriors. All plans in this brochure are not drawn to scale and are for illustrative purposes only. Consequently, they do not form part of any contract. Room layouts are provisional and may be subject to alteration. Please refer to the 'Important Notice' section at the back of this brochure for more information.

32

Wolverley

Ground Floor

Kitchen

Study

Laundry

WC

Trinity Fields

Overview A magnificent hall leads into a lounge where double doors open on to a dining room. The family kitchen incorporates a delightful conservatorylike breakfast area. Two bedrooms are en-suite, and the principal suite includes a sumptuous dressing area. This is an exceptional home.

Family/ Breakfast

Hall

St

Lounge 3.56m x 5.31m 11'8" x 17'5"

Dining 3.56m x 2.66m 11'8" x 8'9"

Family/Breakfast 2.71m x 5.62m 8'11" x 18'6"

Kitchen 3.96m x 3.71m 13'0" x 12'2"

Laundry 2.33m x 1.68m 7'8" x 5'6"

Study 3.52m x 2.42m 11'7" x 7'11"

WC 1.09m x 1.68m 3'7" x 5'6"

Dining

Lounge

Bedroom 5 2.690m x 2.680m 8'10" x 8'10"

Bathroom 8'5" x 7'8"



Principal Bedroom 3.64m x 4.04m 11'11" x 13'3"

> Dressing 2.44m x 2.25m 8'0" x 7'5"

First Floor

En-Suite 1 2.44m x 1.58m 8'0" x 5'2"

Bedroom 2 3.52m x 2.68m 11'7" x 8'10"

En-Suite 2 1.43m x 2.68m 4'8" x 8'10"

Bedroom 3 3.59m x 2.85m 11'9" x 9'4"

Bedroom 4 2.97m x 3.19m 9'9" x 10'6"

2.56m x 2.34m



1,885 sq ft



Plots may be a mirror image of the floor plans. Please see Development Sales Manager for details for details

First Floor



Office space area

Photography represents typical Miller Homes' interiors and exteriors. All plans in this brochure are not drawn to scale and are for illustrative purposes only. Consequently, they do not form part of any contract. Room layouts are provisional and may be subject to alteration. Please refer to the 'Important Notice' section at the back of this brochure for more information.

Trinity Fields

The Miller Difference

The Miller Difference Every home we build is the start of an adventure. For more than 85 years we've watched people stamp their individual personalities on the homes we build. What we create is your ready to be shaped starting point. Our job is to make sure it's the best one possible.

Shaped around you

For more than three generations, we've been listening to our customers. We know what you expect: the highest quality materials, the most skilled workmanship, around your lifestyle.

Figures and statistics matter. We have, for example, a five star rating for Customer Satisfaction, the best possible, from the Home Builders Federation.

Built on trust

Even more important, though, is the feedback we get from our customers. After we've been with them on the journey from their first enquiry to settling into their new home, well over 90% say they would recommend us. That's the real measure of the trust they place

Helping where we can

You might already have a clear picture of life in your new home. Or it might be a blank canvas. Either way, getting there is an exciting journey of discovery. And we're here to help.

From the first time you contact us, whether by phone, video call or a tour of a show home, we'll be listening carefully. Only you know what you want, but we'll be working with you to achieve it.

And we'll still be on hand, ready to help, long after you move in, quietly sharing your pride and satisfaction

Pushing up standards A smooth From beautiful

locations and superb architectural design to meticulous construction same high standards. work and exceptional finishes, our expertise is through your choices, widely acknowledged. Our award-winning developments embrace state-of-the art technologies and green thinking, but we never lose sight of the importance of craftsmanship. Every step is subject to rigorous Quality Assurance checks, and we reward our highly

trained teams for safe

and careful practice.

customer journey

Our award-winning service reflects the As we guide you decades of experience inform every step. So you can relax and enjoy the journey, knowing you have all the information you need.

With you every step of the way

quickly be moulded to After meeting your Development Sales your personal choices. Manager, who will help So will our service. you choose and buy Once you tell us how your new home, you'll you want to keep in be introduced to your touch, whether by Site Manager, who phone, text, email, will be responsible our custom designed for every aspect of app or via our website, the building work. that's how we'll keep They'll both be happy you regularly updated to answer any and informed. You'll questions you have. be able to access all the records of

Fully involved

meetings, and see

what happens next.

Even before you move Your new home will in, there's the excitement of planning your interior. Choosing tiles and worktops, making decisions about appliances. We'll help wherever we can. Our Visualiser, for example, can help you make selections online then see them for real in the Sales Centre. Already, it's becoming your own, personal, space.

Make it your own

By creating sustainable homes, in sustainable communities, we're helping to build a sustainable future for everyone. Including ourselves.

A place to grow

success is seeing

reflection of the

people who live

For us, the mark of

every home become

unique, an individual

there, and watching

it become part of a

thriving community.

At a safe time during building, we'll invite you to visit your new home for a Progress Meeting where you can see the craftsmanship and attention to detail for yourself before it's covered up by fittings and finishes.



your home









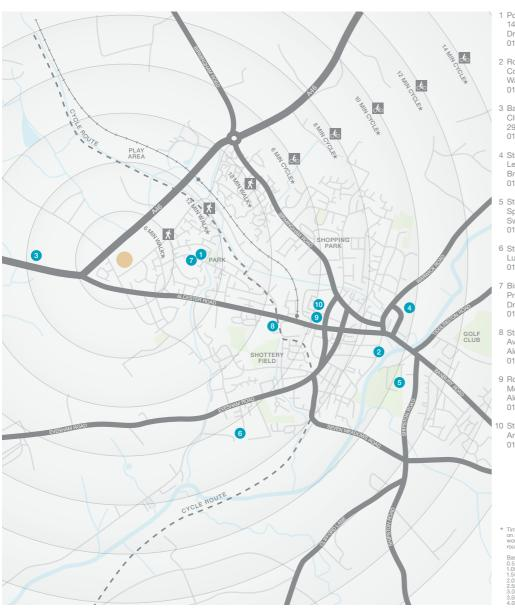







Useful Contacts

When you leave the car at home and explore the local area by foot or bicycle, you get to know it so much better. And by using local shops and services, you'll help to keep the neighbourhood vibrant and prosperous. Every place has its own personality, and once you move in you'll soon find your favourite walks, and the shops you like best. As a starting point this map shows some of the most useful features and services within a short stroll or bike ride.



- 1 Post Office 140-144 Drayton Avenue 01789 292 419
- 2 Royal Shakespeare Company, Waterside 01789 331 111
- 3 Bannatyne Health Club and Spa, 294 Alcester Road 01789 299 666
- 4 Stratford Leisure Centre, Bridgeway 01789 268 826
- 5 Stratford-upon-Avon Sports Club, Swans Nest Lane 01789 296 629
- 6 Stratford Racecourse Luddington Road 01789 267 949
- 7 Bishopton Primary School, Drayton Avenue 01789 205 058
- 8 Stratford-upon-Avon School, Alcester Road 01789 268 051
- 9 Rother House Medical Centre, Alcester Road 01789 269 386
- 10 Stratford Hospital Arden Street 01789 205 831
- on approximate distances and would be dependent on the route taken.
- Based on: 0.5km = 5 to 7 mins walk 1.0km = 10 to 14 mins walk 1.5km = 15 to 21 mins walk 2.0km = 5 to 8 mins cycl 2.5km = 6 to 10 mins cyc 3.0km = 7 to 12 mins cyc



For development opening times please see millerhomes.co.uk or call 03301 732 925

From M40 Junction 15

From junction 15, follow signs for Stratford via the A46 through the roundabouts. Around a mile and a half after leaving the motorway, at the roundabout follow tourist signs for Anne Hathaway's Cottage. Four miles on, at the roundabout take the second exit, for Bishopton. After seven hundred yards, at the roundabout take the second exit and the development is on the right.

From Stratford Town Centre and the East

From Bridge Foot, bear left into Bridge Street. At the end of the dual carriageway take the second roundabout exit into Wood Street and carry on into Alcester Road, passing the turreted clock tower then the Old Thatch Tavern on the left. Stay on Alcester Road for one and a half miles, through one roundabout, then opposite the Texaco garage turn right into The Ridgeway. Take the next right, and the development is on the left.

Sat Nav: CV37 9QY

a better place*

The homes we build

are the foundations

generations to come.

We work in harmony

preserving it wherever

customers, colleagues

communities that

will flourish for

with the natural

environment,

protecting and

we can. With our

and partners, we

strive to promote


better practices and

ways of living. We're

playing our part in making the world

A Better Place.

of sustainable







Important Notice:

Although every care has been taken to ensure the accuracy of all the information given, the contents do not form part of any contract, or constitute a representation or warranty, and, as such, should be treated as a guide only. Interested parties should check with the Development Sales Manager and confirm all details with their solicitor. The developer reserves the right to amend the specification, as necessary, without prior notice, but to an equal or higher standard. Please note that items specified in literature and showhomes may depict appliances, fittings and decorative finishes that do not form part of the standard specification. The project is a new development which is currently under construction. Measurements provided have not been surveyed on-site. The measurements have been taken from architect's plans, and, as such, may be subject to variation during the course of construction. Not all the units described have been completed at the time of going to print and measurements and dimensions should be checked with the Development Sales Manager and confirmed with solicitors.

We're enormously proud of the homes we build, combining traditional craftsmanship with new ideas like low carbon technologies. The big difference is that we don't stop caring once we've finished the building, or when we've sold the house, or even once you've moved in. We're there when you need us, until you're settled, satisfied and inviting your friends round.



Development Opening Times

Please see millerhomes.co.uk for development opening times or call 03301 732 925

Sat Nav: CV37 9QY

This brochure is printed on GaleriArt and contains material sourced from responsibly managed forests. It's certified by the Forest Stewardship Council, an organisation dedicated to promoting responsible forest management and manufacture of wood products, like paper. It's a small thing, we know, but enough small things make a big difference. Please recycle this brochure and help make that difference.

millerhomes.co.uk

millerhomes