The Cedars Birtley







The Cedars Birtley

A new collection of 3 & 4 bedroom homes in the thriving community of Birtley.

Beneath the gaze of the Angel of the North, internationally recognised as a symbol of the North East's industrial heritage, a new way of living is evolving in homes designed to suit a modern lifestyle.

The Cedars is a fabulous new development of three and four bedroom contemporary homes on the edge of Birtley. With easy access to the A1(M) and A19, these spacious, light and airy properties are ideally situated for commuting to Gateshead, Newcastle, Sunderland and Durham.

On the doorstep are the Birtley East Primary School and Lord Lawson of Beamish Academy – both of which boast 'good' Ofsted ratings – and a wide range of shopping options, from convenience stores to supermarkets and the Intu MetroCentre.

With the vibrant Tyne Quayside, stunning North East coastline and rolling hills of Durham all within easy reach, The Cedars offers buyers the opportunity to really make the most of life.

The Cedars

Birtley DH3 1FE | **0191 359 2519**







The CedarsBirtley

Development layout

4 bedroom home

- The Birch
- The Hickory
- The Beech
- The Hemlock

3 bedroom home

- The Elm (Detached)
- The Elm (Corner Turner)

*Shared Ownership

2 & 3 bedroom homes

garage entrancev visitor parkingembankment slope

•

bollard storage shed

Not to scale. Trees and landscaping are indicative only and may alter during construction. The trees, shrubs and gardens shown are illustrative only. Finishes and materials may vary from those shown here. Please see our sales consultant for further details.



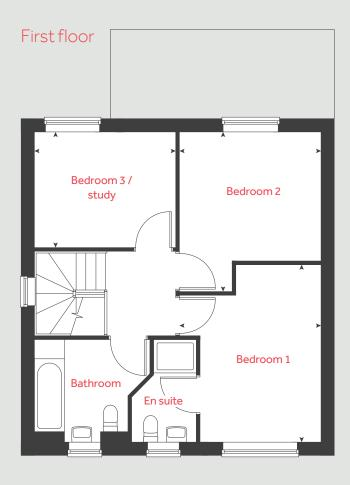
Semi-Detached

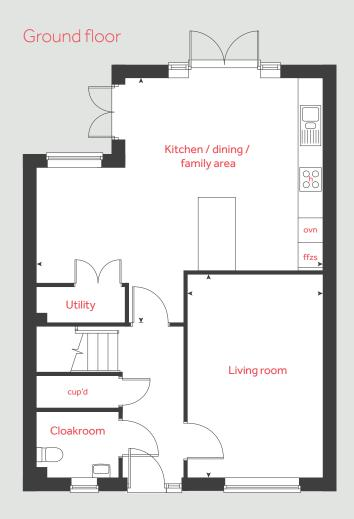
3 bedroom home

The Cedars

Birtley DH3 1FE | **0191 359 2519**







Semi-Detached

3 bedroom home

Ground floor

Living room

4.88 m x 3.32 m 16'0" x 10'11" Kitchen / dining / family area 6.87 m x 5.87 m 22'6" x 19'3"

First floor

Bedroom 1

4.25m x 3.40m 13'11" x 11'2"

Bedroom 2

3.83m x 3.40m 12'7" x 11'2"

Bedroom 3 / study

3.38m x 2.77m 11'1" x 9'1"

 h
 hob
 ffzs
 fridge freezer space

 ovn
 oven
 ✓ ➤
 measuring points

 cup'd
 cupboard

Please note, floorplans and dimensions are taken from architectural drawings and are for guidance only. Dimensions stated are within a tolerance of plus or minus 50mm. Overall dimensions are usually stated and there may be projections into these. With our continual improvement policy we constantly review our designs and specification to ensure we deliver the best products to our customers. Computer generated images not to scale. Finishes and materials may vary and landscaping is illustrative only. Kitchen layouts are indicative only and may change. To confirm specific details on our homes please see our sales consultant.





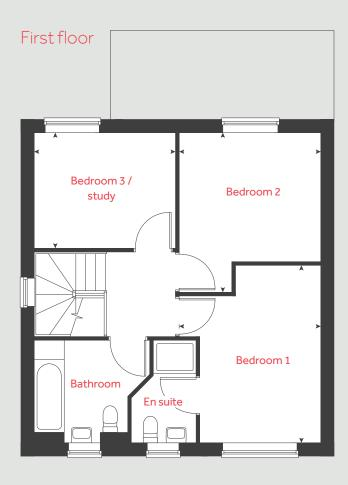
Detached

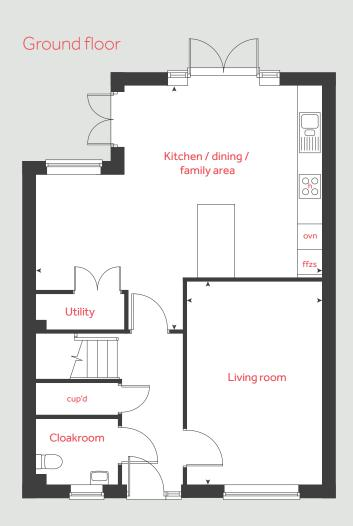
3 bedroom home

The Cedars

Birtley DH3 1FE | **0191 359 2519**







Detached

3 bedroom home

Ground floor

Living room

4.88 m x 3.32 m 16'0" x 10'11" Kitchen / dining / family area 6.87 m x 5.87 m 22'6" x 19'3"

First floor

Bedroom 1

4.25m x 3.40m 13'11" x 11'2"

Bedroom 2

3.83m x 3.40m 12'7" x 11'2"

Bedroom 3 / study

3.38m x 2.77m 11'1" x 9'1"

 h
 hob
 ffzs
 fridge freezer space

 ovn
 oven
 ✓ ➤
 measuring points

 cup'd
 cupboard

Please note, floorplans and dimensions are taken from architectural drawings and are for guidance only. Dimensions stated are within a tolerance of plus or minus 50mm. Overall dimensions are usually stated and there may be projections into these. With our continual improvement policy we constantly review our designs and specification to ensure we deliver the best products to our customers. Computer generated images not to scale. Finishes and materials may vary and landscaping is illustrative only. Kitchen layouts are indicative only and may change. To confirm specific details on our homes please see our sales consultant.





Corner Turner

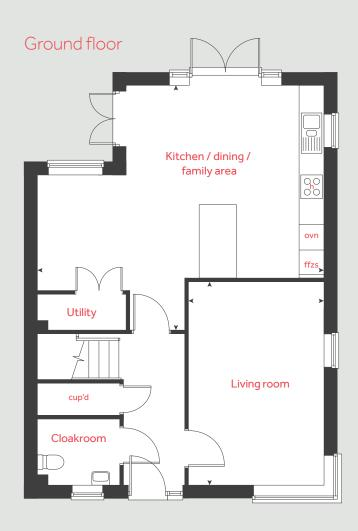
3 bedroom home

The Cedars

Birtley DH3 1FE | 0191 359 2519







Corner Turner

3 bedroom home

Ground floor

Living room

4.88 m x 3.32 m 16'0" x 10'11" Kitchen / dining / family area 6.87 m x 5.87 m 22'6" x 19'3"

First floor

Bedroom 1

4.25m x 3.40m 13'11" x 11'2"

Bedroom 2

3.83m x 3.40m 12'7" x 11'2"

Bedroom 3 / study

3.38m x 2.77m 11'1" x 9'1"

 h
 hob
 ffzs
 fridge freezer space

 ovn
 oven
 ✓ ➤
 measuring points

 cup'd
 cupboard

Please note, floorplans and dimensions are taken from architectural drawings and are for guidance only. Dimensions stated are within a tolerance of plus or minus 50mm. Overall dimensions are usually stated and there may be projections into these. With our continual improvement policy we constantly review our designs and specification to ensure we deliver the best products to our customers. Computer generated images not to scale. Finishes and materials may vary and landscaping is illustrative only. Kitchen layouts are indicative only and may change. To confirm specific details on our homes please see our sales consultant.





The Hickory

4 bedroom home



First floor





The Hickory

4 bedroom home

Ground floor

Living room

5.19m x 3.23m 17'0" x 10'7"

Kitchen / family area

5.52m x 3.81m 18'1" x 12'6"

Dining room

3.38m x 2.49m 11'1" x 8'2"

First floor

Bedroom 1

5.17m x 3.25m 17'0" x 10'8"

Bedroom 2

3.23m x 2.63m 10'7" x 8'8"

Bedroom 3 / study

3.22m x 2.86m 10'7" x 9'5"

Bedroom 4

3.23m x 2.40m 10'7" x 7'10"

 h
 hob
 ffzs
 fridge freezer space

 ovn
 oven
 ◀ ➤
 measuring points

 cup'd
 cupboard

Please note, floorplans and dimensions are taken from architectural drawings and are for guidance only. Dimensions stated are within a tolerance of plus or minus 50mm. Overall dimensions are usually stated and there may be projections into these. With our continual improvement policy we constantly review our designs and specification to ensure we deliver the best products to our customers. Computer generated images not to scale. Finishes and materials may vary and landscaping is illustrative only. Kitchen layouts are indicative only and may change. To confirm specific details on our homes please see our sales consultant.





The Birch

4 bedroom home



Bedroom 4 / Study Bedroom 2 Bedroom 3 Bedroom 1



The Birch

4 bedroom home

Ground floor

Living room

5.72m x 3.06m 18'9" x 10'0"

Kitchen / dining area

5.21m x 3.72m 17'1" x 12'2"

First floor

Bedroom 1

4.50m x 3.98m 14'9" x 13'1"

Bedroom 2

4.41m x 3.01m 14'6" x 9'11"

Bedroom 3

3.01m x 2.16m 9'11" x 7'1"

Bedroom 4 / study

3.72m x 2.16m 12'2" x 7'1"

 h
 hob
 ffzs
 fridge freezer space

 ovn
 oven
 ◀ ➤
 measuring points

 cup'd
 cupboard

Please note, floorplans and dimensions are taken from architectural drawings and are for guidance only. Dimensions stated are within a tolerance of plus or minus 50mm. Overall dimensions are usually stated and there may be projections into these. With our continual improvement policy we constantly review our designs and specification to ensure we deliver the best products to our customers. Computer generated images not to scale. Finishes and materials may vary and landscaping is illustrative only. Kitchen layouts are indicative only and may change. To confirm specific details on our homes please see our sales consultant.

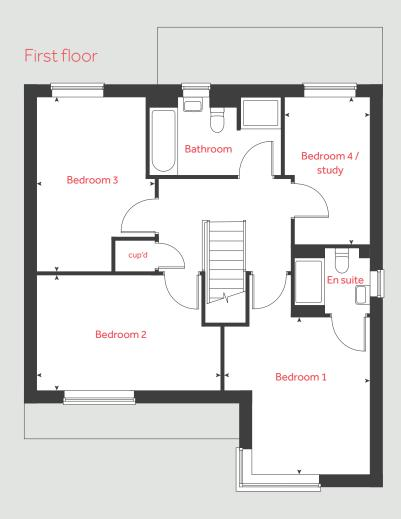




The Beech

4 bedroom home







The Beech

4 bedroom home

Ground floor

Living room

5.73m x 3.06m 18'10" x 10'0"

Kitchen / dining area

5.21m x 5.19m 17'1" x 17'0"

First floor

Bedroom 1

3.98m x 3.70m 13'1" x 12'2"

Bedroom 2

4.63m x 2.94m 15'2" x 9'8"

Bedroom 3

4.41m x 3.02m 14'6" x 9'11"

Bedroom 4 / study

3.73m x 2.16m 12'3" x 7'1"

 Ih
 loft hatch
 ffzs
 fridge freezer space

 cup'd
 cupboard
 ✓ ▶
 measuring points

Please note, floorplans and dimensions are taken from architectural drawings and are for guidance only. Dimensions stated are within a tolerance of plus or minus 50mm. Overall dimensions are usually stated and there may be projections into these. With our continual improvement policy we constantly review our designs and specification to ensure we deliver the best products to our customers. Computer generated images not to scale. Finishes and materials may vary and landscaping is illustrative only. Kitchen layouts are indicative only and may change. To confirm specific details on our homes please see our sales consultant.





The Hemlock

4 bedroom home



First floor





The Hemlock

4 bedroom home

Ground floor

Living room

5.34m x 3.70m 17'6" x 12'2" Kitchen / dining / family area 8.79m x 5.05m 28'10" x 16'7"

First floor

Bedroom 1

3.88m x 3.16m 12'9" x 10'4"

Bedroom 2

4.50m x 3.05m 14'9" x 10'0"

Bedroom 3 / study

3.38m x 3.04m 11'1" x 10'0"

Bedroom 4

4.18m x 2.16m 13'9" x 7'1"

 h
 hob
 ffzs
 fridge freezer space

 ovn
 oven
 ◀ ➤
 measuring points

 cup'd
 cupboard

Please note, floorplans and dimensions are taken from architectural drawings and are for guidance only. Dimensions stated are within a tolerance of plus or minus 50mm. Overall dimensions are usually stated and there may be projections into these. With our continual improvement policy we constantly review our designs and specification to ensure we deliver the best products to our customers. Computer generated images not to scale. Finishes and materials may vary and landscaping is illustrative only. Kitchen layouts are indicative only and may change. To confirm specific details on our homes please see our sales consultant.





Specification

We give you so much more

The Cedars

Birtley DH3 1FE | 0191 359 2519



Specification

We give you so much more

Each home will be independently surveyed during construction by The National House-Building Council, who will issue their 10 year warranty certificate on completion of the home. 3 bedroom homes

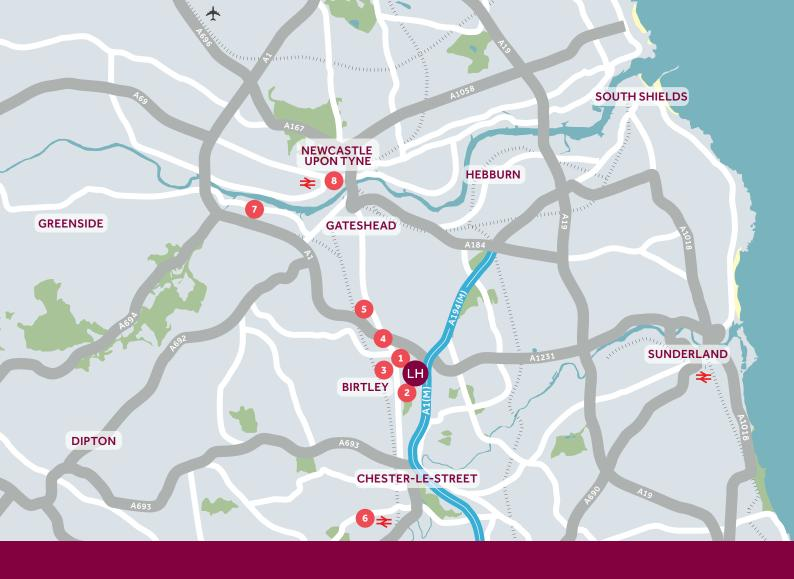
Kitchen

		Kitchen
	•	Symphony – choice of colour range
	•	Laminated worktop and upstand
	•	Stainless Steel 1.5 bowl sink
	•	Chrome monobloc mixer tap
-	•	Double integrated oven
	•	4 ring gas burner hob
		5 ring burner gas hob
	•	Stainless steel extractor hood and splashback
	•	Integrated dishwasher
	•	Integrated fridge-freezer
	•	Integrated washing machine*
	•	White low-energy downlighters
		Bathroom, en suite and cloakroom
	•	Ideal Standard white sanitaryware
	•	Contemporary chrome bath and basin taps
		Half-height wall tiling to bath walls, full height to shower enclosure
		White low-energy downlighters
•		Chrome ladder style heated towel rail^
		Shaver socket to main bathroom only
		Interior
	•	White switch plates and sockets
		Ceilings and walls in smooth finish white emulsion
		Oak effect internal doors
		Woodwork in white gloss
		Gas fired central heating with thermostatic valves and dual zone control
		Mains wired smoke alarms and carbon monoxide detector
		External
		Contemporary UPVC double glazed doors
		Contemporary UPVC French doors
		PVC front doors with letter box, multi point locking system, security viewer and security chain, chrome door furniture & house number
		Mains operated door bell
		External tap to rear
	-	External lights to both front and rear doors
	•	Shed with secure cycle and garden storage
		Energy efficient walls, floors and roof areas
	-	Secured by design compliant doors and windows
	_	
		Other
-	•	2 year fixtures and fittings warranty

*Where there is no provision of a Utility or Laundry room. ^Not applicable to The Beech and The Birch house types. Speak to a Sales Consultant for more details. The specification shown in this leaflet is correct at the time of going to press. Linden Homes is continually reviewing and updating the specification on all housetypes and therefore reserves the right to change specification details. Photographs depict a typical Linden Homes interior and may include optional upgrades. For full details regarding current specification and finishes, for the plots you are interested in, please see our sales consultant.



10 year NHBC warranty



Around the local neighbourhood

- Birtley East Primary School
 DH3 1QQ
- 2 Lord Lawson Secondary School DH3 2L
- 3 Local Birtley shops DH3 2QH
- 4 A1 junction

- Angel of the North
 NE9 6AA
- 6 Chester-le-Street Railway Station DH3 3EE
- 7 Metrocentre NE119YG
- 8 Newcastle Central Railway Station NE1 3PA

Linden Homes, North East Partnerships region 2 Esh Plaza, Sir Bobby Robson Way, Gosforth NE13 9BA. T: 0191 227 1059 Distances shown are by road (Source: Google). Fastest journey times are shown (Source: National Rail Enquiries). 2137342 / 10.22

