

Hartside View Hartlepool

millerhomes

the place to be



04 Living in Hartlepool

08 Welcome Home

10 Floorplans

50 The Miller Difference

56 Useful Contacts

58 How to Find Us

A new home. The start of a whole new chapter for you and your family. And for us, the part of our job where bricks and mortar becomes a place filled with activity and dreams and fun and love. We put a huge amount of care into the houses we build, but the story's not finished until we match them up with the right people. So, once you've chosen a Miller home, we'll do everything we can to make the rest of the process easy, even enjoyable. From the moment you make your decision until you've settled happily in, we'll be there to help.





## Plot Information Hazelton Dayton Ingleton Overton Tollwood Elderwood Asterwood Blackwood Skywood Hazelwood Kirkwood Maplewood Denwood Sherwood Beauwood Baywood Beechford Bayford Existing Agricultural Land Denford Thetford Affordable Housing Discount Market \* Public Open Space POS Value Plots: The artist's impressions (computer-generated graphics) have been prepared for illustrative purposes and are indicative only. They do not form part of any contract, or constitute a representation or warranty. External Electrical Sub Station S/S 80% open market value. Please speak Bin Collection Point BCP to Development Sales Manager P/S Pumping Station Sustainable Urban Drainage System SUDS appearance may be subject to variation upon completion of the project. Please note that the site plan is not drawn to scale. regarding criteria



Set in pleasant green surroundings, Hartside View is within around 25 minutes' drive of Durham, Sunderland and Middlesbrough, and 40 minutes from central Newcastle. Hourly trains from Hartlepool run to Sunderland, Newcastle and Middlesborough, with additional direct services to Whitby, York and London Kings Cross. Buses into the town centre, running every ten minutes, stop around 600 yards away.





There is a Sainsbury supermarket and a convenient pharmacy just yards away, complemented by a convenience store and an off licence in Clavering Road, and a precinct at King Oswy Drive with a post office, a bakery, a family butcher, a greengrocer and convenience stores. There are also several food takeaways in the area. In the town centre, the large Middleton Grange mall and the shops and restaurants of Hartlepool Marina's three separate retail parks share space with a weekly outdoor antique and bric-a-brac market and a monthly farmers' market.

On the edge of Hartlepool, close to shops and open countryside and ten minutes walk from the delightful village of Hart, this beautiful neighbourhood of energy efficient three, four and five bedroom homes offers the best of all worlds. Just three miles from the town centre and two from superb waterfront attractions, with the A19 providing easy access to Middlesbrough and Tyneside, it combines convenience with a real sense of place.

Welcome to Hartside View...





# Hazelton

#### Overview

The integration of the staircase into the lounge maximises the sense of space in this practical, inviting home. The hall features a WC and a useful cupboard, the dining kitchen includes french doors and the three bedrooms share the first floor with the family bathroom.

### **Ground Floor**

Lounge 3.52m x 4.38m 11'7" x 14'4"

#### Kitchen 2.45m x 3.02m 87" x 971"

Bedroom 2 2.51m x 3.57m 8'3" x 11'9"

8'3" x 12'7"

First Floor

2.51m x 3.83m

Principal Bedroom

#### Dining 2.05m x 2.36m

Bedroom 3 1.90m x 2.36m 6'9" x 7'9" 6'3" x 7'9"

#### WC 1.67m x 0.96m

5'6" x 3'2"

Bathroom 1.90m x 1.70m 6'3" x 5'7"

### Floor Space

728 sq ft

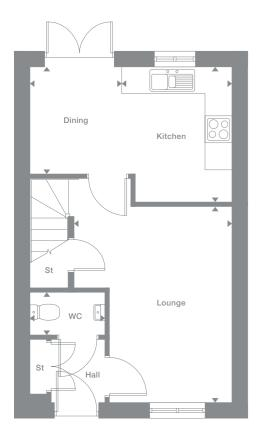
Elevational style and materials may vary depending on plot location. Please see Development Sales Manager for details

† Window not applicable to plot 360

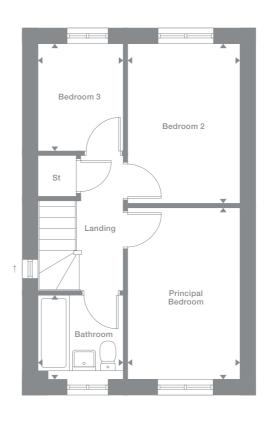
Plots may be a mirror image of the floor plans. Please see Development Sales Manager for details



### **Ground Floor**



#### First Floor



Photography represents typical Miller Homes' interiors and exteriors. All plans in this brochure are not drawn to scale and are for illustrative purposes only. Consequently, they do not form part of any contract. Room layouts are provisional and may be subject to alteration. Please refer to the 'Important Notice' section at the back of this brochure for more information.

# Dayton

#### Overview

With an integrated staircase discreetly set into a recess, the lounge combines a contemporary, open appeal with a welcoming and comfortable ambience. The kitchen features a bright dining area with french doors and, upstairs, the third bedroom could be transformed into a practical home office.

#### **Ground Floor**

Lounge 3.56m x 4.41m 11'8" x 14'6"

### Kitchen

2.45m x 3.06m 8'1" x 10'0"

#### Dining 2.08m x 2.43m 6'10" x 8'0"

WC 1.67m x 0.96m 5'6" x 3'2"

#### First Floor

Principal Bedroom 2.54m x 3.87m 8'4" x 12'8"

#### Bedroom 2 2.54m x 3.60m 8'4" x 11'10"

Bedroom 3 1.90m x 2.43m 6'3" x 8'0"

#### Bathroom 1.90m x 1.70m

6'3" x 5'7"

### Floor Space

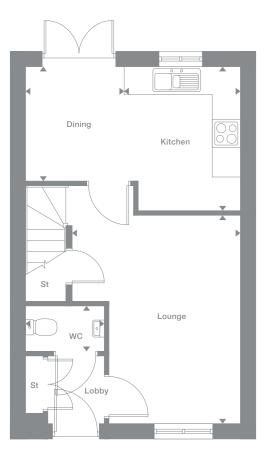
740 sq ft

Elevational style and materials may vary depending on plot location. Please see Development Sales Manager for details

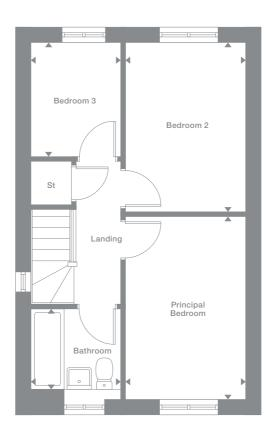
Plots may be a mirror image of the floor plans. Please see Development Sales Manager for details



### **Ground Floor**



#### First Floor



# Ingleton

#### Overview

Complementing a bright, comfortable lounge, french doors transform the kitchen and dining room into an airy, adaptable space. A separate laundry adjoins the downstairs WC, and the family bathroom shares the first floor with three bedrooms, including an en-suite principal bedroom with built-in storage space.

### **Ground Floor**

Lounge 3.53m x 4.44m 11'7" x 14'7"

#### Kitchen/Dining 3.27m x 3.80m 10'9" x 12'6"

Laundry 1.11m x 1.92m 3'8" x 6'4"

#### WC 1.11m x 1.78m 3'8" x 5'10"

#### First Floor Principal Bedroom 2.98m x 3.23m 9'9" x 10'7"

En-Suite 1.18m x 1.98m 3'10" x 6'6"

#### Bedroom 2 2.37m x 3.22m 7'10" x 10'7"

Bedroom 3 2.00m x 2.14m 67" x 7'0"

#### Bathroom 2.37m x 1.70m 7'10" x 5'7"

#### Floor Space 806 sq ft

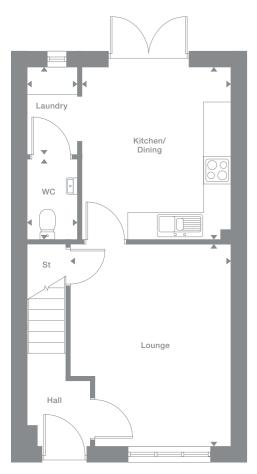
Elevational style and materials may vary depending on plot location. Please see Development Sales Manager for details

† Window only on certain plots

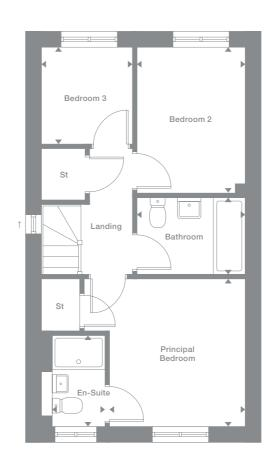
Plots may be a mirror image of the floor plans. Please see Development Sales Manager for details



### **Ground Floor**



#### First Floor





Photography represents typical Miller Homes' interiors and exteriors. All plans in this brochure are not drawn to scale and are for illustrative purposes only. Consequently, they do not form part of any contract. Room layouts are provisional and may be subject to alteration. Please refer to the 'Important Notice' section at the back of this brochure for more information.

14 Hartside View Notice' section at the back of this brochure for more information. Hartside View 15

### Overton

#### Overview

With its bright lounge and light, airy kitchen, where french doors add a focal point to the dining area, this attractive home is ideal for entertaining. There is a dedicated laundry space, and the principal bedroom includes an en-suite shower and a generously sized cupboard.

#### **Ground Floor**

Lounge 3.56m x 4.49m 11'8" x 14'9"

#### Kitchen/Dining 3.34m x 3.83m 11'0" x 12'7"

Laundry 1.08m x 1.96m 3'7" x 6'5"

#### WC 1.08m x 1.78m 37" x 5'10"

#### nd Floor First Floor ge Principal Bec x 4.49m 3.09m x 3.28n

Principal Bedroom 3.09m x 3.28m 10'2" x 10'9"

#### En-Suite 1.18m x 2.03m 3'10" x 6'8"

Bedroom 2 2.37m x 3.26m 7'10" x 10'8"

#### Bedroom 3 2.04m x 2.17m 6'8" x 7'2"

Bathroom 2.37m x 1.69m 7'10" x 5'7"

#### Floor Space 819 sq ft

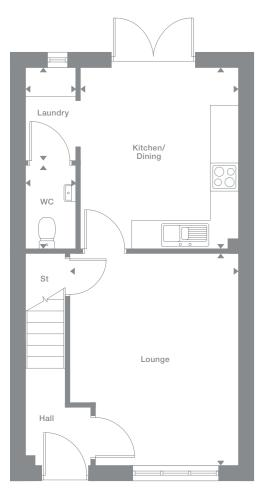
Elevational style and materials may vary depending on plot location. Please see Development Sales Manager for details

† Window only on certain plots

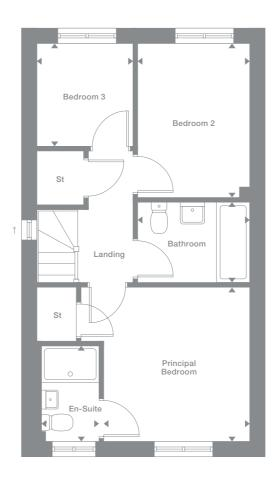
Plots may be a mirror image of the floor plans. Please see Development Sales Manager for details



#### **Ground Floor**



#### First Floor



Photography represents typical Miller Homes' interiors and exteriors. All plans in this brochure are not drawn to scale and are for illustrative purposes only. Consequently, they do not form part of any contract. Room layouts are provisional and may be subject to alteration. Please refer to the 'Important Notice' section at the back of this brochure for more information.

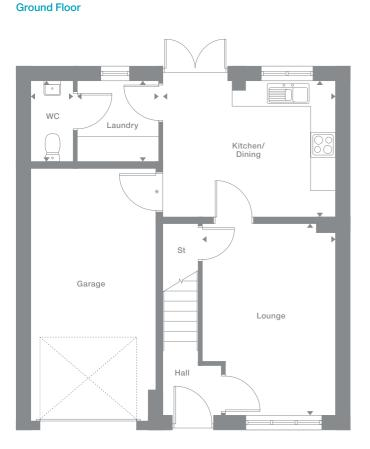
Hartside View Notice' section at the back of this brochure for more information.

Hartside View 17

## Tollwood

#### Overview

With a dedicated laundry, and french doors enhancing the dining area, the kitchen provides a bright social hub that perfectly complements the adjoining lounge. The family bathroom joins the four bedrooms on the first floor, and the en-suite principal bedroom features a luxurious dressing area.



Lounge 3.18m x 4.59m 10'5" x 15'1"

Kitchen/Dining 4.12m x 3.26m 13'7" x 10'8"

#### Laundry 1.95m x 1.92m 6'5" x 6'4"

WC 1.00m x 1.92m 3'3" x 6'4"

#### **Ground Floor**

First Floor Principal Bedroom 4.12m x 2.47m 13'7" x 8'1"

## En-Suite

2.04m x 1.18m 6'8" x 3'10"

#### Dressing 2.04m x 1.65m 6'8" x 5'5"

Bedroom 2 3.05m x 3.69m 10'0" x 12'1"

#### Bedroom 3 3.11m x 2.41m 10'2" x 7'11"

Bedroom 4 1.92m x 3.54m 6'4" x 11'8"

#### Bathroom 2.05m x 2.18m 6'9" x 7'2"

#### Floor Space 1,025 sq ft

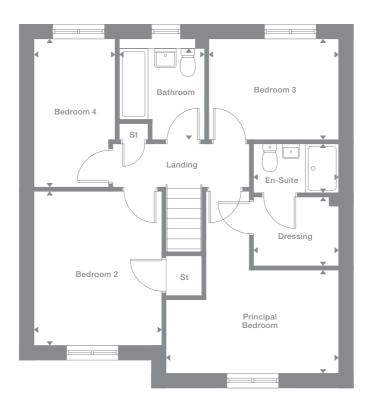
Elevational style and materials may vary depending on plot location. Please see Development Sales Manager for details

\* Optional garage door

Plots may be a mirror image of the floor plans. Please see Development Sales Manager for details



#### First Floor



### Elderwood

#### Overview

A welcoming lounge complements the beautifully planned kitchen and dining room, where french doors open to the garden and a convenient laundry has been thoughtfully added. The en-suite master bedroom includes a superb dressing area.

#### **Ground Floor**

Lounge 3.25m x 4.66m 10'8" x 15'4"

#### Kitchen/Dining 4.19m x 3.26m 13'9" x 10'8"

#### Laundry 1.95m x 1.92m 6'5" x 6'4"

#### WC 1.00m x 1.92m 3'3" x 6'4"

Principal Bedroom 4.19m x 2.50m 13'9" x 8'3"

First Floor

#### Dressing 2.04m x 1.65m 6'8" x 5'5"

En-Suite 2.04m x 1.18m

#### 6'8" x 3'10" Bedroom 2 3.05m x 3.73m

#### 10'0" x 12'3" Bedroom 3 3.11m x 2.44m

#### Bedroom 4 1.96m x 3.58m 6'5" x 11'9"

10'2" x 8'0"

#### Bathroom 2.08m x 2.22m 6'10" x 7'4"

#### Floor Space 1,045 sq ft

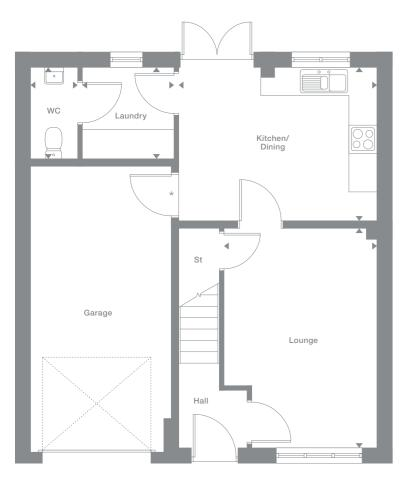
Elevational style and materials may vary depending on plot location. Please see Development Sales Manager for details

## \* Optional garage door

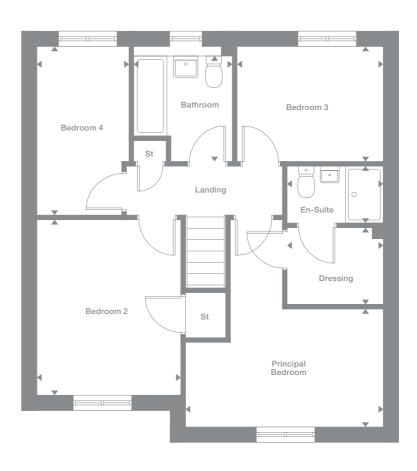
Plots may be a mirror image of the floor plans. Please see Development Sales Manager for details



#### **Ground Floor**



#### First Floor



Photography represents typical Miller Homes' interiors and exteriors. All plans in this brochure are not drawn to scale and are for illustrative purposes only. Consequently, they do not form part of any contract. Room layouts are provisional and may be subject to alteration. Please refer to the 'Important Notice' section at the back of this brochure for more information.

### Asterwood

Overview With its expertly planned separate laundry and dining area featuring french doors, the kitchen complements a comfortable lounge. The hall opens to a WC and a generously sized cupboard, while upstairs there are four bedrooms, one of them en-suite, and

a family bathroom.

**Ground Floor** Lounge 2.97m x 4.56m 9'9" x 15'0"

Kitchen/Dining/Family 5.48m x 3.68m 18'0" x 12'1"

Laundry 1.26m x 1.85m 4'2" x 6'1"

WC 0.95m x 1.82m 31" x 6'0"

## First Floor 2.84m x 3.84m

Principal Bedroom 9'4" x 12'7"

En-Suite 2.45m x 1.18m 8'0" x 3'10"

Bedroom 2 2.54m x 3.49m 8'4" x 11'6"

Bedroom 3 2.45m x 3.10m 8'0" x 10'2"

Bedroom 4 2.93m x 2.01m 9'8" x 6'7"

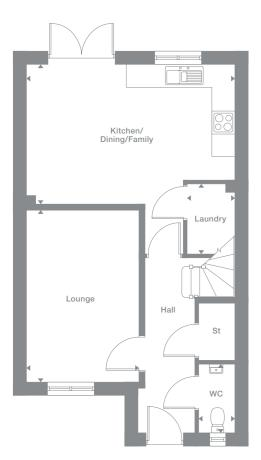
Bathroom 1.70m x 2.05m 5'7" x 6'9"

#### Floor Space 1,065 sq ft

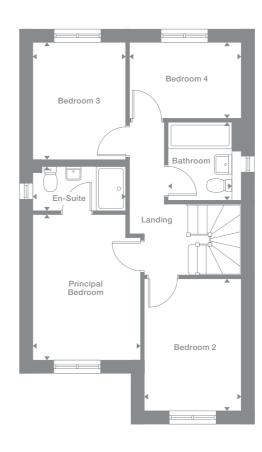
Elevational style and materials may vary depending on plot location. Please see Development Sales Manager for details

Plots may be a mirror image of the floor plans. Please see Development Sales Manager for details

### **Ground Floor**



#### First Floor



Photography represents typical Miller Homes' interiors and exteriors. All plans in this brochure are not drawn to scale and are for illustrative purposes only. Consequently, they do not form part of any contract. Room layouts are provisional and may be subject to alteration. Please refer to the 'Important Notice' section at the back of this brochure for more information.

### Blackwood

#### Overview

Behind its elegant façade, this is an immensely prestigious family home. Sharing the ground floor with a stylish lounge, the impressive kitchen and dining room offers garden access via french doors. The many practical features include a laundry, a walk-in hall cupboard, an en-suite principal bedroom and a detached single garage.

#### **Ground Floor**

Lounge 3.00m x 4.59m 9'10" x 15'1"

Kitchen/Dining/ Family 5.55m x 3.72m 18'3" x 12'3"

#### Laundry 1.26m x 1.88m 4'2" x 6'2"

WC 0.95m x 1.86m 37" x 67"

First Floor Principal Bedroom 2.84m x 3.88m 9'4" x 12'9"

#### En-Suite 2.52m x 1.18m

8'3" x 3'10" Bedroom 2

### 2.61m x 3.53m 8'7" x 11'7"

Bedroom 3 2.52m x 3.13m 8'3" x 10'4"

#### Bedroom 4 2.93m x 2.05m 9'8" x 6'9"

Bathroom 1.70m x 2.05m 5'7" x 6'9"

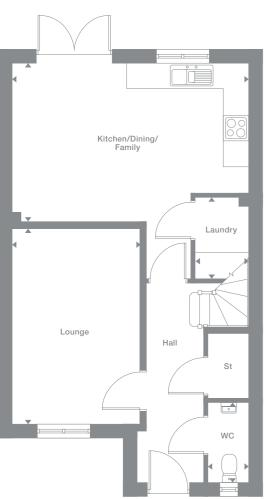
#### Floor Space 1,088 sq ft

Elevational style and materials may vary depending on plot location. Please see Development Sales Manager for details

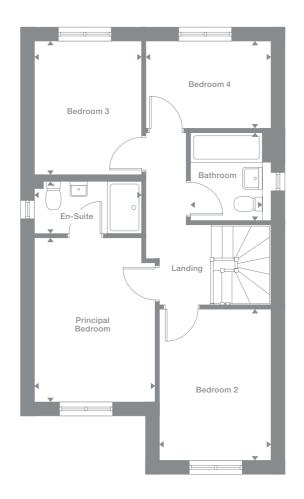
Plots may be a mirror image of the floor plans. Please see Development Sales Manager for details



### **Ground Floor**



#### First Floor





Photography represents typical Miller Homes' interiors and exteriors. All plans in this brochure are not drawn to scale and are for illustrative purposes only. Consequently, they do not form part of any contract. Room layouts are provisional and may be subject to alteration. Please refer to the 'Important Notice' section at the back of this brochure for more information.

# Skywood

#### Overview

The stylish lounge opens on to a bright, inspiring kitchen, a natural social hub, with french doors adding flexibility to the dining area. The laundry and downstairs WC add convenience, and the landing leads to the family bathroom and four bedrooms, one of them en-suite.

Lounge 3.27m x 4.84m 10'9" x 15'11"

#### Kitchen

2.95m x 3.26m 9'8" x 10'9"

#### Laundry 1.60m x 2.09m

5'3" x 6'10" Dining

### WC

1.60m x 1.07m 5'3" x 3'6"

#### **Ground Floor**

### En-Suite

1.83m x 2.38m 6'0" x 7'10"

First Floor

4.27m x 2.90m

14'0" x 9'5"

Principal Bedroom

Bedroom 2 3.70m x 2.82m 12'2" x 9'3"

### 2.84m x 3.26m 9'4" x 10'9"

3.13m x 2.61m 10'3" x 8'7" Bedroom 4 3.70m x 2.82m

Bedroom 3

#### 12'2" x 9'3"

Bathroom 1.70m x 2.09m 5'7" x 6'10"

### Floor Space

1,144 sq ft

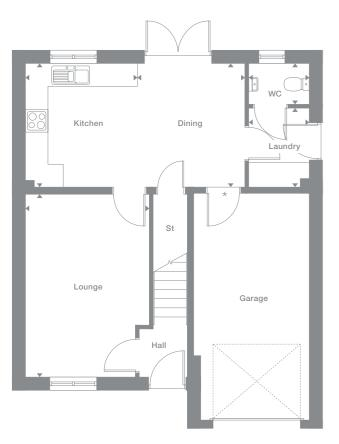
Elevational style and materials may vary depending on plot location. Please see Development Sales Manager for details

\* Optional garage door

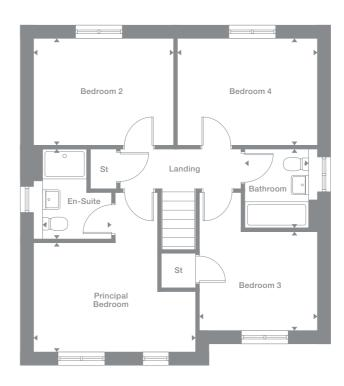
Plots may be a mirror image of the floor plans. Please see Development Sales Manager for details



### **Ground Floor**



#### First Floor



Photography represents typical Miller Homes' interiors and exteriors. All plans in this brochure are not drawn to scale and are for illustrative purposes only. Consequently, they do not form part of any contract. Room layouts are provisional and may be subject to alteration. Please refer to the 'Important Notice' section at the back of this brochure for more information.

## Hazelwood

#### Overview

The broad entrance canopy demonstrates the blend of visual appeal and utility found throughout this exciting home. The lounge opens on to a light dining kitchen with french doors and a separate laundry, one of the bedrooms is en-suite and another includes a useful cupboard.

Lounge 3.38m x 4.86m 11'1" x 15'11"

#### Kitchen 2.95m x 3.18m 9'8" x 10'5"

Dining 2.91m x 3.18m 9'7" x 10'5"

#### Laundry 1.60m x 2.13m 5'3" x 7'0"

WC 1.60m x 0.96m 5'3" x 3'2"

#### **Ground Floor**

Principal Bedroom 4.38m x 2.90m 14'5" x 9'6"

### En-Suite

1.87m x 2.45m 6'2" x 81"

First Floor

### Bedroom 2

3.73m x 2.70m 12'3" x 8'10"

#### Bedroom 3 3.73m x 2.70m 12'3" x 8'10"

Bedroom 4 3.09m x 2.65m 10'2" x 8'8"

#### Bathroom 1.70m x 2.14m

5'7" x 7'0"

### Floor Space

1,150 sq ft

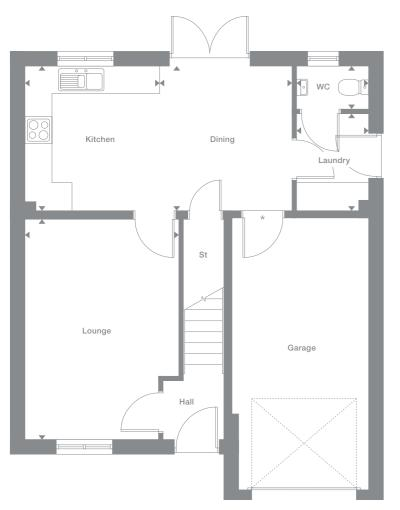
Elevational style and materials may vary depending on plot location. Please see Development Sales Manager for details

\* Optional garage door

Plots may be a mirror image of the floor plans. Please see Development Sales Manager for details



### **Ground Floor**



#### First Floor



Photography represents typical Miller Homes' interiors and exteriors. All plans in this brochure are not drawn to scale and are for illustrative purposes only. Consequently, they do not form part of any contract. Room layouts are provisional and may be subject to alteration. Please refer to the 'Important Notice' section at the back of this brochure for more information.

## Kirkwood

#### Overview

Extending the full width of the home, the exciting kitchen, dining and family room presents a perfect setting for everyday life. The lounge incorporates a bay window, the bathroom includes a separate shower and one of the four bedrooms is en-suite with a dressing area.

#### **Ground Floor**

Lounge 2.95m x 4.43m 9'8" x 14'7"

### Kitchen

2.86m x 2.68m 9'5" x 8'10"

# Laundry

1.80m x 1.26m 5'11" x 4'2"

#### Dining 2.16m x 2.68m 7'1" x 8'10"

Family 3.14m x 2.36m 10'4" x 7'9"

#### WC 1.44m x 1.26m 4'9" x 4'2"

#### First Floor Principal Bedroom 4.03m x 2.74m 13'3" x 9'0"

#### En-Suite 2.60m x 1.19m 8'6" x 3'11"

#### Dressing 2.60m x 1.42m 8'6" x 4'8"

#### Bedroom 2 2.95m x 3.91m 9'8" x 12'10"

#### Bedroom 3 3.04m x 2.87m 10'0" x 9'5"

#### Bedroom 4 2.60m x 3.94m 8'7" x 12'11"

#### Bathroom 2.33m x 2.87m 7'8" x 9'5"

#### Floor Space 1,240 sq ft

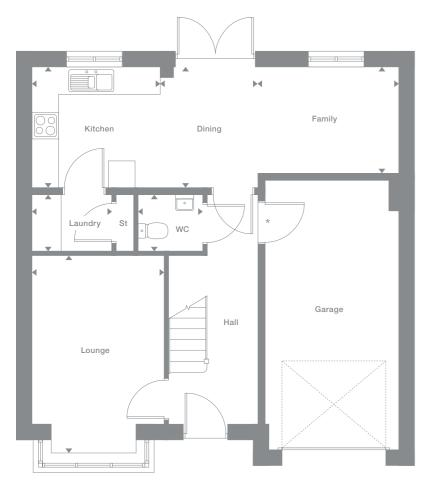
Elevational style and materials may vary depending on plot location. Please see Development Sales Manager for details

## \* Optional garage door

Plots may be a mirror image of the floor plans. Please see Development Sales Manager for details



### **Ground Floor**



#### First Floor



Photography represents typical Miller Homes' interiors and exteriors. All plans in this brochure are not drawn to scale and are for illustrative purposes only. Consequently, they do not form part of any contract. Room layouts are provisional and may be subject to alteration. Please refer to the 'Important Notice' section at the back of this brochure for more information.

# Maplewood

#### Overview

Dominated by a classic bay window, the lounge's elegant appeal complements the lively informality of the family dining kitchen, with its twin windows, french doors and separate laundry. The en-suite principal bedroom has a walkthrough dressing area, and bedroom two includes a useful cupboard.

#### **Ground Floor**

Lounge 2.98m x 4.72m 9'10" x 15'6"

### Kitchen

2.86m x 2.68m 9'5" x 8'10"

#### Laundry 1.76m x 1.26m 5'9" x 4'2"

Dining 2.23m x 2.68m 7'4" x 8'10"

#### Family 3.15m x 2.41m 10'4" x 7'11"

WC 1.44m x 1.26m 4'9" x 4'2"

#### First Floor

Principal Bedroom 4.06m x 2.82m 13'4" x 9'3"

### Dressing

2.63m x 1.38m 8'8" x 4'7"

#### En-Suite 2.63m x 1.18m 8'8" x 3'10"

Bedroom 2 2.98m x 3.82m 9'10" x 12'6"

#### Bedroom 3 2.54m x 4.10m

8'4" x 13'6" Bedroom 4

#### 3.06m x 2.91m 10'1" x 9'7"

Bathroom 2.45m x 2.91m 8'1" x 9'7"

#### Floor Space 1,269 sq ft

Elevational style and materials may vary depending on plot location. Please see Development Sales Manager for details

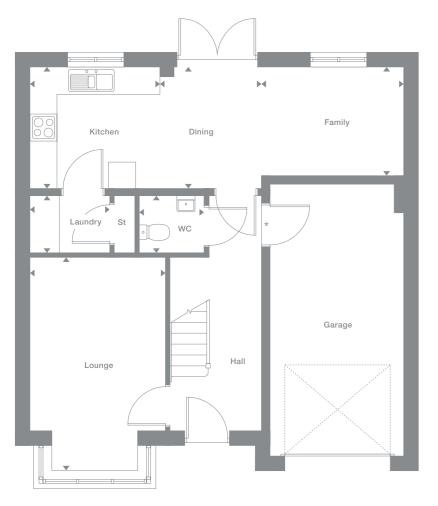
\* Optional garage door

Plots may be a mirror image of the floor plans. Please see Development Sales Manager for details



33

#### **Ground Floor**



#### First Floor



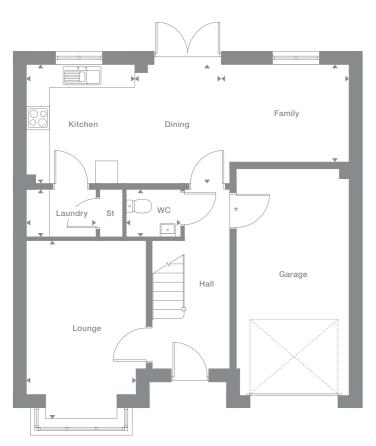
Photography represents typical Miller Homes' interiors and exteriors. All plans in this brochure are not drawn to scale and are for illustrative purposes only. Consequently, they do not form part of any contract. Room layouts are provisional and may be subject to alteration. Please refer to the 'Important Notice' section at the back of this brochure for more information.

### Denwood

#### Overview

The lounge's bright bay window and the light, stimulating kitchen and dining room, an inspiring family space, reflect the unmistakable quality found throughout this impressive home. The bathroom features a separate shower, two of the four bedrooms are en-suite and one includes a dressing area.

#### **Ground Floor**



#### **Ground Floor**

Lounge 3.15m x 4.74m 10'4" x 15'7"

### Kitchen

3.19m x 3.16m 10'6" x 10'4"

#### Laundry 1.83m x 1.26m 6'0" x 4'2"

**Dining**2.17m x 3.16m
7'2" x 10'4"

### Family

3.14m x 2.59m 10'4" x 8'6"

#### WC 144m x

1.44m x 1.26m 4'9" x 4'2"

#### d Floor First Floor

Principal Bedroom 4.75m x 3.09m 15'7" x 10'2"

## En-Suite 1

2.76m x 1.18m 9'1" x 3'10"

#### Dressing 2.76m x 1.56m

# 9'1" x 5'2" Bedroom 2

#### 3.66m x 3.05m 12'0" x 10'0"

#### En-Suite 2 1.98m x 2.13m 6'6" x 7'0"

#### Bedroom 3 2.74m x 3.33m 9'0" x 10'11"

#### Bedroom 4 3.10m x 2.60m 10'2" x 8'6"

#### Bathroom 2.44m x 2.60m 8'0" x 8'6"

#### Floor Space 1,368 sq ft

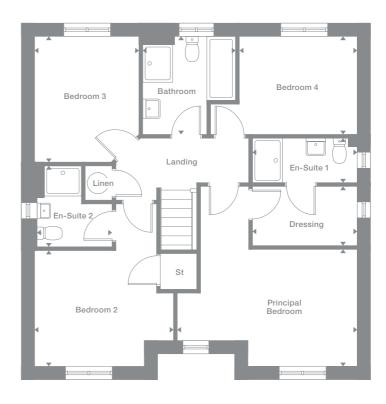
Elevational style and materials may vary depending on plot location. Please see Development Sales Manager for details

## \* Optional garage door

Plots may be a mirror image of the floor plans. Please see Development Sales Manager for details



#### First Floor



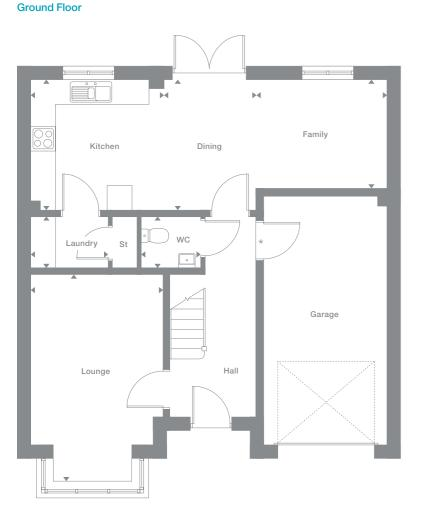
Photography represents typical Miller Homes' interiors and exteriors. All plans in this brochure are not drawn to scale and are for illustrative purposes only. Consequently, they do not form part of any contract. Room layouts are provisional and may be subject to alteration. Please refer to the 'Important Notice' section at the back of this brochure for more information.

34 Hartside View Solor at the back of this brochure for more information. Hartside View 35

### Sherwood

#### Overview

The beautiful baywindowed lounge of this distinguished home shares the ground floor with an exciting dining kitchen where french doors add to the light, spacious appeal. Upstairs, one of the two en-suite bedrooms includes built-in storage space and the other incorporates a walk-through dressing room.



#### **Ground Floor**

Lounge 3.19m x 5.04m 10'6" x 16'7"

### Kitchen

3.22m x 3.16m 10'7" x 10'4"

#### Laundry 1.87m x 1.26m 6'2" x 4'2"

Dining 2.20m x 3.16m 7'3" x 10'4"

## Family

3.15m x 2.62m 10'4" x 8'7"

#### WC 1.44m x 1.26m

4'9" x 4'2"

Bedroom 3 2.74m x 3.37m 9'0" x 11'1"

First Floor

4.78m x 3.09m

2.80m x 1.63m

15'9" x 10'2"

Dressing

9'2" x 5'4"

En-Suite 1

9'2" x 3'10"

Bedroom 2

12'2" x 10'2"

En-Suite 2

6'6" x 7'1"

1.98m x 2.15m

3.69m x 3.09m

2.80m x 1.18m

Principal Bedroom

#### Bedroom 4 3.14m x 2.60m 10'4" x 8'6"

Bathroom 2.48m x 2.60m

8'2" x 8'6"

### Floor Space

1,400 sq ft

Elevational style and materials may vary depending on plot location. Please see Development Sales Manager for details

\* Optional garage door

Plots may be a mirror image of the floor plans. Please see Development Sales Manager for details



#### First Floor





37

Photography represents typical Miller Homes' interiors and exteriors. All plans in this brochure are not drawn to scale and are for illustrative purposes only. Consequently, they do not form part of any contract. Room layouts are provisional and may be subject to alteration. Please refer to the 'Important Notice' section at the back of this brochure for more information.

### Beauwood

#### Overview

From the baywindowed lounge to the en-suite bedroom, this is a superb, feature-filled home. The kitchen, the study or family room and two of the four bedrooms are all dual aspect, french doors enhance the open-plan kitchen, and the family bathroom features a separate shower.

#### **Ground Floor**

Lounge 4.10m x 4.09m 13'5" x 13'5"

#### Kitchen

3.48m x 3.96m 11'5" x 13'0"

## Laundry

2.12m x 1.76m 7'0" x 5'9" Dining

#### 3.48m x 2.83m 11'5" x 9'4"

Study/Family 3.42m x 2.61m 11'3" x 8'7"

#### WC 1.07m x 1.55m 3'6" x 5'1"

#### First Floor

Principal Bedroom 3.53m x 3.41m 11'7" x 11'2"

### En-Suite

2.04m x 1.79m 6'8" x 5'11"

# Bedroom 2

3.48m x 3.30m 11'5" x 10'10"

#### Bedroom 3 2.42m x 3.39m 8'0" x 11'2"

Bedroom 4 3.56m x 3.28m 11'8" x 10'9"

## Bathroom

3.14m x 1.70m 10'4" x 5'7"

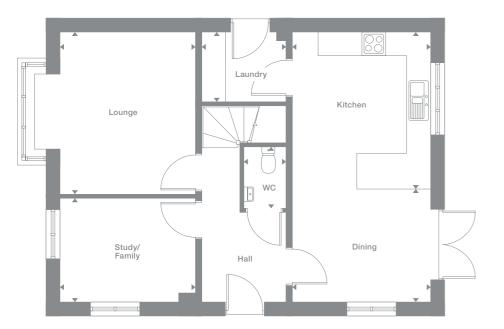
#### Floor Space 1,379sq ft

Elevational style and materials may vary depending on plot location. Please see Development Sales Manager for details

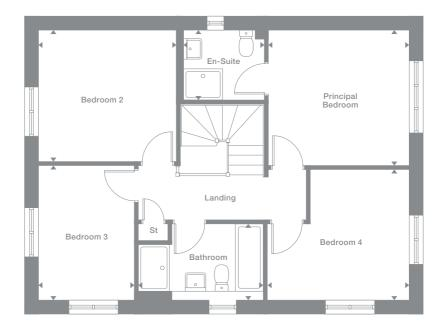
Plots may be a mirror image of the floor plans. Please see Development Sales Manager for details



### **Ground Floor**



#### First Floor



Baywood

#### Overview

Dual aspect windows in the study, the kitchen and two bedrooms fill this fascinating home with natural light. The ambience is enhanced by the lounge bay window and french doors in the dining area. The en-suite principal bedroom is accessed via a feature gallery landing.

#### **Ground Floor**

Lounge 4.36m x 4.16m 14'4" x 13'8"

#### Kitchen 3.51m x 3.96m 11'6" x 13'0"

En-Suite 2.04m x 1.76m 6'8" x 5'9"

#### Laundry 2.12m x 1.76m

Bedroom 2 3.51m x 3.23m 7'0" x 5'9" 11'7" x 10'7"

#### Dining 3.51m x 2.90m 11'6" x 9'6"

Bedroom 3 2.47m x 3.53m 8'1" x 11'7"

First Floor

3.57m x 3.68m

11'9" x 12'1"

Principal Bedroom

#### Study 2.32m x 2.61m 7'7" x 8'7"

WC

Bedroom 4 3.51m x 3.08m 11'6" x 10'1"

#### Bathroom 1.04m x 1.45m 3.21m x 1.70m 3'5" x 4'9" 10'7" x 5'7"

Floor Space 1,408 sq ft

Elevational style and materials may vary depending on plot location. Please see Development Sales Manager for details

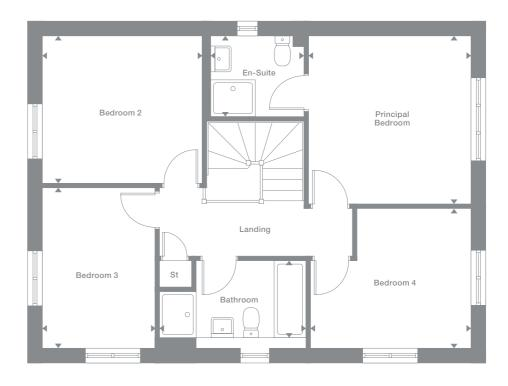
Plots may be a mirror image of the floor plans. Please see Development Sales Manager for details



### **Ground Floor**



#### First Floor



### Beechford

Overview
The striking bay windowed lounge reflects the opulence of this striking home. From the convenient laundry to the galley kitchen and bright dining room, each detail will add pleasure to life. A gallery landing leads to the bathroom and five bedrooms, two

of them en-suite.

#### Gro

Lounge 3.32m x 5.66m 10'11" x 18'7"

#### **Kitchen** 4.29m x 2.94m 14'1" x 9'8"

Laundry 1.67m x 1.89m 5'6" x 6'2"

# **Dining**4.15m x 2.94m 13'8" x 9'8"

WC 1.67m x 0.96m 5'6" x 3'2"

#### **Ground Floor**

First Floor
Principal Bedroom
3.32m x 3.15m
10'11" x 10'4"

#### En-Suite 1 1.69m x 1.99m 5'7" x 6'7"

**Dressing** 2.27m x 1.62m 7'5" x 5'4"

#### Bedroom 2 2.67m x 3.97m 8'9" x 13'1"

En-Suite 2 1.70m x 2.01m 5'7" x 6'7"

#### Bedroom 3 3.15m x 3.06m

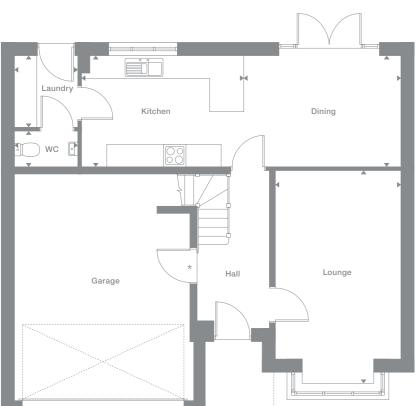
10'4" x 10'0" **Bedroom 4**2.67m x 3.13m

# 8'9" x 10'4"

Bedroom 5 2.37m x 2.01m 7'10" x 6'7"

#### Bathroom 2.24m x 1.83m 7'4" x 6'0"

# Ground Floor



#### Floor Space 1,435 sq ft

der loc

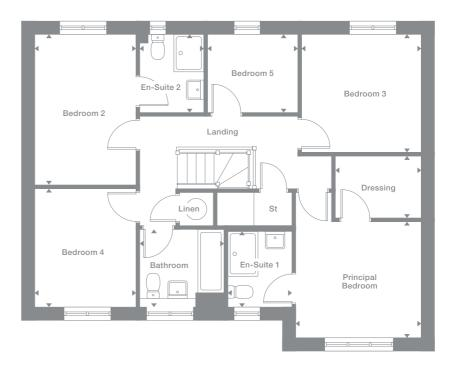
Elevational style and materials may vary depending on plot location. Please see Development Sales Manager for details

\* Optional garage door

Plots may be a mirror image of the floor plans. Please see Development Sales Manager for details



#### First Floor



# Bayford

**Ground Floor** 

#### Overview

With french doors set into a feature window, the dining area merges into a galley kitchen with a separate laundry room, forming a natural hub for family activities. A bay window enhances the lounge, and one of the two en-suite bedrooms includes a dressing room.

Lounge 3.39m x 5.92m 11'2" x 19'5"

Laundry 1.67m x 1.92m 5'6" x 6'4"

#### Dining 4.22m x 2.97m 13'10" x 9'9"

WC 1.67m x 0.96m 5'6" x 3'2"

#### **Ground Floor**

#### Kitchen 4.29m x 2.97m 14'1" x 9'9"

Dressing 2.30m x 1.65m 7'7" x 5'5"

## En-Suite 1

1.66m x 2.03m 5'5" x 6'8"

First Floor

3.39m x 3.20m

11'2" x 10'6"

Principal Bedroom

#### Bedroom 2 2.70m x 4.01m 8'11" x 13'2"

En-Suite 2 1.70m x 2.00m 5'7" x 6'7"

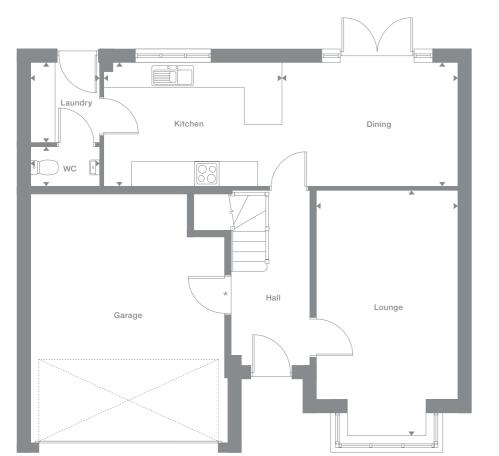
#### Bedroom 3 3.19m x 3.05m

10'6" x 10'0" Bedroom 4

#### 2.70m x 3.17m 8'11" x 10'5"

Bedroom 5 2.37m x 2.00m 7′10″ x 6′7″

#### Bathroom 2.24m x 1.87m 7'4" x 6'2"



#### Floor Space 1,464 sq ft

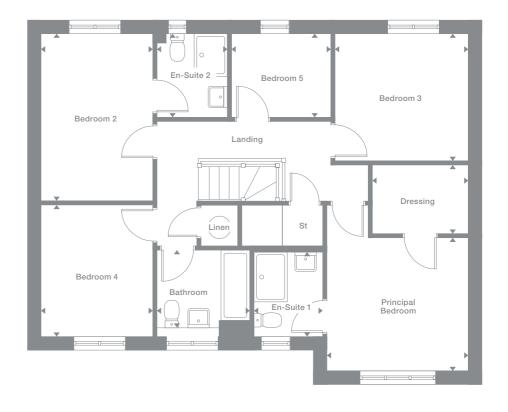
Elevational style and materials may vary depending on plot location. Please see Development Sales Manager for details

\* Optional garage door

Plots may be a mirror image of the floor plans. Please see Development Sales Manager for details



#### First Floor



### Denford

#### Overview

From the assured elegance of the baywindowed lounge to the five bedrooms, two of them en-suite and one with a dressing room, this is a breathtakingly impressive home. The L-shaped family kitchen, with its french doors and galley-style workspace, is perfect for large, lively gatherings.

#### G

Lounge 3.78m x 4.78m 12'5" x 15'8"

**Kitchen** 4.18m x 2.81m 13'9" x 9'3"

Laundry 1.88m x 1.74m 6'2" x 5'9"

Dining 4.04m x 2.81m 13'3" x 9'3"

Family 4.04m x 2.75m 13'3" x 9'0"

WC 1.88m x 0.97m 6'2" x 3'2"

#### Ground Floor

First Floor Principal Bedroom 3.78m x 3.12m 12'5" x 10'3"

> En-Suite 1 2.46m x 1.18m 8'1" x 3'10"

Dressing 1.67m x 2.17m 5'6" x 7'2"

Bedroom 2 3.03m x 3.65m 9"11" x 12"0"

En-Suite 2 1.96m x 1.51m 6'5" x 4'11"

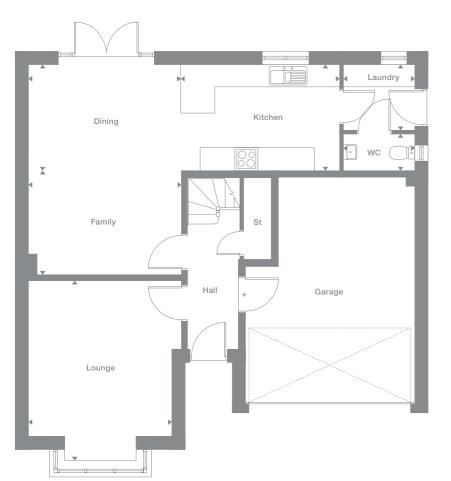
Bedroom 3 3.96m x 2.91m 13'0" x 9'7"

Bedroom 4 2.99m x 2.91m 9'10" x 9'7"

Bedroom 5 4.24m x 2.47m 13'11" x 8'1"

Bathroom 2.67m x 1.95m 8'9" x 6'5"

### **Ground Floor**



#### Floor Space 1,640 sq ft

Elevational style and materials may vary depending on plot location. Please see Development Sales Manager for details

\* Optional garage door

Plots may be a mirror image of the floor plans. Please see Development Sales Manager for details



#### First Floor



Photography represents typical Miller Homes' interiors and exteriors. All plans in this brochure are not drawn to scale and are for illustrative purposes only. Consequently, they do not form part of any contract. Room layouts are provisional and may be subject to alteration. Please refer to the 'Important Notice' section at the back of this brochure for more information.

Hartside View Notice' section at the back of this brochure for more information. Hartside View 47

## Thetford

#### Overview

In the imaginatively designed kitchen, the character of the room changes with movement from the family area, via the dining area with its french doors, to the practical galley kitchen. The principal bedroom, one of two with en-suite facilities, includes a luxurious walk-in dressing room.

Lounge 3.85m x 5.35m 12'8" x 17'7"

#### Kitchen 4.18m x 2.85m 13'9" x 9'4"

Laundry 1.92m x 1.85m 6'4" x 6'1"

#### Dining 4.07m x 2.85m 13'5" x 9'4"

Family 4.07m x 2.44m 13'5" x 8'0"

WC 1.92m x 0.90m 6'4" x 2'11"

#### **Ground Floor**

First Floor Principal Bedroom 3.85m x 3.15m 12'8" x 10'4"

## Dressing

1.67m x 2.21m 5'6" x 7'3"

### En-Suite 1

2.50m x 1.18m 8'2" x 3'10"

#### Bedroom 2 3.03m x 3.34m 9'11" x 11'0"

En-Suite 2 2.01m x 1.86m

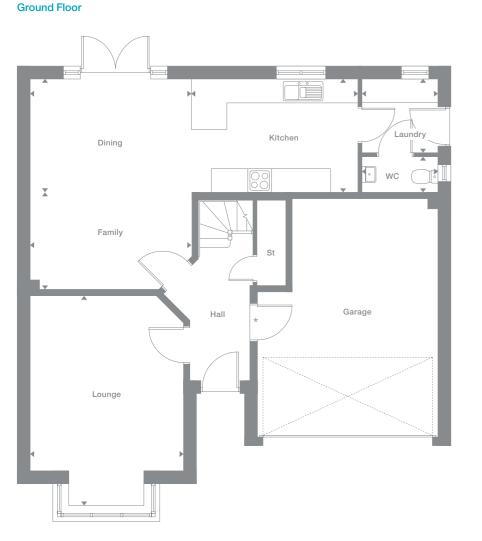
### 67" x 61" Bedroom 3

3.77m x 2.95m 12'5" x 9'8"

#### Bedroom 4 3.26m x 2.95m 10'8" x 9'8"

Bedroom 5 4.27m x 2.51m 14'0" x 8'3"

#### Bathroom 2.67m x 1.95m 8'9" x 6'5"



#### Floor Space 1,671 sq ft

Elevational style and materials may vary depending on plot location. Please see Development Sales Manager for details

\* Optional garage door

Plots may be a mirror image of the floor plans. Please see Development Sales Manager for details



#### First Floor



Photography represents typical Miller Homes' interiors and exteriors. All plans in this brochure are not drawn to scale and are for illustrative purposes only. Consequently, they do not form part of any contract. Room layouts are provisional and may be subject to alteration. Please refer to the 'Important Notice' section at the back of this brochure for more information.

## The Miller Difference

The Miller Difference Every home we build is the start of an adventure. For more than 85 years we've watched people stamp their individual personalities on the homes we build. What we create is your ready to be shaped starting point. Our job is to make sure it's the best one possible.

### Shaped around you

For more than three generations, we've been listening to our customers. We know what you expect: the highest quality materials, the most skilled workmanship, around your lifestyle.

Figures and statistics matter. We have, for example, a five star rating for Customer Satisfaction, the best possible, from the Home Builders Federation.

Built on trust

Even more important, though, is the feedback we get from our customers. After we've been with them on the journey from their first enquiry to settling into their new home, well over 90% say they would recommend us. That's the real measure of the trust they place

#### Helping where we can

You might already have a clear picture of life in your new home. Or it might be a blank canvas. Either way, getting there is an exciting journey of discovery. And we're here to help.

From the first time you contact us, whether by phone, video call or a tour of a show home, we'll be listening carefully. Only you know what you want, but we'll be working with you to achieve it.

And we'll still be on hand, ready to help, long after you move in, quietly sharing your pride and satisfaction

#### Pushing up standards

locations and superb architectural design to meticulous construction same high standards. work and exceptional finishes, our expertise is through your choices, widely acknowledged. Our award-winning developments embrace state-of-the art technologies and green thinking, but we never lose sight of the importance of craftsmanship. Every step is subject to rigorous Quality Assurance checks, and we reward our highly

trained teams for safe

and careful practice.

From beautiful

#### A smooth customer journey

Our award-winning service reflects the As we guide you decades of experience inform every step. So you can relax and enjoy the journey, knowing you have all the information you need.

#### With you every step of the way

After meeting your quickly be moulded to Development Sales your personal choices. Manager, who will help So will our service. you choose and buy Once you tell us how your new home, you'll you want to keep in be introduced to your touch, whether by Site Manager, who phone, text, email, will be responsible our custom designed for every aspect of app or via our website, the building work. that's how we'll keep They'll both be happy you regularly updated to answer any and informed. You'll questions you have. be able to access all the records of

#### Fully involved

what happens next.

Even before you move Your new home will in, there's the excitement of planning your interior. Choosing tiles and worktops, making decisions about appliances. We'll help wherever we can. Our Visualiser, for example, can help you make selections online then see them for real in the Sales Centre. Already, it's becoming your own, personal, space. meetings, and see

Make it your own

At a safe time during building, we'll invite you to visit your new home for a Progress Meeting where you can see the craftsmanship and attention to detail for yourself before it's covered up by fittings and finishes.

### A place to grow

For us, the mark of success is seeing every home become unique, an individual reflection of the people who live there, and watching it become part of a thriving community.

By creating sustainable homes, in sustainable communities, we're helping to build a sustainable future for everyone. Including ourselves.


















Local bars include the Tall Ships, a few yards away, and two traditional village pubs in Hart, while the town centre has a cosmopolitan choice of restaurants, cafés, bars, clubs and music venues. Entertainment ranges from live music at the Studio, and drama, comedy and dance at Hartlepool Town Hall Theatre, to exhibitions and festivals at the Borough Hall. There is also a seven-screen Vue cinema at the Marina. Sports and leisure amenities include a swimming pool and gym at Mill House Leisure Centre and the innovative Sports Domes in Seaton Carew, with their indoor football and golf domes, gym and restaurant.





Hartside View has outstanding access to outdoor attractions. South Crimdon Beach is a little over a mile away, and the popular resort of Seaton Carew and the nature reserves of Durham Coast and Seaton Dunes are all nearby. High Throston Golf Club and Hartlepool Golf Course are in easy reach, and the town parks feature play areas, a skatepark and a sculpture trail. Hart Reservoirs, close to the development, are popular with local anglers.













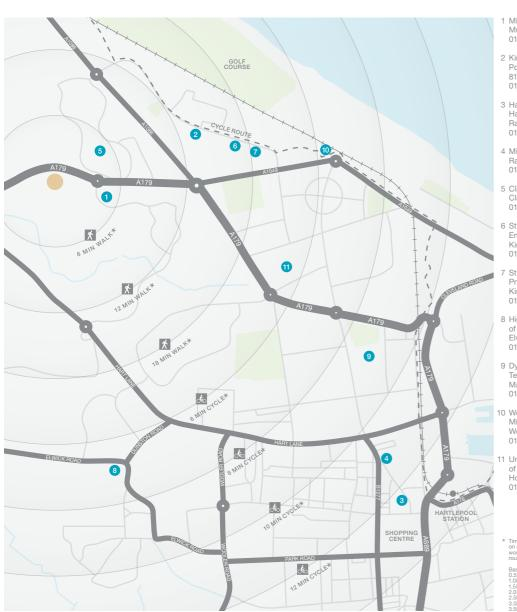


Clavering Primary School, rated 'Good' by Ofsted, and Hart Primary and St John Vianney RC Primary, both rated 'Outstanding', are all nearby. Secondary schools include High Tunstall College of Science and Dyke House Sports and Technology College, both assessed as 'good'. West View Millennium Surgery is one of several GP practices in Hartlepool, and the University Hospital, just over a mile away, has an Urgent Care Centre for minor injuries.

54 55 Hartside View


## Useful Contacts

When you leave the car at home and explore the local area by foot or bicycle, you get to know it so much better. And by using local shops and services, you'll help to keep the neighbourhood vibrant and prosperous. Every place has its own personality, and once you move in you'll soon find your favourite walks, and the shops you like best. As a starting point this map shows some of the most useful features and services within a short stroll or bike ride.



- 1 Middle Warren Pharmacy Mulberry Rise 01429 222 136
- 2 King Oswy Drive Post Office, 81 King Oswy Drive 01429 273 015
- 3 Hartlepool Town Hall Theatre, Raby Road 01429 890 000
- 4 Mill House Leisure Centre Raby Road 01429 223 791
- 5 Clavering Primary School Clavering Road 01429 743 000
- 6 St. Hild's Church of England School, King Oswy Drive 01429 273 041
- 7 St John Vianney Primary School, King Oswy Drive 01429 273 273
- 8 High Tunstall College of Science, Elwick Road 01429 261 446
- 9 Dyke House Sports and Technology College, Mapleton Road 01429 266 377
- 10 West View Millennium Surgery, West View Road 01429 890 400
- 11 University Hospital of Hartlepool, Holdforth Road 01642 617 617
- Times stated are averages base on approximate distances and would be dependent on the route taken.

Based on: 0.5km = 5 to 7 mins walk 1.0km = 10 to 14 mins wal 1.5km = 15 to 21 mins wa 2.0km = 5 to 8 mins cycle 2.5km = 6 to 10 mins cycl



Please refer to millerhomes.co.uk for the development opening times



# From the A1(M) junction 60

From junction 60, join the A689 for Hartlepool. After two miles, at the Sands Hall roundabout take the first exit onto the A177, for Coxhoe. One mile on, turn right for Sedgefield via the B1278, then at the next roundabout take the second exit, for Fishburn. Pass through Fishburn and, in Trimdon, at the crossroads turn right for Trimdon Station. Stay on this road for four and a half miles, then at the T-junction turn right onto B1280 and carry straight on for Hartlepool, crossing over the A19 then after 2 miles take the second exit at the roundabout and, half a mile on, Hartside View is on the right.

#### From Sunderland

Take the A19 southwards past Seaham and Murton. Pass the turn-off for Castle Eden, then three miles on turn left to join the A179 for Hartlepool. After two miles, take the second exit at the roundabout and, half a mile on, Hartside View is on the right.

Sat Nav: TS26 0BF









Registered Developer

#### Important Notice

Although every care has been taken to ensure the accuracy of all the information given, the contents do not form part of any contract, or constitute a representation or warranty, and, as such, should be treated as a guide only. Interested parties should check with the Development Sales Manager and confirm all details with their solicitor. The developer reserves the right to amend the specification, as necessary, without prior notice, but to an equal or higher standard. Please note that items specified in literature and showhomes may depict appliances, fittings and decorative finishes that do not form part of the standard specification. The project is a new development which is currently under construction. Measurements provided have not been surveyed on-site. The measurements have been taken from architect's plans, and, as such, may be subject to variation during the course of construction. Not all the units described have been completed at the time of going to print and measurements and dimensions should be checked with the Development Sales Manager and confirmed with solicitors.

the place to be

We've been building homes since 1934, that's three generations of experience. We've learned a lot about people and that's made a big difference to what we do and how we do it.

We're enormously proud of the homes we build, combining traditional craftsmanship with new ideas like low carbon technologies. The big difference is that we don't stop caring once we've finished the building, or when we've sold the house, or even once you've moved in. We're there when you need us, until you're settled, satisfied and inviting your friends round.



#### Development Opening Times

Please see millerhomes.co.uk for development opening times or call 03301 620 946

Sat Nav: TS26 0BF

This brochure is printed on GaleriArt and contains material sourced from responsibly managed forests. It's certified by the Forest Stewardship Council, an organisation dedicated to promotting responsible forest management and manufacture of wood products, like paper. It's a small thing, we know, but enough small things make a big difference. Please recycle this brochure and help make that difference.

millerhomes.co.uk

## millerhomes