# **D'Urton Manor**

Eastway, Fulwood, Preston, PR2 9BH







Image shown is for illustrative purposes only.

Welcome to D'Urton Manor.

We go to great lengths to craft beautiful, well-built homes that are anything but standard.

Built with modern living in mind, think spacious, open plan living areas that offer the flexibility to live your way. All finished with the highest attention to detail and a specification that includes more than you'd expect.

Our expertly crafted, eye-catching exteriors are a cut above the rest, with generous gardens and details that make your home feel unique.

Discover your forever home at D'Urton Manor, Fulwood.



"When designing our house types we want to create spaces that appeal to modern families. Open plan, flexible layouts with space for the whole family to live comfortably. That's exactly what we have created with the Story Collection, and we couldn't be more proud."

Andrew Hewson, Head of Design

Step inside a Story home and you will find a high specification, with more included than you might think. Here are just a few of our favourite features...



Designer kitchens with Bi-fold or French doors





Higher ceilings creating lots of natural light



Open plan flexible living



Porcelanosa bathroom tiles



High-quality materials



Beautiful street scenes



Larger turfed gardens and paved patio areas



Relaxed spacious lounges

### Our homes at D'Urton Manor.





#### The Sutton

5-bedroom detached house Detached double garage



#### The Pennington

5-bedroom detached house Detached double garage



5-bedroom detached house Large integral garage



#### The Masterton

5-bedroom detached house Integral double garage



4-bedroom detached house Integral single garage



#### The Hewson

4-bedroom detached house Integral single garage



#### The Jefferson

4-bedroom detached house Attached double garage



#### The Gibson

4-bedroom detached house Detached or linked single garage



#### The Sanderson

4-bedroom detached house Integral single garage



#### The Wilson

4-bedroom detached house Detached or linked single garage



4-bedroom townhouse Driveway parking



### The Cooper

3-bedroom detached house Detached or linked single garage and/or driveway parking



#### The Spencer

3-bedroom semi-detached house Driveway parking



## The Pennington

5-bedroom detached house with detached double garage Total Floor Area: 202 sq m (2169 sq.ft.)







### The Charlton

5-bedroom detached house with large integral garage Total Floor Area: 177 sq m (1905 sq.ft.)









#### Ground floor

 Lounge:
 4280 x 5760
 [14'-1" x 18'-11"]

 Kitchen:
 3605 x 4332
 11'-10" x 14'-3"]

 Dining/family area:
 7200 x 3657
 [23'-8" x 12-0"]

 Study:
 3380 x 4022
 [11'-1" x 13'-2"]



#### First floor

 Main bedroom:
 4279 x 5184
 [14'-1" x 17'-0"]

 Bedroom 2:
 4395 x 2793
 [14'-5" x 9'-2"]

 Bedroom 3:
 2603 x 5042
 [8'-7" x 16'-7"]

 Bedroom 4:
 2553 x 4411
 [8'-5" x 14'-6"]

 Bedroom 5:
 2801 x 3425
 [9'-2" x 11'-3"]



#### Ground floor

 Lounge:
 3675 x 5486
 [12'-1" x 18'-0"]

 Kitchen:
 3668 x 3600
 [12'-1" x 11'-10"]

 Dining/family area:
 3596 x 5425
 [11'-10" x 17'-10"]

 Study:
 2593 x 2484
 [8'-6" x 8'-2"]



#### First floor

 Main bedroom:
 4393 x 4960
 [14'-5" x 16'-3"]

 Bedroom 2:
 4395 x 2793
 [14'-5" x 9'-2"]

 Bedroom 3:
 2515 x 4557
 [8'-3" x 15'-0"]

 Bedroom 4:
 2529 x 3890
 [8'-4" x 12'-9"]

 Bedroom 5:
 2801 x 3460
 [9'-2" x 11'-4"]

### **The Masterton**

5-bedroom detached house with integral double garage Total Floor Area: 168 sq m (1803 sq.ft.)







### The Lawson

4-bedroom detached house with integral single garage
Total Floor Area: 154 sq m (1660 sq.ft.)











#### First floor

Lounge: 4912 x 3962 [16'-2" x 13'-0"] Kitchen/family area: 5068 x 4681 [16'-8" x 15'-4"] Dining: 2865 x 3206 [9'-5" x 10'-6"]

Ground floor

 Main bedroom:
 3491 x 5335
 [11'-6" x 17'-6"]

 Bedroom 2:
 2893 x 4269
 [9'-6" x 14'-0"]

 Bedroom 3:
 5067 x 3588
 [16'-8" x 11'-9"]

 Bedroom 4:
 3178 x 2907
 [10'-5" x 9'-7"]

 Bedroom 5:
 2581 x 2907
 [8'-6" x 9'-7"]





### Ground floor

 Lounge:
 3605 x 5171
 [11'-10" x 17'-0"]

 Kitchen:
 3755 x 3572
 [12'-4" x 11'-9"]

 Dining:
 3720 x 2912
 [12'-3" x 9-7"]

 Family area:
 3720 x 2464
 [12'-3" x 8'-1"]

#### First floor

 Main bedroom:
 4055 x 5732
 [13'-4" x 18'-10"]

 Bedroom 2:
 3861 x 3092
 [12'-8" x 10'-2"]

 Bedroom 3:
 2792 x 4167
 [9'-2" x 13'-8"]

 Bedroom 4:
 2792 x 3400
 [9'-2" x 11'-2"]


### The Hewson

Total Floor Area: 145 sq m (1561 sq.ft.)









### The Gibson

4-bedroom detached house with detached or linked single garage Total Floor Area: 136 sq m (1467 sq.ft.)









3380 x 4375 [11'-1" x 14'-4"]

3150 x 3296 [10'-4" x 10'-10"]

2593 x 4507 [8'-6" x 14'-10"]

2813 × 3520 [9'-3" × 11'-17"]

Ground floor

Lounge:

Kitchen:

Dining:

Family area:



### First floor

Main bedroom: 4412 x 5615 [14'-6" x 18'-5"] Bedroom 2: 3357 x 3845 [11'-0" x 12'-7"] 3809 x 2800 [12'-6" x 9'-2"] Bedroom 3: 2929 x 4005 [9'-7" x 13'-2"] Bedroom 4:



#### Ground floor

Lounge: 3380 x 5387 [11'-1" x 17'-8"] Kitchen: 3168 x 3392 [10'-5" x 11'-2"] 4487 x 3693 [14'-9" x 12'-2"] Dining/family area: Study: 1977 x 2844 [6'-6" x 9'-4"]



#### First floor

3380 x 5063 [11'-1" x 16'-7"] Main bedroom: 2941 x 4275 [9'-8" x 14'-0"] Bedroom 2: Bedroom 3: 3029 x 2791 [9'-11" x 9'-2"] Bedroom 4: 2373 x 2791 [7'-9" x 9'-2"]

### **The Sanderson**









### The Wilson

4-bedroom detached house with detached or linked single garage Total Floor area: 132 sq m (1425 sq.ft.)









#### Ground floor

3605 x 4529 [11'-10" x 14'-10"] Lounge: 3268 x 3961 [10'-9" x 13'-0"] Kitchen: 4388 x 3061 [14'-5" x 10'-1"] Dining/family area:



#### First floor

Main bedroom: 3605 x 4591 [11'-10" x 15'-1"] Bedroom 2: 2679 x 4448 [8'-10" x 14'-7"] Bedroom 3: 2679 × 3906 [8'-10" × 12'-10"] Bedroom 4: 2658 x 3314 [8'-9" x 10'-11"]



#### Ground floor

3693 x 5012 [12'-1" x 16'-5"] Lounge: 3200 x 3400 [10'-6" x 11'-2"] Kitchen: Dining/family area: 6063 x 3130 [19'-11" x 10'-3"]



#### First floor

Main bedroom: 3886 x 3605 [12'-9" x 11'-10"] 3243 x 3605 [10-8"' x 11'-10"] Bedroom 2: 3800 x 2837 [12'-6" x 9'-4"] Bedroom 3: Bedroom 4: 3192 x 2837 [10'-6" x 9'-4"]

### **The Emmerson**









## **The Cooper**


3-bedroom detached house with detached or linked single garage and/or driveway parking Total Floor Area: 96 sq m (1031 sq.ft.)

















### Ground floor

4775 × 5242 [15'-8" × 17'-3"'] Lounge/dining: 2550 x 5413 [8'-4" x 17'-9"] Kitchen/breakfast:

#### First floor

Bedroom 2: 2625 × 4086 [8'-7" × 13'-5"] 2625 x 3819 [8'-7" x 12'-6"] Bedroom 3: 2062 × 3166 [6'-9" × 10'5"] Bedroom 4:

#### Second floor

Main bedroom: 3562 x 7220 [11'-8" x 23'-8"]

#### Ground floor

3023 x 5742 [9'-11" x 18'10"'] Lounge: 2720 x 5742 [8'-11" x 18'-10"] Kitchen/dining:

#### First floor

Main bedroom: 2782 x 4179 [9'-2" x 13'-9"] 3173 x 3015 [10'-5" x 9'-11"] Bedroom 2: 3173 x 2639 [10'-5" x 8'-8"] Bedroom 3:

## The Spencer

Total Floor Area: 89 sq m (960 sq.ft.)









### The Fraser

3-bedroom semi-detached or mews house with driveway parking Total Floor area: 76 sq m (816 sq.ft.)









#### Ground floor

3105 x 4962 [10'-2" x 16'-4"] Lounge: 2525 x 3774 [8'-3" x 12'-5"] Kitchen/dining: 2700 x 3280 [8'-10" x 10'-9"] Family area:



#### First floor

Main bedroom: 3080 x 3806 [10'-1" x 12'-6"] Bedroom 2: 2739 x 3248 [9'-0" x 10'-8"] 2398 x 2192 [7'-10" x 7'-2"] Bedroom 3:



#### Ground floor

4664 x 3132 [15'-4" x 10'-3"] Lounge: 2505 x 4783 [8'-3" x 15'-8"] Kitchen/dining area:



#### First floor

Main bedroom: 2523 x 4250 [8'-3" x 13'-11"] Bedroom 2: 2523 x 3654 [8'-3"x 12-0'] 2052 x 3122 [6'-9" x 10'-3"] Bedroom 3:

## The Bailey

2-bedroom semi-detached or mews house with driveway parking Total Floor area: 64 sq m (691 sq.ft.)









#### Ground floor

4115 x 2804 [13'-6" x 9'-2"] Lounge: 3059 x 4763 [10'-1" x 15'-8"] Kitchen/dining area:



#### First floor

3127 × 4110 [10'-3" × 13'-6"] Main bedroom: 1900 x 3457 [6'-3" x 11'-4"] Bedroom 2:

Build quality with no comparison.



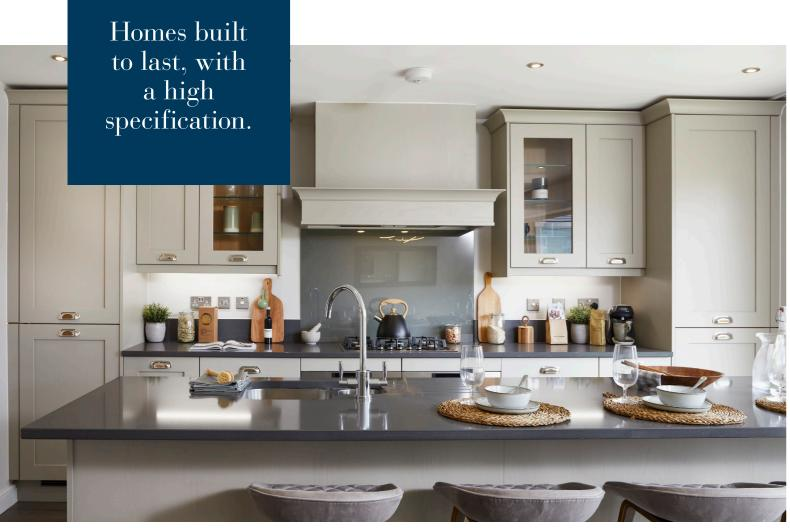


Image shown is for illustrative purposes only.

Of course, every home is unique. But with a new Story home, you'll discover some elements are shared. Like open plan living areas that radiate light and space. Well-designed kitchens that deliver practicality and durability. Beautifully designed bathrooms and en-suites that take centre stage. Plus with media plates and a centrally located router, our homes are made with modern living in mind. Bi-fold or French doors also come as standard, helping to create a seamless link between your home and garden.

What's more, when you buy a new Story home, you have the opportunity to personalise your home even further with our choices, upgrades and optional extras which can be incorporated seamlessly into your new home.

It's not only our high specification that's well

considered. Our homes are built with sustainability in mind, with the aim of helping the environment and saving you

A new build is more economical to run than an older property, using less energy and producing significantly lower CO 2 emissions, meaning lower running costs. Energy saving features could include:

- High levels of thermal efficiency
- 'A' rated kitchen appliances (majority of appliances)
- Dual flush toilets
- 100% energy efficient lighting

Each home at D'Urton Manor is built with thermally-efficient building materials, and has a smart meter installed, so you can monitor your energy consumption. This, along with water-saving appliances and an airtight design, will give you all the benefits of a new build home.









			The Bailey**	The Fraser**	The Spencer	The Cooper	The Emmerson	The Wilson	The Sandersor	The Gibson	The Hewson	The Lawson	The Masterton	The Charlton	The Penningto
	Cast stone/features	Cast stone & / or brick features to front elevations													
	Bi-fold/French doors	White French doors		=		=	-	-	-	-	-	-	-	-	-
		White bi-fold doors	-	-	-	-	=				-				=
Doors, joinery and finishes	External doors - front	Single cottage rectangle style obscure glaze coloured composite door with multi-point locking system (white finish inside)	-	-	-	-	-	-	•	-	-		-		•
and fii	External doors - rear	White half glaze style PVCu door with Cotswold obscure pattern and glazing with multi-point locking system	-	-	-	*	-	•	•		•		-	•	=
inery	Internal doors	White Canterbury style 4-panel wood-grain finish doors with chrome lever door handle	•	•	•	-	•	•	•		•		-	•	-
<u>, i</u>	Roof windows	White skylights	-	-	-	=	=	-	-	-	-	-	-	_	-
Doors	Architrave and skirting boards	White MDF 69x19mm architrave and 119x19mm skirting	=	•	=	-	=	-	-	=	•	•	•	•	-
	Staircase	White painted softwood spindles with oak newel post and handrail finished with clear varnish	•	•	•	-	•	•		-	•	•	•	•	-
	Ceilings	White matt emulsion to all ceilings													
	Walls	Jasmine white matt emulsion to all walls													
	Kitchen	Range of kitchens in a contemporary layout with matching panels, corners and plinths		•			•	•	•		•				-
		Range of kitchens with a handless option in a contemporary layout, all with matching panels, corners and plinths	<b>A</b>	<b>A</b>	<b>A</b>	<b>A</b>	<b>A</b>	<b>A</b>	<b>A</b>	<b>A</b>	<b>A</b>	<b>A</b>	<b>A</b>	<b>A</b>	<b>A</b>
		Alternative traditional kitchen design and layout with choice of complimenting door styles all with matching panels, corners and plinths	-	-	-	-	-	<b>A</b>	<b>A</b>	<b>A</b>	<b>A</b>	<b>A</b>	<b>A</b>	<b>A</b>	<b>A</b>
	Work surfaces and upstand	38mm laminate worktops													
		100mm upstand to match worktop choice													
	Hob splashback	Glass splashback behind hob in grey						-			-	-		-	-
es	Lights to underside of kitchen wall units	Feature lighting to the underside of kitchen wall unit as per kitchen design	-	•	-	-	-	-	•	-	•			•	-
ppliances	Sink	Polar white or stone grey Franke fragranite 1.5 bowl with mixer tap to main kitchen and Franke fragranite single bowl to utility area (where applicable)	-	-	-	-	-	-	-	-	-	•	•	•	•
Kitchen and a	Oven	AEG single oven				-	-	-	-	-	-	-	-	_	-
n a		Dual AEG single ovens – stacked in tall housing unit	-	-	-				-	-	-		-	_	-
che		Dual AEG single ovens – side by side	-	-	_	-	_	-				-			
₹		Zanussi single oven		-	-	-	-	-	-	-	-	-	-	_	-
	Hob	AEG 60cm induction hob	-	-											
		Zanussi 60cm gas hob		-	-	-	-	-	-	-	-	-	-	_	-
	Cooker hood	Electrolux 90cm chimney hood	-	-							-	-		-	-
		Electrolux 90cm island extractor hood	-	-	-	-	-	-	-	-			-		
		Electrolux 60cm chimney extractor			-	-	-	-	-	-	-	-	-	_	-
	Integrated dishwasher	AEG integrated dishwasher													
	Integrated fridge/ freezer	AEG 50/50 integrated fridge freezer	-	-	•	=	•	•	•		•				-
	Integrated washing machine	Electrolux integrated washing machine	<b>A</b>	<b>A</b>	<b>A</b>	<b>A</b>	<b>A</b>	<b>A</b>	•	•	<b>A</b>	•	-	=	-

Please note that our specification is dependent on house type design. This specification relates to the majority of homes, however, we advise checking the individual plot specification and build stage with your Sales Executive.

\*\*This specification does not apply to affordable discount to market value homes. Please speak to our Sales Executive

Available as standard

<sup>▲</sup> Available as an upgrade

Not available

### We know the difference is in the detail.









			The Bailey**	The Fraser**	The Spencer	The Cooper	The Emmerson	The Wilson	The Sanderson	The Gibson	The Hewson	The Lawson	The Masterton	The Charlton	The Pennington
	Bathroom basin	Free standing white basin and pedestal to bathroom/ en-suite/cloakroom with chrome mixer tap	•		•	-	•				•	•	•	•	•
	WC	Free standing white WC suite with soft close toilet seat to bathroom, en-suite and cloakroom	•		•	-	•				•	•			•
'are	Bath	Double ended bath with centrally located chrome bath mixer tap and low-level shower hose/handset	•		-	-	•	-		-		•	-	-	=
sanıtaryw	Showering cubicle to bathroom and en-suite	Separate shower cubicle with low-entry shower tray. Glazed shower screen and thermostatically controlled shower valve with dual handset – high level shower head and mid-height shower handle	-	_			-	-	-	=	-	-	-	-	-
ana	Shower over bath	Shower over bath with high level shower handset with glazed shower screen	-	-	-	-	-	_	_	_	-	-	-	-	-
barnroom and sanitaryware	Wall tiles to bathroom	Full height tiles to all shower enclosures with feature tiling to the back wall. Full height feature tiles to back of bath wall with bath return walls in plain tiles. WC and basin walls to be half tiled	-	•	•	-	-	•	•	•	-	-	-	-	•
	Wall tiles to en-suite	Fully tiled walls to shower enclosure with feature tiles to the back wall enclosure. WC and basin walls to be half tiled	-	-	-	-	•	•	•	•		•	-	-	•
	Wall tiles to cloakroom	Splashback to wash basin	-	-	-	-	-	-	-	-	=	-	=	-	-
	Central heating	Full gas central heating Vaillant system – combi boiler									-	-	-	-	-
		Full gas central heating Vaillant system — system boiler with mains pressure hot water cylinder	-	-	-	-	-	-	-	-		•	•	-	•
lng		Single zone central heating system	-				-	-	-	-	-	-	-	-	-
Tearing		Dual zone central heating system	-	-	-	-									
	Towel rails	Chrome towel warmer to bathroom													
		Chrome towel warmer to en-suite	-				-					-			-
	Radiator	White radiator to en-suite	_	-	-	-	=	-	-	-	-	_	-	-	
	Electrical sockets/ switch plates	White plastic electrical sockets/switch plates throughout	•	•	-	-	•	-		-	•	•		-	-
		USB sockets to kitchen x 1, lounge x 1 and master bedroom x 2 sockets	•	•	-	-	•		•	-	•	•	=	-	-
	BT/phone point	BT point to lounge (NB first point will be standard BT box)		-	-	-	•	=	•	-	•	•	-	-	-
Electrical		Media plate to lounge area and family room (where applicable) — including 2 double sockets, data and TV points. Please refer to electrical layout	-	-	-	-	-	•	-		-	-	-	-	•
		Media plate to lounge area including 2 double sockets, data and TV points. Euro Outlet Plate to main bedroom (where applicable) including data and TV points. Please refer to electrica layout	•	-	-	-	-	-	-	-	-	-	-	-	-
	TV point	TV point to selected locations	-	-		-	-								=
	Cat 6 cabling	Cabling to two points which can be utilised to carry data to your TV or internet device	•		•	-	•					•	•		•
	Downlighters to kitchen and wet rooms	Brushed stainless steel LED downlighters to kitchen, bathroom and en-suite	-	-	-	-	•	•		-	-	•	-	-	-

			The Bailey**	The Fraser**	The Spencer	The Cooper	Th Emmerso	The Wilson	The Sanders	The Gibson	The Hewson	The Lawson	The Mastert	The Charltor	The Penning
	Fencing and gates	Close boarded or feather edge boarded 1.8m high fence or wall with timber gate. Please refer to site layout		•	-	-	•	-	•	-	-	•	•	•	-
	Front garden	Turf to front, side and rear garden					-			-	-				
WOLKS	Outside tap	To be fitted on rear elevation kitchen window of property (where kitchen not on rear elevation, tap to be fitted in agreed location to rear/side of property in accordance with working drawings) and insulated accordingly	-	•	•	•	-	-	-	-	-	•	•	•	•
	Garages	Power and light to all integral and detached garages	-	_	*	*	-			-	-				
5	Garage door	Retractable style garage door finished in a range of colours. Please refer to site layout for details	-	-	*	*	-	-	-	-	-	•		•	-
	Paving	Buff textured concrete paving					-								
	Driveway	Block paved driveway	-				-			-					
	Doorbell	Bell push with transformer	-				-			-	-				
	Burglar alarm	Mains wired burglar alarm	<b>A</b>	<b>A</b>	<b>A</b>	<b>A</b>	<b>A</b>			-	-				
	External lights	External coach lantern	-				-			-	-				
		Black coach lamp	-	-	-	-	-	-		<b>A</b>		-			

Please note that our specification is dependent on house type design. This specification relates to the majority of homes, however, we advise checking the individual plot specification and build stage with your Sales Executive.

\*\*This specification does not apply to affordable discount to market value homes. Please speak to our Sales Executive.

- ▲ Available as an upgrade
- Not available



Image shown is for illustrative purposes only.



### Design your dream kitchen from the comfort of your home.

We know how precious your time is, so we've created a kitchen designer tool that allows you to see your choice of stylish kitchen cupboards, worktops, flooring and appliances in a typical 3, 4 or 5-bedroom Story home.

At the touch of a button you can visualise your perfect kitchen, share it with your friends for that all important second opinion, and send your favourite choices to your Sales Executive.

Plus, our customer account area allows you to search for your perfect Story home, save your favourite plots and keep track of everything all in one place.



Get started here.

Image shown is for illustrative purposes only.



# Founded in 1987.

# We are passionate about building homes that we are proud to put our name to.

Our mission is to design and build quality homes that people aspire to live in. Homes that are designed for modern living, and built to be anything but standard, with flexible layouts, integrated appliances and high-quality materials.

We have been successfully building homes that stand out from the crowd across Cumbria, the North West, North East and Southern Scotland for thirty five years. But we would not be where we are today without our people, our craftsmen, our suppliers, and, of course, our customers.

Our passion, commitment and enthusiasm drives us to be the best and create spaces that people are proud to call home. We are one team, working together to 'do it right', and our exceptional quality and attention to detail runs through everything we do.

Customer satisfaction has always been one of our key strengths, and we regularly receive superb feedback from our customers. We use this to help us make continuous improvements to our homes and our after-sales service.

#### Taking care of you

Our reputation is firmly built on the quality of our exceptional homes and our high standards of customer service. Before you move in, you'll be provided with a comprehensive 'Home Information File' that explains everything about your new home and what you can expect throughout your customer journey.

Prior to moving in you will receive a home demonstration from your Site Manager and Sales Executive, who will answer any questions you might have about your new Story home.

#### Going the extra mile

We pride ourselves on providing a friendly, easily accessible, knowledgeable and efficient service for our customers. As well as care and support from our Sales team during your purchase, our local and dedicated team of advisors and technicians will also be here to take care of you after you have moved in.







29



### What's around D'Urton Manor?

Situated in the desirable district of Fulwood, D'Urton Manor is a picturesque development with feature ponds and open spaces, and is nearby to Preston city centre and all it has to

Just four miles away, the development has excellent commuter links to Preston city centre and is close to the M6 and M55 motorways.

D'Urton Manor is ideally situated for those who enjoy outdoor living; Fulwood is a leafy district and has many green outdoor spaces. Also, one

Amenities	Ż.
Booths Supermarket	0.8 miles
Royal Preston Hospital	1 mile
The Dentists, Fulwood	2.1 miles
Haighton Manor Restaurant	2.2 miles
North Preston Medical Practice	2.5 miles

ıl	<b>††</b>
oool	15.3 miles
ster	19.6 miles
nester	38 miles
n	38 miles

of the region's best golf courses, Preston Golf Club, is a stone's throw away, set in 120 acres of stunning tranquil parkland.

A wide variety of excellent eateries are close by, and a Booths around the corner as well as an array of local independent stores.

There are outstanding primary and secondary schools close by, including Sherwood Primary School and Archbishop Temple School, making D'Urton Manor the perfect place to call home.

Attractions	
Highgate Wood	2 miles
Preston City Centre	2.6 miles
Ribby Hall Village Spa	10.2 miles
Blackpool Zoo	15.8 miles
Lytham St Annes	16.3 miles

Schools	
St Peter's Church of England	0.6 miles
Sherwood Primary School	0.8 miles
Preston College	1.4 miles
Fulwood Academy	1.7 miles
University of Central Lancashire	3 miiles



# Get directions to D'Urton Manor & find out what it's like to live in Fulwood.

Images shown are for illustrative purposes only. Story Homes has made every effort to ensure accuracy of information contained in this brochure, we reserve the right to amend and update the specification or layout without prior notification. The information contained herein is for guidance only and its accuracy is not guaranteed and does not constitute a contract, part of a contract or warranty.

56 miles

Floorplans and dimensions are taken from architectural drawings and could vary during construction. Dimensions are not intended to be used for carpet sizes, appliance space or items of furniture. Bathroom and kitchen layouts are indicative only and do not form any part of your contract. Please speak to a member of the sales team for plot specific information. You should take appropriate advice to verify any information which you wish to rely. DM/1022

## **D'Urton Manor**

Eastway, Fulwood, Preston, PR2 9BH

01772 978120 durtonmanor@storyhomes.co.uk storyhomes.co.uk

