# Partridge Walk

Beaconside





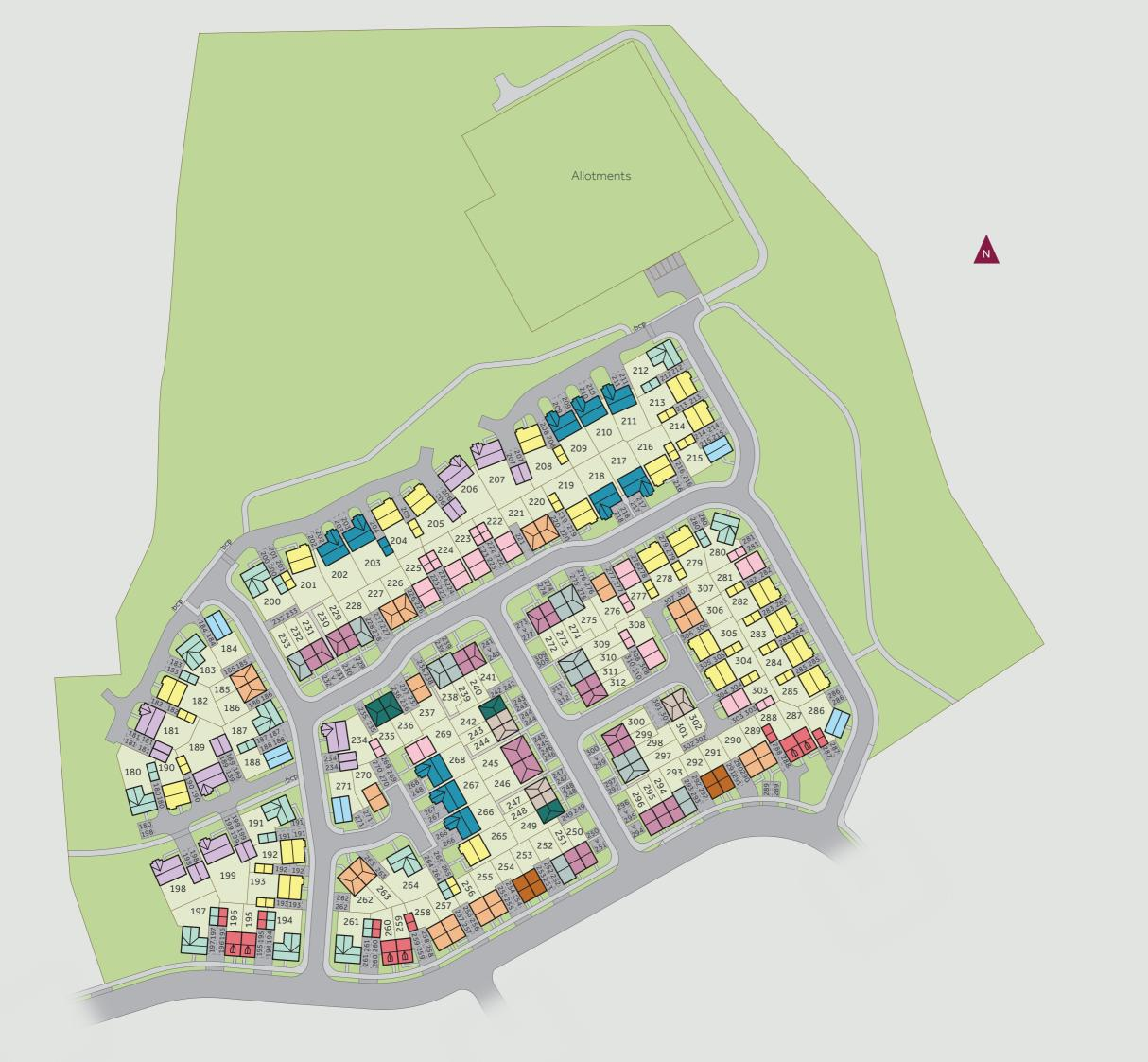


# Development plan



Beaconside, Staffordshire ST16 1GZ | 01785 530 001





## Partridge Walk Beaconside

Development layout

#### 4 bedroom home

- The Aslin
- The Mylne
- The Grainger
- The Pembroke
- The Knightley
- The Cottingham

#### 3 bedroom home

- The Becket
- The Elmslie
- The Eveleigh

#### 2 bedroom home

- The Hardwick
- The Cartwright

### Pre-sold homes

- 2 bedroom homes
- 3 bedroom homes

**bcp** bin collection point

This plan has been produced for home identification purposes only and is not to scale. The development layout, landscaping and tenure of all dwellings may be subject to change throughout the course of the development. Finishes and materials may vary from those shown on the plan. Please check the details of your chosen plot and housetype with the sales consultant. Development layout plan correct at time of production.



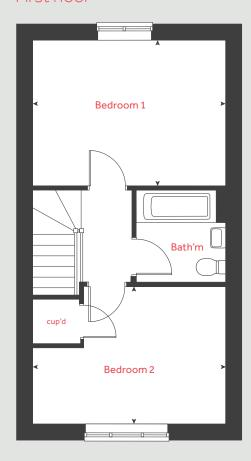
## The Hardwick

2 bedroom home

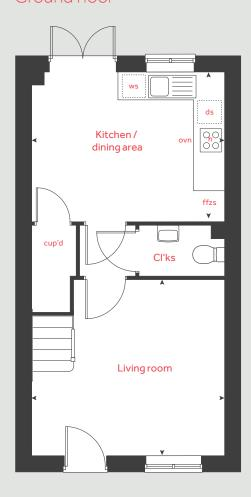
## Partridge Walk

Beaconside, Staffordshire ST16 1GZ | 01785 530 001





### Ground floor



## The Hardwick

2 bedroom home

Homes 243, 244, 247, 248, 301 & 302

#### Ground floor

Kitchen / dining area

4.08m x 3.14m 13′ 5″ x 10′ 4″

Living room

4.08m x 3.70m 13′ 5″ x 12′ 1″

First floor

Bedroom 1

4.08m x 3.15m 13′ 5″ x 10′ 4″

Bedroom 2

4.08m x 2.68m 13′ 5″ x 8′ 10″

 h
 hob
 ffzs
 fridge freezer space

 ovn
 oven
 cup'd
 cupboard

 ws
 washing machine space
 ✓ ➤
 measuring points

 ds
 dishwasher space

The floorplan has been produced for illustrative purposes only. Room sizes shown are between arrow points as indicated on plan. The dimensions have tolerances of + or -50mm and should not be used other than for general guidance. If specific dimensions are required, enquiries should be made to the sales consultant. The floor plans shown are not to scale. Measurements are based on the original drawings. Slight variations may occur during construction.

The illustrations shown are computer generated impressions of how the property may look and are indicative only. External details or finishes may vary on individual plots and homes may be built in either detached or attached styles depending on the development layout. Exact specifications, window styles and whether a property is left or right-handed may differ from plot to plot. Please speak to our sales consultant for specific plot details.

Produced by Vistry Group Design Studio.

When you have finished with this leaflet please recycle it. NBEAC DS05149 / 01.24  $\,$ 





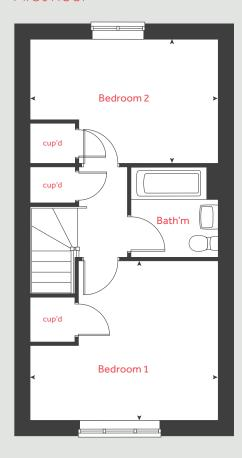
# The Cartwright

2 bedroom home

Partridge Walk

Beaconside, Staffordshire ST16 1GZ | 01785 530 001







## The Cartwright

2 bedroom home Homes 291, 292, 253 & 254

#### Ground floor

Kitchen / dining area

4.82m x 2.13m 15' 10" x 7' 0"

Living room

4.20m x 3.58m 13'9" x 11'9"

#### First floor

Bedroom 1

4.20m x 3.58m 13'9" x 11'9"

Bedroom 2

4.20m x 2.76m 13'9"×9'1"

h	hob	cup'd	cupboard
ovn	oven	WS	washing machine space
ffzs	fridge freezer space	< ≻	measuring points
ds	dishwasher space		

The floorplan has been produced for illustrative purposes only. Room sizes shown are between arrow points as indicated on plan. The dimensions have tolerances of + or -50mm. and should not be used other than for general guidance. If specific dimensions are required, enquiries should be made to the sales consultant. The floor plans shown are not to scale. Measurements are based on the original drawings. Slight variations may occur during construction.

The illustrations shown are computer generated impressions of how the property may look and are indicative only. External details or finishes may vary on individual plots and homes may be built in either detached or attached styles depending on the development layout. Exact specifications, window styles and whether a property is left or right-handed may differ from plot to plot. Please speak to our sales consultant for specific plot details.

Produced by Vistry Group Design Studio.

When you have finished with this leaflet please recycle it. NBEAC DS05149 / 01.24





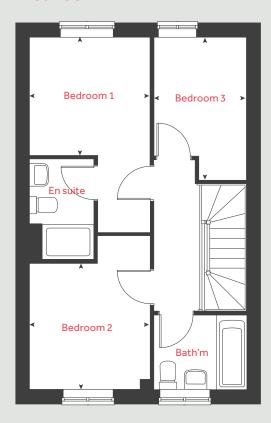
# The Eveleigh

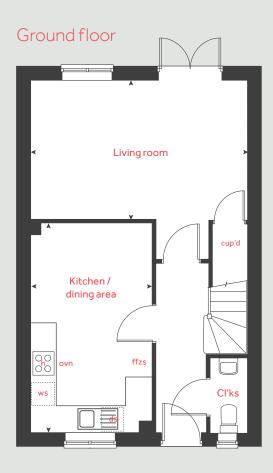
3 bedroom home

Partridge Walk

Beaconside, Staffordshire ST16 1GZ | 01785 530 001







## The Eveleigh

3 bedroom home Homes 235, 236, 242 & 249

#### Ground floor

Kitchen / dining area

4.78m x 2.80m 15' 8" x 9' 2"

Living room

4.98m x 3.19m 16' 4" x 10' 6"

#### First floor

Bedroom 1

2.77m x 2.71m 9' 1" x 8' 11"

Bedroom 2

2.89m x 2.77m 9' 6" x 9' 1"

Bedroom 3

3.19m x 2.12m 10' 6" x 7' 0"

 h
 hob
 ws
 washing machine space

 ovn
 oven
 cup'd
 cupboard

 ffzs
 fridge freezer space
 ✓ ➤
 measuring points

 ds
 dishwasher space

The floorplan has been produced for illustrative purposes only. Room sizes shown are between arrow points as indicated on plan. The dimensions have tolerances of + or -50mm and should not be used other than for general guidance. If specific dimensions are required, enquiries should be made to the sales consultant. The floor plans shown are not to scale. Measurements are based on the original drawings. Slight variations may occur during construction.

The illustrations shown are computer generated impressions of how the property may look and are indicative only. External details or finishes may vary on individual plots and homes may be built in either detached or attached styles depending on the development layout. Exact specifications, window styles and whether a property is left or right-handed may differ from plot to plot. Please speak to our sales consultant for specific plot details.

Produced by Vistry Group Design Studio.

When you have finished with this leaflet please recycle it. NBEAC DS05149 / 01.24  $\,$ 





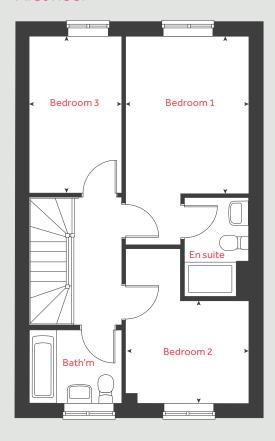
## The Elmslie

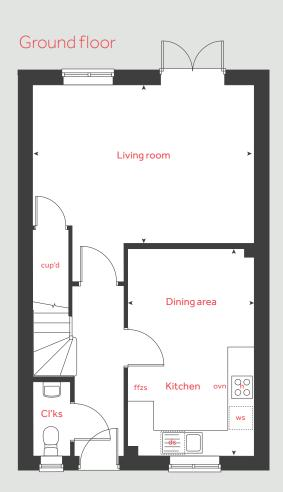
3 bedroom home

Partridge Walk

Beaconside, Staffordshire ST16 1GZ | 01785 530 001







## The Elmslie

### 3 bedroom home

Homes 185, 186, 220, 221, 226, 227, 237, 255, 256, 257, 258, 262, 263, 270, 276, 289, 290, 306 & 307

#### Ground floor

Kitchen / dining area

4.76m x 2.91m 15' 7" x 9' 7"

Living room

5.09m x 3.63m 16' 9" x 11' 11"

#### First floor

Bedroom 1

3.66m x 2.86m 12' 0" x 9' 4"

Bedroom 2

2.85m x 2.37m 9' 4" x 7' 9"

Bedroom 3

3.65m x 2.15m 12' 0" x 7' 1"

 h
 hob
 ws
 washing machine space

 ovn
 oven
 cup'd
 cupboard

 ffzs
 fridge freezer space
 ✓ ➤
 measuring points

 ds
 dishwasher space

The floorplan has been produced for illustrative purposes only. Room sizes shown are between arrow points as indicated on plan. The dimensions have tolerances of + or -50mm and should not be used other than for general guidance. If specific dimensions are required, enquiries should be made to the sales consultant. The floor plans shown are not to scale. Measurements are based on the original drawings. Slight variations may occur during construction.

The illustrations shown are computer generated impressions of how the property may look and are indicative only. External details or finishes may vary on individual plots and homes may be built in either detached or attached styles depending on the development layout. Exact specifications, window styles and whether a property is left or right-handed may differ from plot to plot. Please speak to our sales consultant for specific plot details.

Produced by Vistry Group Design Studio.

When you have finished with this leaflet please recycle it.  $NBEAC\,DS05149\,/\,01.24$ 





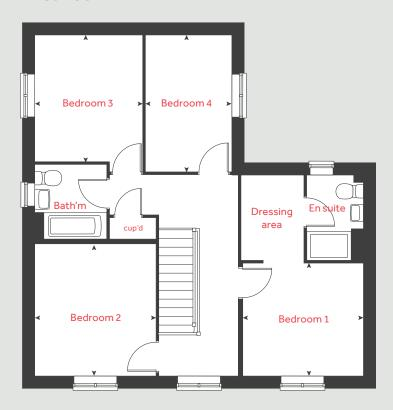
# The Knightley

4 bedroom home

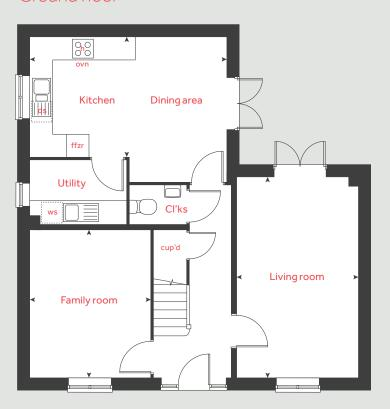
Partridge Walk

Beaconside, Staffordshire ST16 1GZ | 01785 530 001





### Ground floor



## The Knightley

4 bedroom home

Homes 180, 183, 187, 191, 194, 197, 200, 212, 261, 264 & 280

#### Ground floor

Kitchen / dining area

5.25m x 3.20m 17' 2" x 10' 5"

Living room

5.36m x 3.22m 17' 7" x 10' 7"

Family room

3.93m x 3.21m 12′ 10″ x 10′ 5″

#### First floor

Bedroom 1

3.20m x 2.98m 10′ 6″ x 9′ 10″

Bedroom 2

3.58m x 3.21m 11' 9" x 10' 7"

Bedroom 3

3.17m x 3.01m 10′ 5″ x 9′ 11″

Bedroom 4

3.52m x 2.15m 11' 7" x 7' 1"

h	hob	ffzr	fridge freezer
ovn	oven	cup'd	cupboard
WS	washing machine space	< ≻	measuring points
ds	dishwasher space		

The floorplan has been produced for illustrative purposes only. Room sizes shown are between arrow points as indicated on plan. The dimensions have tolerances of + or -50mm and should not be used other than for general guidance. If specific dimensions are required, enquiries should be made to the sales consultant. The floor plans shown are not to scale. Measurements are based on the original drawings. Slight variations may occur during construction.

The illustrations shown are computer generated impressions of how the property may look and are indicative only. External details or finishes may vary on individual plots and homes may be built in either detached or attached styles depending on the development layout. Exact specifications, window styles and whether a property is left or right-handed may differ from plot to plot. Please speak to our sales consultant for specific plot details.

Produced by Vistry Group Design Studio.

When you have finished with this leaflet please recycle it. NBEAC DS05149 / 01.24  $\,$ 





## The Aslin

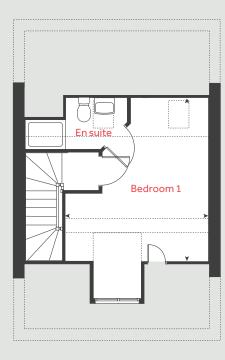
4 bedroom home

## Partridge Walk

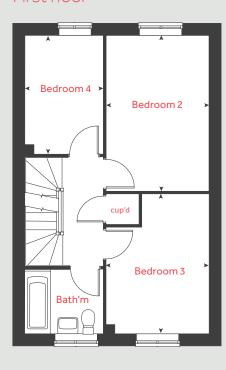
Beaconside, Staffordshire ST16 1GZ | 01785 530 001



### Second floor



### First floor



### Ground floor



## The Aslin

4 bedroom home Homes 195, 196, 259, 260, 287 & 288

#### Ground floor

#### Kitchen / dining area

4.78m x 2.80m 15′ 6″ x 9′ 2″

Living room

4.98m x 3.19m 16' 4" x 10' 5"

#### First floor

#### Bedroom 2

4.19m x 2.52m 13′ 9″ x 8′ 3″

Bedroom 3

3.78m x 2.77m 12' 4" x 9' 0"

Bedroom 4

3.19m x 2.37m 10′6″ x 7′9″

#### Second floor

#### Bedroom 1

4.45m x 3.88m 14' 7" x 12' 8"

 h
 hob
 ws
 washing machine space

 ovn
 oven
 cup'd
 cupboard

 ffzr
 fridge freezer
 ✓ ➤
 measuring points

 ds
 dishwasher space

The floorplan has been produced for illustrative purposes only. Room sizes shown are between arrow points as indicated on plan. The dimensions have tolerances of + or -50mm and should not be used other than for general guidance. If specific dimensions are required, enquiries should be made to the sales consultant. The floor plans shown are not to scale. Measurements are based on the original drawings. Slight variations may occur during construction.

The illustrations shown are computer generated impressions of how the property may look and are indicative only. External details or finishes may vary on individual plots and homes may be built in either detached or attached styles depending on the development layout. Exact specifications, window styles and whether a property is left or right-handed may differ from plot to plot. Please speak to our sales consultant for specific plot details.

Produced by Vistry Group Design Studio.

When you have finished with this leaflet please recycle it. NBEAC DS05149 / 01.24





# Specification

Partridge Walk

Beaconside, Staffordshire ST16 1GZ | 01785 530 001

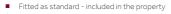


## Partridge Walk

### Beaconside

Use this guide to see what features are included in your new home. Your sales consultant will be happy to discuss the **Enhance** range of extras available.





Fitted as standard - included in the
 Subject to stage of construction







2 bedroom The Hardwick The Cartwright 3 bedroom The Eveleigh The Elmslie The Becket 4 bedroom The Aslin The Mlyne The Mlyne The Pembroke The Pembroke	The Cottinghar
---	----------------

#### **Doors and Windows**

PVCu double glazing to windows

Double glazed PVCu French doors

Internal doors to be ladder door style pre-primed with Brass Satin finish handles	
Paving outside French / bi-fold door and path to garage personnel door (where applicable)	
General	
White painted walls and smooth white ceilings	
TV point to lounge and family room (where applicable)	
Master telephone socket to lounge and study where applicable	
Ideal combi-boiler with Honeywell heating control and room thermostat(s)	
ldeal system boiler and separate hot water cylinder, with Honeywell heating control and room thermostat(s)	
Thermostatic valves to all radiators (with the exception of rooms with separate thermostat control)	
Contemporary lantern to front door and wiring only to the rear door	
Mains wired smoke detectors with battery back-up	
Battery powered Carbon Monoxide detector (wall mounted) to be provided for each floor	
Power and lighting to garage (where in curtilage of the plot)	
Enclosed fenced rear garden, and garden gate (where applicable)	
NHBC Buildmark cover	
First two years' customer service support from Linden Homes	• •

Front door with multi-point security locking system and security chain

	•	•	٠	•	•	٠
	•	•	•	•	-	•
	•	•	•	•	•	•
	•	•	•	•	•	•
	•	•	•	•	•	•
-						

•	•	•	•
٠	•	•	•
-	•	-	•
•	•	•	•
•	•	-	•
•	•	-	•

The specification shown is correct at the time of production. Linden Homes is continually reviewing and updating the specification on all house / apartment types and therefore reserves the right to change specification details. Photographs depict typical Linden Homes interiors and may include optional upgrades. For full details regarding the current specification and finishes please speak to our sales consultant

When you have finished with this leaflet please recycle it

Vistry North Central Midlands region Dunston Hall, Dunston, Stafford, Staffordshire ST18 9AB. T: 01785 714 412

Produced by the Vistry Group Design Studio. NBEAC DS08204 / 01.24  $\,$ 

