

1, 2 AND 3 BEDROOM APARTMENTS 2 AND 3 BEDROOM HOUSES

AVAILABLE THROUGH SHARED OWNERSHIP AND PRIVATE SALE





DISCOVER YOUR WAY OF IVING

1, 2 & 3 bedroom apartments

Style meets comfort in this selection of contemporary apartments, featuring modern kitchens, stylish bathrooms and a private balcony or terrace.

2 & 3 bedroom houses

Built for first-time buyers or flourishing young families, these beautifully finished homes benefit from versatile interiors, private gardens and allocated parking.



Southwood Mews is a beautiful selection of contemporary homes located on the outskirts of the historic town of Farnborough. With fantastic local amenities, tranquil green spaces and excellent links to London all just minutes away, there's something nearby to suit every lifestyle.



EXPLORE A UNIQUE HISTORY

The town of Farnborough enjoys a long history that dates back to Saxon times. It is home to a number of notable sites, including Farnborough Abbey – the resting place of Napoleon III – and the Tumbledown Dick, a 17th century pub that is thought to be connected to Richard Cromwell, son of Oliver Cromwell.





The town is most famous for its rich aviation history. This centres around Farnborough Airport, which was the UK's first-ever airfield. The airport has always been a hotbed for aviation research and was the location of the UK's first powered flight in 1908.

The site played an important role throughout military history. It was home to His Majesty's Balloon Factory (later His Majesty's Aircraft Factory), which was responsible for the design of most Royal Flying Corps aircraft in the First World War.

Although no longer owned by the MOD, the site is still a centre for aeronautical research to this day and has also been the venue for the Farnborough International Airshow – one of the world's foremost aviation events since 1948.

A FUTURE





Modern day Farnborough offers a fantastic location close to city excitement and countryside calm.

The town centre is a hive of activity, with a busy shopping centre packed full of national favourites in fashion, cosmetics, hardware and banking. You'll also find a large selection of supermarkets for the weekly shop and great entertainment for the whole family.

The town is surrounded by beautiful Hampshire countryside on the banks of the River Blackwater. If you're looking for peace, you'll find some fantastic riverside walking trails, while a number of nearby lakes provide plenty of opportunities for fishing and water sports. Alternatively, you can escape to one of the many nearby parks and woodlands to relax, refresh and recharge.

The town also enjoys excellent road and rail links, with regular direct trains to London, convenient access to international air travel and hassle-free routes to the larger surrounding towns. With all this on offer, it's easy to see why Farnborough is so popular with those who value the importance of open space, but thrive on the thrills of the city.



INDULGE **NOPEN** SPACE



06 MIN MALK

Bramshot Farm Country Park

Stroll through wildflower meadows, wetlands and a community orchard on one of three signposted walks around this dog-friendly park.

20 WIN WALK

Hartland **Country Park**

This woodland country park makes the perfect family day out, with a 2.5km circular walk, a kids' cycle path and plenty of picnic tables for refuelling.

Travel times taken from google.co.uk/maps and are approximate only.

Southwood Woodland

Around 80 acres of woodland bliss, criss-crossed with a network of well-maintained paths that are perfect for walking or cycling.





Fleet Pond Nature Reserve

The largest freshwater lake in Hampshire makes up half of this 141-acre Green Flag site that's a haven for walkers, anglers and general nature lovers.



ENJOY EVERYTHING YOU NEED

Farnborough may be best known for its famous air show, but it is a town with so much more to offer. Aside from all the essentials you could need, there is plenty to keep the whole family entertained in this historic place.







The Snow Goose

This unique family pub and restaurant doubles up as a mini farm zoo, with a collection of animals including micro pigs, rabbits, guinea pigs and hens.

O7 MIN DRIVE

The Gallery Restaurant

Run by award-winning catering students, this fine dining restaurant offers you the chance to taste creations from the next generation of top chefs.







North Hants Golf Club

A beautiful 18-hole golf course, lawn tennis courts and croquet lawns, with excellent clubhouse facilities that also include venue hire.



Nuffield Health Farnborough Fitness & Wellbeing Gym

A fitness centre located just around the corner from Southwood Mews, offering a gym, swimming pool and a huge variety of classes.



MIN DRIVE

Farnborough town centre

Here you'll find all the high street favourites, a great selection of bars and restaurants, plus a multi-screen cinema and soft play centre for the kids.




Blackwater Retail Park

Offering fashion, electronics, cosmetics and homewares, this out-of-town retail park can cater for most needs and makes a convenient way to shop.

NOT PLACE TO FOURISH





There is a great selection of schools within just a few minutes of Southwood Mews. These range from nursery through to tertiary and are all rated 'Good' or 'Outstanding' by Ofsted.



05 MIN DRIVE Cove School

Cove School consists of an infant, primary and secondary school that between them accept children from reception right through to GCSE level. It also provides award-winning careers advice.

07 MIN DRIVE Farnborough College of Technology

Rated outstanding by Ofsted and offering courses in a wide range of subjects, including A-levels, BTECs, apprenticeships and degrees, plus adult, part-time and online courses.

10 MIN WALK Acornwood Pre-School

Accepting children from two to four years old, Acornwood Pre-School is located at Southwood Community Centre and occupies three rooms and an enclosed outdoor space.

11 MIN WALK

Southwood Infant School

This well-appointed infant school is situated in leafy grounds and offers a wide range of facilities such as a school field, woodland walk, and a wide range of extra-curricular clubs.



DISCOVER A PLACE FOR CONNECTIONS



Southwood Mews is located close to a wealth of fantastic transport links. The M3, A325 and A331 are all within 10 minutes, providing great road connections to the capital and the coast. Rail and air links are also easily accessed, ensuring complete travel convenience.





08

Farnborough Station

With the station 2.3 miles away, it makes the perfect journey by bike, allowing you to beat the traffic, keep fit and do your bit for the environment.



Heathrow is one of the busiest airports in the world and operates flights to 203 destinations around the globe for millions of passengers each year.



Guildford

Discover the ancient castle, explore the grand cathedral, or enjoy a great selection of shopping, leisure and entertainment.



Reading

Situated on the banks of the River Thames, Reading offers a great mix of history, scenery, shopping and fun for all the family.




London Waterloo

Regular direct services run from nearby Farnborough station to London Waterloo in as little as 38 minutes, putting the city within an hour of your front door.



QUALITY SPECIFICATION









HOUSES

- **KITCHEN**
- 40mm thick laminate worktop with square edge profile • Indesit single oven
- Indesit gas hob
- Indesit built-in washer/dryer
- Indesit built-in fridge freezer
- Indesit built-in dishwasher • 1 & ½ bowl stainless steel sink with single drainer
- Vado Matrix Mono kitchen mixer with swivel spout in chrome

BATHROOM

- White ROCA sanitaryware
- Vado brassware
- Roca Carla steel bath with
- Vado Matrix 2-hole bath shower mixer with shower kit
- Chrome toilet roll holder
- Rome Haven folding bath screen
- Chrome towel rail over radiator
- Full-height tiling to 3 sides of bath
- Splashback to basin

KITCHEN

- 40mm thick laminate worktop with square edge profile
- Indesit single oven • Indesit gas hob
- Indesit built-in washer/dryer
- Indesit built-in fridge freezer
- Indesit built-in dishwasher
- 1 & ½ bowl stainless steel sink with single drainer
- Vado Matrix Mono kitchen mixer with swivel spout in chrome

BATHROOM

- White ROCA sanitaryware • Vado brassware
- Roca Carla steel bath with
- anti-slip • Vado Matrix 2 hole bath shower
- mixer with shower kit • Chrome toilet roll holder
- Roca Valor basin
- Chrome towel rail over radiator

FLOORING

- Amtico First Luxury vinyl tiles to kitchen and bathroom
- Polypropylene carpet to all other areas

LIGHTING

- Low energy IP rated bathroom light fitting
- Chrome track light fitting complete with 4 x spot lamps to kitchen
- Pendants to all other rooms (Low energy bulbs provided)

GENERAL

- Mains-operated smoke and heat detectors
- Phone point to main bedroom
- Phone point to TV position in living room
- Hard-wired carbon monoxide detector
- Crown white Covermatt paint
- Johnson gloss white tiles
- External garden tap
- Chrome wired round traditional bell push
- Turf and planting to front gardens
- Refuse bins provided

FLOORING

- Amtico First Luxury vinyl tiles to kitchen and bathroom
- Polypropylene carpet to all other areas

LIGHTING

- Drum light fitting to cloakroom and bathroom
- Chrome track light fitting complete with 4 x spot lamps to kitchen
- Low energy IP-rated bathroom light fitting
- DETA pendants to all other rooms (Low energy bulbs provided)

GENERAL

- Mains operated smoke and heat detectors
- Phone point to main bedroom
- Phone point to Sky TV position in living room
- Hard wired carbon monoxide detector
- Crown white Covermatt paint
- Johnson gloss white tiles
- Matwell adjacent to all external doors
- Wall mounted letterbox



SITE PLAN

8

SHARED OWNERSHIP

120





4 32 30 30 29 28 28 28 25 25 27 4

23-33

26 23 23 22

13

13 12

-

THE PINE 2 BEDROOM HOUSE Plots: 150, 158 & 159

THE ACORN **3 BEDROOM HOUSE** Plots: 53, 143, 144, 146 & 157

vvvv

44

42 41

> 40 39

LAP

THE OAK **3 BEDROOM HOUSE** Plots: 54 & 55

KEY: LAP – Local Area for Play

- LEAP Local Equipped Area for Play
- SS Substation V Visitor Parking

The development layout does not show details of gradients of land, boundary treatments, local authority street lighting or landscaping. It is our intention to build in accordance with this layout. However, there may be occasions when the house designs, boundaries, landscaping and positions of roads and footpaths change as the development proceeds. Please speak to a member of our Sales Team for more details.



19

BUY THROUGH SHARED **OWNERSHIP**

You can purchase a home at Southwood Mews if you do not own a property and have a household income of less than £80,000 per annum.




Pay rent on the remaining share

Buy 25-75% of a property



Shared Ownership* example: Purchase price: £150,000 5% deposit: £3,000 **40% property share:** £60,000 95% mortgage: £57,000





rent to us on the rest.

This helps reduce the amount of deposit you need (so you can save for it faster) and makes the monthly mortgage repayments more manageable.


The great thing about Shared Ownership is that, at any time in the future, you can buy additional shares in your home until you own all of it - we call this 'staircasing'. As you purchase more shares, the

You start by buying a share of the property (usually between 25% and 75%) and pay a subsidised

rent reduces, and when you own 100% of the property, you will not need to pay rent at all. To begin the process, you will need to have a financial assessment to establish your affordability, have a deposit ready plus some further monies available to pay for legal and conveyance costs.

Once we know how much you can afford and that you're approved for a mortgage, you can reserve a home with just a £500 reservation fee which goes towards the cost of the apartment.

SHARED 2 & 3 RSHIP **BEDROOM** HOUSES



With thoughtfully designed, versatile beautiful homes make the ideal place





GROUND FLOOR

KEY:

B = BOILER DW = DISHWASHER FF = FRIDGE FREEZER L = LINEN CUPBOARD WC = CLOAKROOM WD = WASHER/DRYER ST = STORAGE

KITCHEN: 3.58m × 2.83m / 11'7" × 9'2"

BEDROOM 2: 3.41m × 3.33m / 11'1" × 10'9"

LIVING / DINING AREA: 5.06m × 4.46m / 16'6" × 14'6"

BATHROOM: 2.20m × 2.15m / 7'2" × 7'0"

BEDROOM 1: 4.53m × 3.05m / 14'8" × 10'0"

*Window to plot 56 only. **Window to plot 58 only.

Floorplans shown are indicative only. The kitchen layout and furniture positions are for indicative purposes only. All dimensions indicated are approximate and should not be relied upon for carpet sizes or items of furniture. The developer reserves the right to make changes to these plans prior to exchange of contracts. For exact plot specification, details of external and internal finishes, dimensions and floorplan differences, please speak to a member of our Sales Team for more details.

1

THE PINE



FIRST FLOOR

TOTAL AREA: 80.3 sq. m. | 864 sq. ft.

THE **ACORN**

PLOTS: 63, 64, 65, 66, 67, 68, 69, 142, 143, 144, 147 & 148

PLOTS: 38, 39, 40, 41, 42, 59, 60 & 61



GROUND FLOOR

Bedroom Bedroom 2 3 * * Bedroom 1 Bathroom

FIRST FLOOR

TOTAL AREA:

98.3 sq. m. | 1,058 sq. ft.

KEY:

B = BOILER DW = DISHWASHER FF = FRIDGE FREEZER L = LINEN CUPBOARD WC = CLOAKROOM WD = WASHER/DRYER ST = STORAGE

KITCHEN / DINING AREA: 5.23m × 2.97m / 17'1'' × 9'7''

BEDROOM 2: 4.22m × 2.71m / 13'8" × 8'8"

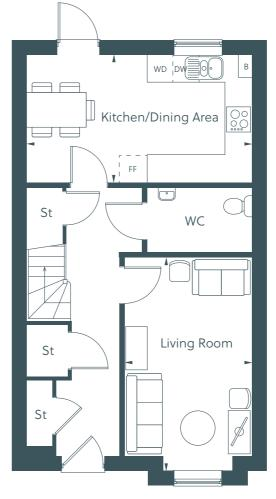
LIVING ROOM: 4.65m × 2.97m / 15'2'' × 9'7''

BEDROOM 3: 3.07m × 2.45m / 10'0'' × 8'0''

BEDROOM 1: 4.96m × 2.96m / 16'2" × 9'7"

BATHROOM: 2.95m × 2.20m / 9'6" × 7'2"

*Window to plot 63 only. **Window to plot 69 only.



GROUND FLOOR

KEY:

B = BOILER DW = DISHWASHER FF = FRIDGE FREEZER L = LINEN CUPBOARD WC = CLOAKROOM WD = WASHER/DRYER ST = STORAGE

KITCHEN / DINING AREA: 5.23m × 2.97m / 17'1'' × 9'7''

4.22m × 2.71m / 13'8" × 8'8"

BEDROOM 2: 4.22m × 2.71m / 13'8" × 8'8"

LIVING ROOM: 4.61m × 2.97m / 15'1" × 9'7"

BEDROOM 1:

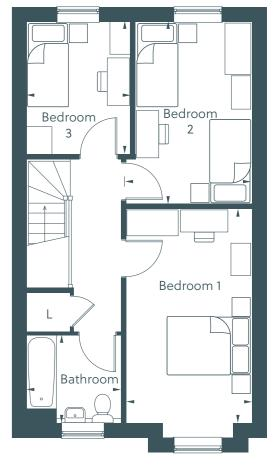
BEDROOM 3: 3.07m × 2.45m / 10'0" × 8'0"

BATHROOM: 2.95m × 2.20m / 9'6" × 7'2"

Floorplans shown are indicative only. The kitchen layout and furniture positions are for indicative purposes only. All dimensions indicated are approximate and should not be relied upon for carpet sizes or items of furniture. The developer reserves the right to make changes to these plans prior to exchange of contracts. For exact plot specification, details of external and internal finishes, dimensions and floorplan differences, please speak to a member of our Sales Team for more details.

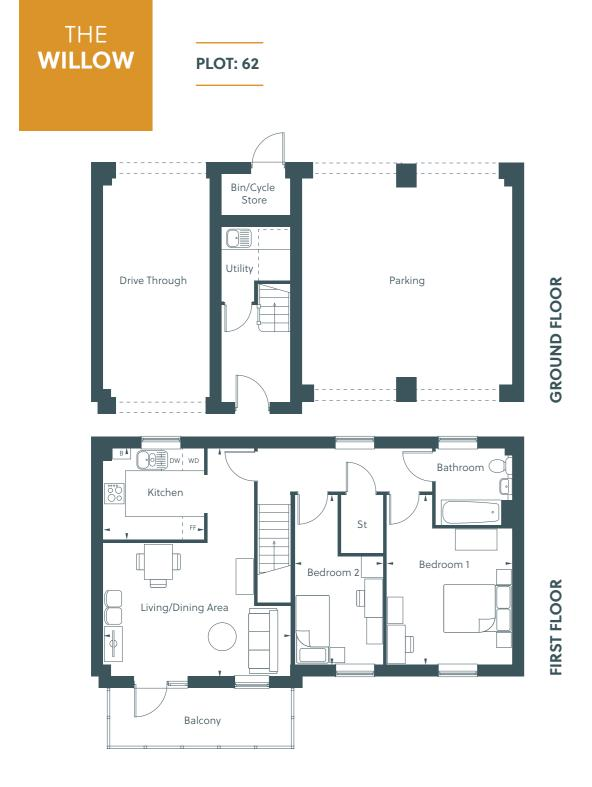
Floorplans shown are indicative only. The kitchen layout and furniture positions are for indicative purposes only. All dimensions indicated are approximate and should not be relied upon for carpet sizes or items of furniture. The developer reserves the right to make changes to these plans prior to exchange of contracts. For exact plot specification, details of external and internal finishes, dimensions and floorplan differences, please speak to a member of our Sales Team for more details.





FIRST FLOOR

TOTAL AREA: 98.3 sq. m. | 1,058 sq. ft.



KEY:

B = BOILER DW = DISHWASHER FF = FRIDGE FREEZER WD = WASHER/DRYER ST = STORAGE

DRIVE THROUGH: 6.25m x 3.05m / 20'5" x 10'0"

UTILITY: 4.86m x 2.69m / 15'9" x 8'8"

BIN / CYCLE STORE: 2.23m x 1.50m / 7'3" x 4'9"

PARKING: 6.75m x 5.99m / 22'1" x 19'6"

KITCHEN: 3.26m x 2.60m / 10'6" x 8'5"

LIVING / DINING AREA: 6.75m x 5.35m / 22'1" x 17'5"

BEDROOM 1: 3.87m x 3.60m / 12'6" x 11'8"

BEDROOM 2: 4.75m x 2.53m / 15'5" x 8'3"

BATHROOM: 2.20m x 2.12m / 7'2" x 6'9"

TOTAL AREA: 83.2 sq. m. | 895 sq. ft.

Floorplans shown are indicative only. The kitchen layout and furniture positions are for indicative purposes only. All dimensions indicated are approximate and should not be relied upon for carpet sizes or items of furniture. The developer reserves the right to make changes to these plans prior to exchange of contracts. For exact plot specification, details of external and internal finishes, dimensions and floorplan differences, please speak to a member of our Sales Team for more details

SHARED OW 1 1, 2 & 3 **BEDROOM APARTMENTS**



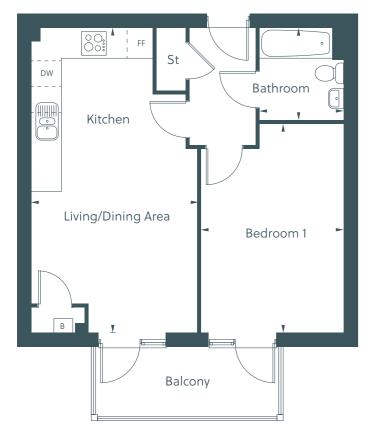




Style meets comfort in this selection of contemporary apartments, featuring modern kitchens, stylish bathrooms and a private balcony or terrace.

PLOTS: 15, 18 & 21

FLOOR:





Third Floor



Second Floor



12 13

Ground Floor





Ground Floor

KEY:

15

21

18

Second Floor

Third Floor



KEY:

B = BOILER DW = DISHWASHER FF = FRIDGE FREEZER WM = WASHING MACHINE ST = STORAGE

KITCHEN / LIVING / DINING AREA: 7.03m x 3.83m / 23'0" x 12'5"

4.98m x 3.35m / 16'3" x 10'9"

BEDROOM 1:

BATHROOM: 2.18m x 1.98m / 7'1" x 6'4"

TOTAL AREA: 52.5 sq. m. | 565 sq. ft. B = BOILER DW = DISHWASHER FF = FRIDGE FREEZER WM = WASHING MACHINE ST = STORAGE

KITCHEN / DINING AREA: 6.81m x 2.81m / 22'3" x 9'2"

3.83m x 3.27m / 12'5" x 10'7"

BEDROOM 2:

LIVING ROOM: 5.44m x 3.20m / 17'8" x 10'4"

BATHROOM: 2.17m x 2.10m / 7'1" x 6'8"

BEDROOM 1: 3.79m x 2.98 / 12'4" x 9'7"

Floorplans shown are indicative only. The kitchen layout and furniture positions are for indicative purposes only. All dimensions indicated are approximate and should not be relied upon for carpet sizes or items of furniture. The developer reserves the right to make changes to these plans prior to exchange of contracts. For exact plot specification, details of external and internal finishes, dimensions and floorplan differences, please speak to a member of our Sales Team for more details.





TOTAL AREA: 77 sq. m. | 829 sq. ft.




BUY THROUGH PRIVATE SALE

Southern Housing offers brand new homes available to buy at open market prices.





PRIVATE SPECIAL **BEDROOM** HOUSES



Find your place to settle with one of these high-quality

homes that have

been designed

to cater for every lifestyle.

PLOTS: 53, 143, 144, 145, 146 & 157



GROUND FLOOR

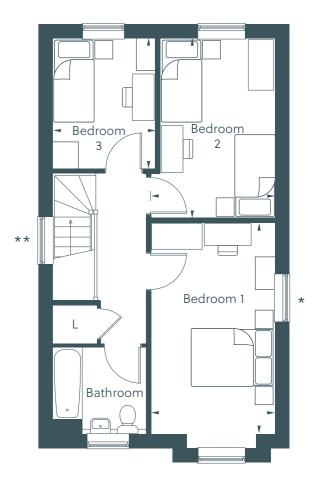
4.96m x 2.96m / 16'2" x 9'7"

	KITCHEN / DINING AREA: 5.23m x 2.97m / 17'1" x 9'7" LIVING ROOM: 4.65m x 2.97m /15'2" x 9'7" BEDROOM 1:		BEDROOM 2: 4.22m x 2.71m / 13'8'' x 8'8 BEDROOM 3: 3.07m x 2.45m /10'0'' x 8'0 BATHROOM:	
	KEY: B = BOILER	DW = DISHWASHER	FF = FRIDGE FREEZER	L

2.95m x 2.20m / 9'6" x 7'2"

Floorplans shown are indicative only. The kitchen layout and furniture positions are for indicative purposes only. All dimensions indicated are approximate and should not be relied upon for carpet sizes or items of furniture. The developer reserves the right to make changes to these plans prior to exchange of contracts. For exact plot specification, details of external and internal finishes, dimensions and floorplan differences, please speak to a member of our Sales Team for more details





FIRST FLOOR

L = LINEN CUPBOARD WD = WASHER/DRYER ST = STORAGE

'8''

TOTAL AREA: 98.3 sq. m. | 1058 sq. ft.

'0''



B = BOILER DW = DISHWASHER FF = FRIDGE FREEZER WD = WASHER/DRYER ST = STORAGE

PARKING:

6.00m × 5.99m / 19'6'' × 19'6''

DRIVE THROUGH: 6.25m × 3.05m / 20'5" × 10'0"

UTILITY: 4.86m × 2.52m / 15'9" × 8'2"

BIN / CYCLE STORE: 1.98m × 1.50m / 6'4" × 4'9" **KITCHEN:** 3.26m × 2.60m / 10'6" × 8'5"

LIVING / DINING AREA: 6.75m × 5.35m / 22'1" × 17'5"

BEDROOM 1: 3.87m × 3.60m / 12'6" × 11'8"

BEDROOM 2: 4.75m × 2.53m / 15'5" × 8'3" BATHROOM: 2.20m × 2.12m / 7'2" × 6'9"

TOTAL AREA:

83.2 sq. m. | 895 sq. ft.

PLOTS: 150, 158 & 159



GROUND FLOOR

KEY:

B = BOILER DW = DISHWASHER FF = FRIDGE FREEZER L = LINEN CUPBOARD WC = CLOAKROOM WD = WASHER/DRYER ST = STORAGE

KITCHEN: 3.58m × 2.83m / 11'7" × 9'2"

BEDROOM 2: 3.41m × 3.33m / 11'1" × 10'9"

LIVING / DINING AREA: 5.06m × 4.46m / 16'6" × 14'6" BATHROOM: 2.20m × 2.15m / 7'2" × 7'0"

BEDROOM 1: 4.53m × 3.05m / 14'8" × 10'0"

*Window to plot 159 only.

Floorolans shown are indicative only. The kitchen layout and furniture positions are for indicative purposes only. All dimensions indicated are approximate and should not be relied upon for carpet sizes or items of furniture. The developer reserves the right to make changes to these plans prior to exchange of contracts. For exact plot specification, details of external and internal finishes, dimensions and floorplan differences, please speak to a member of our Sales Team for more details.

Floorplans shown are indicative only. The kitchen layout and furniture positions are for indicative purposes only. All dimensions indicated are approximate and should

34

THE PINE

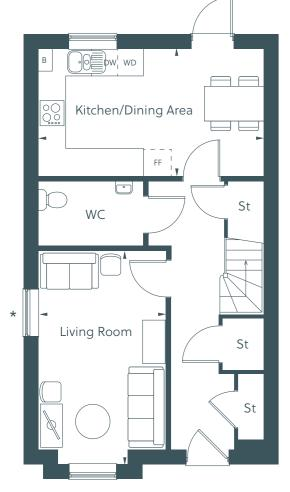


FIRST FLOOR

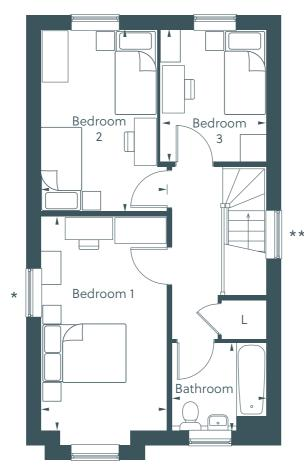
TOTAL AREA: 80.3 sq. m. | 864 sq. ft.

THE ACORN

PLOTS: 54 & 55



GROUND FLOOR



FIRST FLOOR

TOTAL AREA:

98.3 sq. m. | 1,058 sq. ft.

KEY:

B = BOILER DW = DISHWASHER FF = FRIDGE FREEZER L = LINEN CUPBOARD WC = CLOAKROOM WD = WASHER/DRYER ST = STORAGE

KITCHEN / DINING AREA: 5.23m × 2.97m / 17'1'' × 9'7''

BEDROOM 2: 4.22m × 2.71m / 13'8'' × 8'8''

LIVING ROOM: 4.65m × 2.97m / 15'2'' × 9'7''

BEDROOM 3: 3.07m × 2.45m / 10'0'' × 8'0''

BEDROOM 1: 4.96m × 2.96m / 16'2" × 9'7"

BATHROOM: 2.95m × 2.20m / 9'6" × 7'2"

*Window to plots 53, 145 & 157 only. **Window to plots 53 & 157 only.

Floorplans shown are indicative only. The kitchen layout and furniture positions are for indicative purposes only. All dimensions indicated are approximate and should not be relied upon for carpet sizes or items of furniture. The developer reserves the right to make changes to these plans prior to exchange of contracts. For exact plot specification, details of external and internal finishes, dimensions and floorplan differences, please speak to a member of our Sales Team for more details.



GROUND FLOOR

KEY:

B = BOILER DW = DISHWASHER FF = FRIDGE FREEZER L = LINEN CUPBOARD WC = CLOAKROOM WD = WASHER/DRYER ST = STORAGE

KITCHEN / DINING AREA: 5.23m × 2.97m / 17'1'' × 9'7'' BEDROOM 2:

LIVING ROOM: 4.61m × 2.97m / 15'1" × 9'7" 4.22m × 2.71m / 13'8" × 8'8"

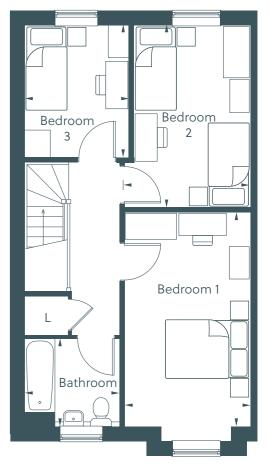
BEDROOM 3: 3.07m × 2.45m / 10'0" × 8'0"

BEDROOM 1: 4.22m × 2.71m / 13'8" × 8'8"

BATHROOM: 2.95m × 2.20m / 9'6" × 7'2"

Floorplans shown are indicative only. The kitchen layout and furniture positions are for indicative purposes only. All dimensions indicated are approximate and should not be relied upon for carpet sizes or items of furniture. The developer reserves the right to make changes to these plans prior to exchange of contracts. For exact plot specification, details of external and internal finishes, dimensions and floorplan differences, please speak to a member of our Sales Team for more details.





FIRST FLOOR

TOTAL AREA: 98.3 sq. m. | 1,058 sq. ft.



WE BUILD BETTER LIVING

Southern Housing plans, develops and builds high-quality, desirable homes that bring together people and places to create diverse communities that thrive.

At Southern Housing, we're proud to reinvest every penny of our profits for the benefit of communities across London and the South East.

buildings – we build better living.

HIGH-QUALITY, **DESIRABLE HOMES ON A SHARED OWNERSHIP BASIS**

Southern Housing offers a variety of developments, ranging from traditional family homes in the countryside to vibrant city apartments. We provide exciting opportunities for first-time buyers, with all of our properties for sale on the basis of Shared Ownership* in London and the South East.

SOUTHERN HOUSING new homes



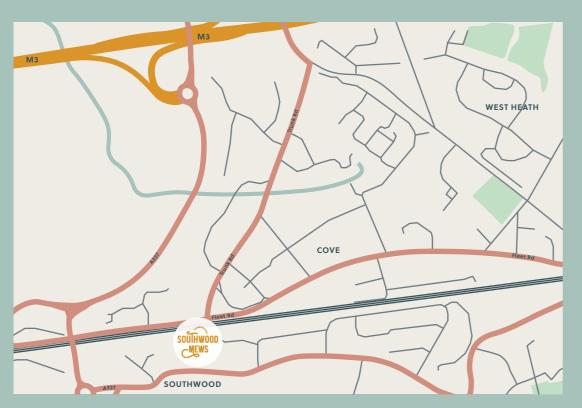
*Shared Ownership – Terms and conditions apply. This scheme is subject to status and fitting criteria. Minimum and maximum share values will apply and rent is payable on the unsold share. This scheme cannot be used in conjunction with any other offer and is available on selected plots only. Please speak to a member of our Sales Team for more details.

We're recognised as a leader in providing premium homes that shape the way people want to live. So we don't just build better

SOUTHERN HOUSING new homes

VISIT US

Southwood Crescent, GU14 0NW



Directions:

By Car:

- Head west on M3
- At junction 4a, take the A327 exit to Fleet/ A3013
- At the roundabout, take the 2nd exit onto A327
- Turn left to stay on A327
- At Pyestock roundabout, take the 1st exit and stay on A327
- At the roundabout, take the 2nd exit and stay on A327
- Turn left onto Columbus Drive
- Turn left again to stay on Columbus Drive

By Train:

- From London Waterloo, take the train to Farnborough
- Head east towards Union Street
- Turn right onto Union Street
- Turn left onto Station Road
- Continue on B3014 to Columbus Drive
- Continue to follow B3014
- At the roundabout, take the 1st exit onto Southwood Road
- At Summit roundabout, take the 3rd exit onto Summit Avenue
- Turn right onto Columbus Drive
- Turn left to stay on Columbus Drive





ne right to make any changes at any time. Please speak to a member of our ion is correct at the time of going to print. April 2023. 64



0300 555 2171

SHNEWHOMES.CO.UK/SOUTHWOODMEWS

OPEN MARKET SALE: SHNEWHOMES.CO.UK/SOUTHWOODMEWS-OMS

