

UNION VIEW

HATTON, WARWICKSHIRE

A beautiful collection of one, two, three, four and five-bedroom homes, nestled amongst countryside at the edge of the historic market town of Warwick



Contents

Welcome to Union View



Personalise your home



Included as standard



Our homes



Ways to buy



Take your next step

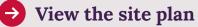


Welcome to Union View

Lying on the southern fringes of the historic market town of Warwick, Union View features a beautiful collection of one, two, three, four and fivebedroom homes in a range of contemporary styles. This new community has been designed to complement the local landscape, and will feature distinctive character areas nestled amongst well connected parkland.

Take a deep breath and embrace a new life at Union View.





Love village life

Surrounded by beautiful open green spaces and with links to the wider countryside, yet just 5 minutes drive from Warwick's charming town centre, flatton offers residents the best of both worlds. The area is popular with families, with a number of well rated schools nearby and plenty of things to do.

Union Canal





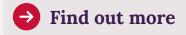
Personalise your home

A new Taylor Wimpey home is a blank canvas, ready for you to put your stamp on even before you move in.

You can choose from a range of high quality options for your kitchen, bedroom and bathroom to suit your taste – and all from the comfort of your sofa. We offer dark and light kitchen units and patterned or plain tiles for your bathroom, so whatever your preferred style we've got you covered.

Using our innovative Options Online tool, you can visualise your new home room-by-room and customise each as you go. You can also choose your options with the help of your Sales Executive if you'd prefer.

Our customers have created some fantastic spaces in their homes and you can get inspiration from their choices by following us on Instagram. You can also check out a host of interior design tips on our website.





Options availability is subject to build stage of plots and options won't be available if plots have reached a certain build stage. Please contact the Sales Executive for further information.

Included as standard

From the external features to the finishing touches, every detail of our homes is designed with our customers in mind.

While you'll have the choice to upgrade some of our standard offerings, all of our houses are fitted with a range of high quality features at no extra cost to you.

You'll find a complete list of all items that come as standard in your house below.



Kitchens

All of our kitchens are fitted with beautiful units and worktops and you can choose your preferred style and colour to create your perfect cooking and entertaining space.

A range of accessories including stylish splashbacks, a stainless steel sink and Zeno Taps, and lighting gives your kitchen a clean, contemporary finish. You'll get a modern, energy efficient Zanussi oven with built-in gas hob and integrated hood and extractor fan too.

Utility $rooms^{\dagger}$

Units will be fitted to match your chosen kitchen style, complete with a stainless steel sink and Zeno Taps. If your home has a toilet in the utility room, we'll fit a contemporary white basin and toilet for a sleek finish.





Bathrooms, en suites and shower rooms

Modern white sanitaryware, including toilet, basin and bath with chrome Ideal Standard taps give your main bathroom a clean look. The same sanitaryware is fitted in en suites and shower rooms which also benefit from an Aqualisa shower and glass enclosure.

For a distinct look, we offer a varied range of Porcelanosa ceramic wall tiles for you to choose from to make your bathroom and en suite stand out from the crowd.

Garden[†]

The outside of your home is just as carefully considered as the inside. You'll get a fully turfed and landscaped front garden – including plants. The back garden includes a slabbed area, turf and your privacy is protected by a garden fence.



All of the specification listed is included in our houses as standard. For the specification included in our apartments, please see the separate apartment specification list. Standard specifications are correct at time of going to print, but are subject to change without notice. Please contact the Sales Executive for further information. † = Where applicable.

Specification of our houses

	Anford	Canford	Beauford	Devonford	Gosford	Byford	Keydale	Keydale Sp	Teasdale	Ransford	Stanford	Lavenham	Rushton
Kitchens													
Choice of Symphony Kitchen Units up to Stage 40 with upstands and stainless steel splash back to cooker	~	~	~	~	~	~	~	~	~	~	~	~	~
Zanussi Stainless Steel Electric S/S built under single oven	~												
Zanussi Stainless Steel Electric built in double oven		~	~	~	~	~	~	~	~	~	~	~	~
Zanussi Stainless Steel Gas Hob with integrated Extractor Hood	~	~	~	~	~	~	~	~	~	~	~	~	~
Stainless Steel 1.5 bowl sink and drainer with single lever mixer tap	~	~	~	~	~	~	~	~	~	~	~	~	~
Stainless Steel sink 1 bowl to Utility									~		~	~	
Ceramic countertop sink in Utility/Cloaks										~			
Freestanding Zanussi Washing Machine	~												
Integrated Zanussi 70/30 Fridge Freezer	~	~	~	~	~	~	~	~	~	~	~	~	~
Integrated Zanussi Washing Machine		~	~	~	~	~	~	~	~	~	~	~	~
Integrated Zanussi Dishwasher*	~	~	~	~	~	~	~	~	~	~	~	~	~
Bathrooms, En suites & Cloakrooms													
Geberit Sanitary Ware	~	~	~	~	~	~	~	~	~	~	~	~	~
Ideal Standard chrome Calista filler taps to bath	~	~	~	~	~	~	~	~	~	~	~	~	~
Ideal Standard chrome Calista mixer tap and w/c basins	~	~	~	~	~	~	~	~	~	~	~	~	~
Choice of Standard Porcelanosa Wall Tiles wet areas. Half height to wet walls in bathroom and ensuite. Splashback to basin in WC	~	~	~	~	~	~	~	~	~	~	~	~	~
Extractor Fans to Wet Areas	~	~	~	~	~	~	~	~	~	~	~	~	~
Thermostatic Shower over Bath Including Shower Screen	~	~	~	~	~	~	~	~	~	~	~	~	~
Thermostatic Shower to Ensuites		~	~	~	~	~	~	~	~	~	~	~	~
Central Heating/Hot Water System													
Gas central heating and radiators – Ideal Boiler	~	~	~	~	~	~	~	~	~	~	~	~	~
Electrical, Windows & Joinery													
TV socket to bedroom 1 and lounge	~	~	~	~	~	~	~	~	~	~	~	~	~
Mains operated smoke detectors interconnected with battery back-up	~	~	~	~	~	~	~	~	~	~	~	~	~
Light and power socket to garage (Refer to planning layout for garage posistions)				~		~	~	~	~	~	~	~	~
Existing double socket of kitchen to incorporate USB charge point	~	~	~	~	~	~	~	~	~	~	~	~	~

✓ = Standard features * = Options, upgrades and colour choices are available subject to stage of construction † = Where applicable

All of the specification listed is included in our houses as standard. For the specification included in our apartments, please see the separate apartment specification list. Standard specifications are correct at time of going to print, but are subject to change without notice. Please contact the Sales Executive for further information.

Specification of our houses

	Anford	Canford	Beauford	Devonford	Gosford	Byford	Keydale	Keydale Sp	Teasdale	Ransford	Stanford	Lavenham	Rushton
Electrical, Windows & Joinery													
Black PIR coach light to rear elevation	~	~	~	~	~	~	~	~	~	~	~	~	~
Black PIR coach light to front elevation	~	~	~	~	~	~	~	~	~	~	~	~	~
Chrome lever furniture to internal and external doors	~	~	~	~	~	~	~	~	~	~	~	~	~
Newark internal doors	~	~	~	~	~	~	~	~	~	~	~	~	~
Front doors fitted with mains doorbell and multi locking system	~	~	~	~	~	~	~	~	~	~	~	✓	~
External Features													
Car charging point	~	~	~	~	~	~	~	~	~	~	~	~	~
UPVC double glazed windows and external doors with easy clean hinges, lockable fasteners and white handles with chrome locks	~	~	~	~	~	~	~	~	~	~	~	~	~
Turfed /Planted front garden – refer to landscape layout	~	~	~	~	~	~	~	~	~	~	~	~	~
Turfed rear garden	~	~	~	~	~	~	~	~	~	~	~	~	~
GRP front and rear doors where applicable	~	~	~	~	~	~	~	~	~	~	~	~	~
Wooden gates - refer to working drawings	~	~	~	~	~	~	~	~	~	~	~	~	~
External tap	~	~	~	~	~	~	~	~	~	~	~	~	~
Choice of BT Fibre of Hyperoptics as per electrical layouts	~	~	~	~	~	~	~	~	~	~	~	~	~
1.8 M Close board fencing to rear garden* Boundary treatments can vary due to levels and could be a combination of styles. Please refer to external works drawing with our sales team for plot specific detail	~	~	~	~	~	~	~	~	~	~	~	~	~
Chrome House Numbers	~	~	~	~	~	~	~	~	~	~	~	~	~
Finishing Touches													
Heathcliff Crown matt finish emulsion to walls and ceilings	~	~	~	~	~	~	~	~	~	~	~	~	~
NHBC Building Warranty 10 Year	~	~	~	~	~	~	~	~	~	~	~	~	~
Taylor Wimpey Warranty 2 Year	~	~	~	~	~	~	~	~	~	~	~	~	~



✓ = Standard features * = Options, upgrades and colour choices are available subject to stage of construction † = Where applicable

All of the specification listed is included in our houses as standard. For the specification included in our apartments, please see the separate apartment specification list. Standard specifications are correct at time of going to print, but are subject to change without notice. Please contact the Sales Executive for further information.

Our homes

1 bedroom homes

2 bedroom homes

3 bedroom homes



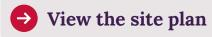


4 bedroom homes



5 bedroom homes







The Annford

1 BEDROOM SEMI-DETACHED HOME, TOTAL 586 SQ. FT



GROUND FLOOR

Dining/Lounge 3.98m × 2.80m

Kitchen 2.13m × 2.70m 7' 0" × 8' 10"

13' 1" × 9' 2"



FIRST FLOOR	
Bedroom	
3.98m × 2.61m	13' 1" × 8' 7"
Study	
3.98m × 2.04m	13' 1" × 6' 8"





The Canford

2 BEDROOM SEMI-DETACHED HOME, TOTAL 689 SQ. FT



GROUND FLOOR

Lounge/Dining max. 3.98m × 4.73m 13' 1" × 15' 6"

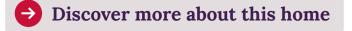
Kitchen 1.85m × 3.02m

6' 1" × 9 '11"



FIRST FLOOR

Bedroom 1	
3.08m × 2.97m	10' 1" × 9' 9"
Bedroom 2 max.	
3.98m × 2.56m	13' 1" × 8' 5"



View development



The Beauford

2 BEDROOM SEMI-DETACHED HOME, TOTAL 873 SQ. FT



GROUND FLOOR

Lounge max. 3.67m × 4.04m

Kitchen/Dining 4.70m × 2.87m 15' 5" ×

15' 5" × 9' 5"

12' 1" × 13' 3"



FIRST FLOOR

Bedroom 1	
2.94m × 3.57m	9' 8" × 11' 9"
Bedroom 2	
Bedroom 2	





The Devonford

2 BEDROOM BUNGALOW, TOTAL 1,286 SQ. FT



GROUND FLOOR

Kitchen/Dining	5.81m × 3.90m	
Lounge	4.18m × 6.51m	13' 8" × 21' 4"
Study	4.97m × 2.20m	
Bedroom 1	3.84m × 3.85m	12' 7" × 12' 8"
Bedroom 2	3.42m × 3.54m	





The Gosford

3 BEDROOM SEMI-DETACHED HOME, TOTAL 866 SQ. FT



GROUND FLOOR

Lounge max. 3.69m × 4.26m

12' 1" × 14' 0"

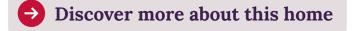
Kitchen/Dining 4.72m × 2.87m 15' 6" × 9' 5"



FIRST FLOOR

Bedroom 1 min.	
2.96m × 2.83m	9' 9" × 9' 4"
Bedroom 2 2.63m × 3.30m	8' 8" × 10' 10"
Bedroom 3 max. 2.00m × 3.55m	6' 7" × 11' 8"

View development





The Byford

3 BEDROOM DETACHED HOME, TOTAL 976 SQ. FT



GROUND FLOOR

Lounge max. 3.98m × 4.24m

13' 1" × 13' 11"

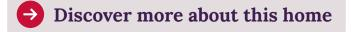
Kitchen/Dining 5.06m × 2.87m 16' 7" × 9' 5"



FIRST FLOOR

Bedroom 1 max.	
3.98m × 3.00m	13' 1" × 9' 10"
Bedroom 2 2.82m × 2.57m	9' 3" × 8' 5"
Bedroom 3	
2.15m × 3.91m	7' 1" × 12' 10"

View development





The Keydale

3 BEDROOM DETACHED HOME, TOTAL 1,175 SQ. FT



GROUND FLOOR

Lounge

3.24m × 6.02m 10' 8" × 19' 9"

Kitchen/Dining room max. 3.38m × 6.02m 11' 1" × 19' 9"

Utility 2.01m × 1.43m 6' 7" × 4' 8"



FIRST FLOOR

Bedroom 1 max. 3.30m × 6.02m	10' 10" × 19' 9"
Bedroom 2 max. 3.44m × 2.99m	11' 4" × 9' 10"
Bedroom 3 max. 3.05m × 2.95m	10' 0" × 9' 8"





The Keydale Special

3 BEDROOM DETACHED HOME, TOTAL 1,175 SQ. FT



GROUND FLOOR

Lounge 3.24m × 6.02m 10' 8" × 19' 9"

Kitchen/Dining room max. 3.38m × 6.02m 11' 1" × 19' 9"

Utility 2.01m × 1.43m 6' 7" × 4' 8"

FIRST FLOOR

Bedroom 1 max. 3.30m × 6.02m	10' 10" × 19' 9"
Bedroom 2 max. 3.44m × 2.99m	11' 4" × 9' 10"
Bedroom 3 max. 3.05m × 2.95m	10' 0" × 9' 8"





The Teasdale

4 DETACHED BEDROOM HOME, TOTAL 1,290 SQ. FT



GROUND FLOOR

Lounge

Study

4.77m × 3.61m

15' 8" × 11' 10"

2.94m × 2.70m 10' 9" × 7' 2"

Kitchen/Dining max. 5.81m × 3.07m 19' 1" × 10' 1"



FIRST FLOOR

Bedroom 1 3.67m × 3.57m	12' 1"× 11' 9"
Bedroom 2 max. 4.06m × 2.73m	13' 4" × 8' 11"
Bedroom 3 2.83m × 2.71m	9' 4" × 8' 11"
Bedroom 4 2.63m × 1.90m	8' 8" × 6' 3"





The Ransford

4 DETACHED BEDROOM HOME, TOTAL 1,664 SQ. FT



GROUND FLOOR

Lounge 3.84m × 7.10m 12' 7" × 23' 4" Kitchen/Dining

interior brining	
6.60m × 3.47m	21' 8" × 11' 5"

Study 3.84m × 2.48m 12' 7" × 8' 2"



FIRST FLOOR

Bedroom 1 3.92m × 3.54m	12' 11" × 11' 7"
Bedroom 2 3.25m × 3.54m	10' 8" × 11' 7"
Bedroom 3 min. 2.80m × 2.82m	9' 2" × 9' 3"
Bedroom 4 3.84m × 2.24m	12' 7" × 7' 5"





The Standford

4 DETACHED BEDROOM HOME, TOTAL 1,717 SQ. FT



GROUND FLOOR

Lounge 3.66m × 4.96m	12' 0" × 16' 3"
Kitchen max. 6.32m × 3.80m	20' 9" × 12' 6"
Dining 3.66m × 2.72m	12' 0" × 8' 11"
Study 2.54m × 2.92m	8' 4" × 9' 7"



FIRST FLOOR

Bedroom 1 3.72m × 3.83m	12' 3" × 12' 7"
Bedroom 2 2.75m × 3.52m	9' 0" × 11' 7"
Bedroom 3 max. 4.06m × 3.47m	13' 4" × 11' 5"
Bedroom 4 max. 3.72m × 3.06m	12' 3" × 10' 1"





The Lavenham

5 BEDROOM DETACHED HOME, TOTAL 1,646 SQ. FT



GROUND FLOOR

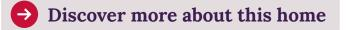
Lounge min.	
3.90m × 5.26m	12' 10" × 17' 3"
Kitchen max.	
5.69m × 3.30m	18' 8" × 10' 10"
Dining	
3.06m × 3.20m	10' 1" × 10' 6"



FIRST FLOOR

14' 10" × 12' 6"
12' 6" × 11' 7"
11' 2" × 8' 10"
10' 9" × 8' 10"
9' 4" × 9' 10"

View development





The Rushton

5 BEDROOM DETACHED HOME, TOTAL 1,986 SQ. FT



GROUND FLOOR

Dining 3.55m × 2.71m	11' 8" × 8' 11"
Kitchen 2.93m × 3.59m	9' 7" × 11' 8"
Lounge 3.55m × 5.10m	11' 8" × 16' 9"
Study 2.75m × 2.35m	9' 0" × 7' 9"



FIRST FLOOR Bedroom 1	
3.54m × 4.08m	11' 8" × 13' 5"
Bedroom 3 max. 2.78m × 3.83m	9' 1" × 12' 7"
Bedroom 5 2.81m × 3.28m	9' 3" × 10' 9"



 SECOND FLOOR

 Bedroom 2

 3.57m × 4.82m

 11' 9" × 15' 10"

 Bedroom 4

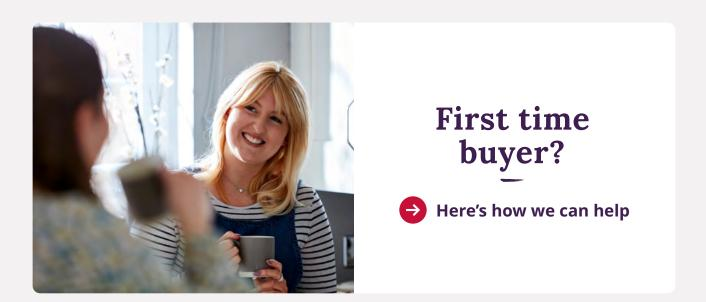
 3.89m × 2.70m

 12' 9" × 8' 11"





Everyone knows buying a new home is an exciting time. But it can be a stressful one too, which is why our sales executives and customer relations managers are there to help every step of the way, from your initial enquiry right through to opening the front door of your new home for the first time.



Existing home owner?



Here's how we can help



Special Offers are subject to Terms and Conditions, and they cannot be combined with other offers/schemes. Please speak to your sales executive for further details.

Take your next step



Find your dream home on our website.



Book an appointment to view our show homes.



Take a virtual tour of our homes from the comfort of your sofa.

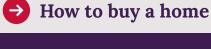


Have your questions answered by calling our sales executives on **01926 354 643.**



Find out how we can get you moving with our buying schemes.

Book an appointment



NEW HOMES QUALITY CODE



UNION VIEW Birmingham Road, Hatton, Warwickshire, CV35 7JP CONTACT US ON 01926 354 643



Taylor Wimpey in their efforts to improve designs reserve the right to alter site plans, floor plans, elevations and specifications without notice. All lifestyle and location imagery used within this brochure is indicative only. Taylor Wimpey houses are sold freehold and apartments are sold leasehold. Please see the development page on our website for further details. For terms and conditions on our schemes and incentives including Help to Buy, Part Exchange and easymover, go to www.taylorwimpey.co.uk/terms. Information is correct at the time of going to print. Please speak to your sales executive for further details.