
OVERVIEW AND APARTMENT PLANS

GOLDFINCH HOUSE, CHIPSTEAD





GOLDFINCH HOUSE Overview and apartment plans

When it comes to desirable places to live, Chipstead ticks all the boxes. Relaxing village atmosphere. A beautiful Norman church. Flanked by the open countryside of the North Downs.

Not far from Chipstead train station is Goldfinch House. It has been designed with the over 60s in mind and is built to the highest standards. It's an ideal place to live life well. Thoughtfully designed to nurture a vibrant, lively community, Goldfinch House comprises of 28 one and two bedroom properties. The village works hard to preserve its unique character, so the exterior style reflects this perfectly. It blends traditional with contemporary design. Each apartment is exquisitely finished and comes complete with carpets and flooring as well as a stylish fitted kitchen with integrated appliances. What's more the garden is a pleasure to look at and effortless to enjoy. We look after all the outside spaces for you.

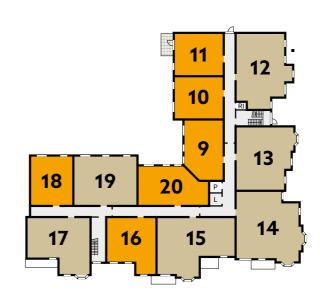
Chipstead and the surrounding area have so much to offer, you'll never be short of things to keep you busy. And you'll find Goldfinch House is in an excellent location, whatever you love doing in life.

	1 Bedroom Apartment 2 Bedroom Apartment Communal Areas Staff Areas
E	- Entrance Lobby
GS	- Guest Suite
K	- Kitchen

Upper Ground Floor

Lower Ground Floor





- Lift

L

Ο

Ρ

R

RI

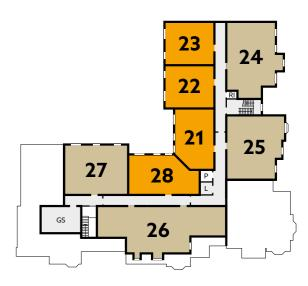
RS

S

- MSC Mobility Scooter Charging
 - Office
 - Plant Room
 - Reception
 - Riser
 - Refuse Store
 - Store



First Floor



APARTMENTS 1 | 9 | **21**

Area: 570FT² (53M²)

Maximum room sizes

Living Room 19'7" x 10'3" (5957mm x 3120mm)

Kitchen 7'3" x 7'10" (2200mm x 2400mm)

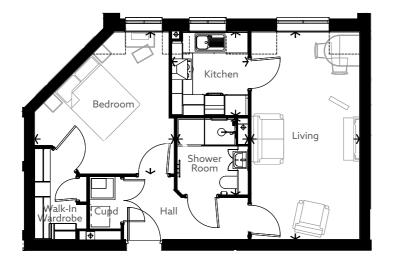
Bedroom 1	
13'2" x 13'5" (4015mm x 4078mm)	
Shower Room	
6'9" x 7'3" (2050mm x 2200mm)	

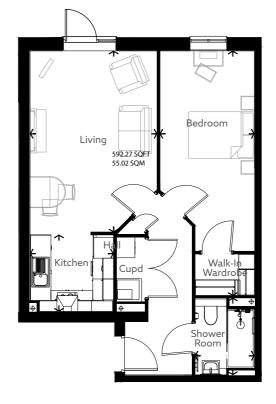
APARTMENT 2

Area: 592FT² (55.02M²)

Maximum room sizes

Living Room 17'1" x 12'0" (5210mm x 3651mm)	Bedroom 1 8'11" x 23'1" (2719mm x
Kitchen 7'10" x 7'3" (2400mm x 2200mm)	Shower Room 5'7" x 7'3" (1710mm x 2





Lower Ground Floor

Upper Ground Floor





15

14



First Floor

Lower Ground Floor







To view full plans and availability, visit mccarthystone.co.uk/goldfinch-house

16

x 7034mm)

2213mm)

First Floor





Area: 879FT² (81.66M²)

Maximum room sizes

Living Room	Bedroom 2
21'11" x 11'10" (6672mm x 3602mm)	9'1" x 16'0" (2768mm x 4889mm)
Kitchen	En-Suite
7'10" x 7'3" (2400mm x 2200mm)	8'8" x 7'3" (2653mm x 2200mm)
Bedroom 1	Shower Room
9'9" x 17'1" (2980mm x 5210mm)	5'7" x 7'3" (1710mm x 2200mm)

*Offer bay windows



Lower Ground Floor

Upper Ground Floor







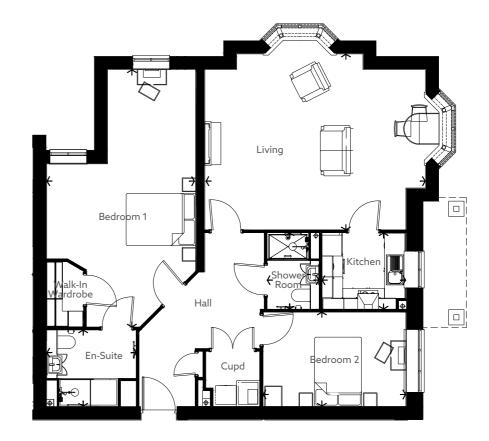
First Floor

To view full plans and availability, visit mccarthystone.co.uk/goldfinch-house

Area: 1074FT² (99.81M²)

Maximum room sizes

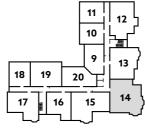
Living Room	Bedroom 2	
16'7" x 20'9" (5061mm x 6315mm)	13'6" x 8'11" (4110mm x	
Kitchen	En-Suite	
7'11" x 7'3" (2412mm x 2200mm)	8'5" x 7'3" (2578mm x 22	
Bedroom 1	Shower Room	
14'0" x 24'3" (4255mm x 7403mm)	4'11" x 7'3" (1500mm x 2	



Lower Ground Floor

Upper Ground Floor





x 2715mm)

2200mm)

2200mm)

First Floor





Area: 938FT² (87.18M²)

Maximum room sizes

Living Room	Bedroom 2
22'8" x 11'10" (6906mm x 3602mm)	9'1" x 17'2" (2768mm x 5238mm)
Kitchen	En-Suite
7'10" x 7'3" (2400mm x 2200mm)	8'8" x 7'3" (2653mm x 2200mm)
Bedroom 1	Shower Room
9'9" x 21'2" (2980mm x 6456mm)	5'7" x 7'3" (1710mm x 2200mm)

APARTMENT 6

Area: 570FT² (53.00M²)

Maximum room sizes

Living Room	Bedroom 1
21'8" x 11'9" (6598mm x 3580mm)	9'2" x 13'9" (2798mm x -
Kitchen	Shower Room
7'3" x 7'10" (2200mm x 2400mm)	7'3" x 6'9" (2200mm x 2





Upper Ground Floor

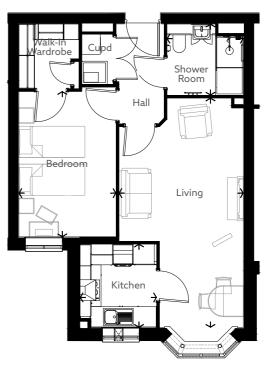






First Floor

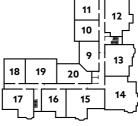
To view full plans and availability, visit mccarthystone.co.uk/goldfinch-house



Lower Ground Floor

Upper Ground Floor





x 4183mm)

2050mm)

First Floor





Area: 519FT² (48.27M²)

Maximum room sizes

Living Room	Bedroom 1
17'1" x 12'0" (5210mm x 3651mm)	8'11" x 17'1" (2719mm x 5210mm)
Kitchen	Shower Room
7'10" x 7'3" (2400mm x 2200mm)	5'7" x 7'3" (1710mm x 2200mm)

*Plot 11 is handed

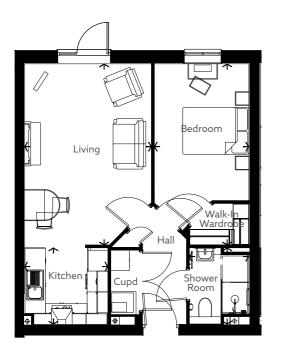
APARTMENTS 8* | 19 | **27**

Area: 785FT² (72.98M²)

Maximum room sizes

Bedroom 2 9'6" x 13'1" (2890mm x 1
En-Suite 8'8" x 7'3" (2653mm x 2
Shower Room 5'7" x 7'3" (1710mm x 2

*Plot 8 has a door off the Living room





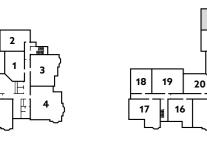


Upper Ground Floor

10

15

14







Lower Ground Floor

Upper Ground Floor





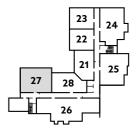
To view full plans and availability, visit mccarthystone.co.uk/goldfinch-house

x 3991mm)

2200mm)

2200mm)

First Floor





Area: 519FT² (48.27M²)

Maximum room sizes

Living Room
17'1" x 12'0" (5210mm x 3651mm

Kitchen 7'10" x 7'3" (2400mm x 2200mm) 8'11" x 17'1" (2719mm x 5210mm) Shower Room 5'7" x 7'3" (1710mm x 2200mm)

Bedroom 1

APARTMENTS 12

Area: 895FT² (83.17M²)

Maximum room sizes

Bedroom 2 9'10" x 17'1" (3008mm x
En-Suite 6'9" x 7'3" (2050mm x 2
Shower Room 7'1" x 5'2" (2147mm x 1





Upper Ground Floor







First Floor

To view full plans and availability, visit mccarthystone.co.uk/goldfinch-house



Lower Ground Floor

Upper Ground Floor







n x 5210mm)

2200mm)

1575mm)

First Floor





Area: 983FT² (91.39M²)

Maximum room sizes

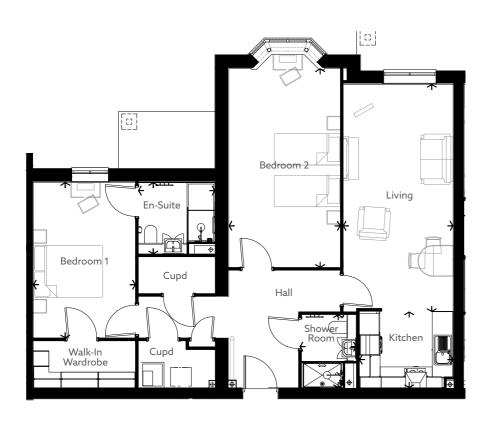
Living Room	Bedroom 2
21'5" x 10'5" (6539mm x 3165mm)	10'6" x 18'9" (3205mm x 5720mm)
Kitchen	En-Suite
8'10" x 7'2" (2700mm x 2185mm)	7'3" x 6'9" (2210mm x 2063mm)
Bedroom 1	Shower Room
9'8" x 14'8" (2943mm x 4477mm)	5'4" x 6'11" (1630mm x 2108mm)

APARTMENT 16

Area: 616FT² (57.23M²)

Maximum room sizes

Living Room	Bedroom 1
14'10" x 13'9" (4520mm x 4200mm)	9'9" x 16'3" (2971mm x
Kitchen	Shower Room
7'10" x 7'3" (2400mm x 2200mm)	5'2" x 6'11" (1575mm x



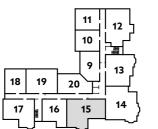


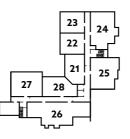
Upper Ground Floor



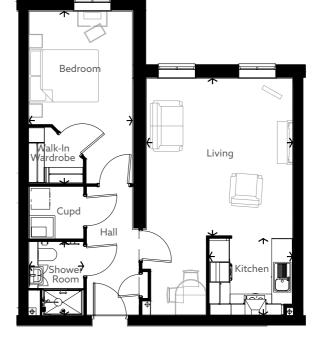
First Floor







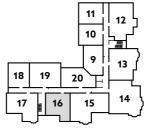
To view full plans and availability, visit mccarthystone.co.uk/goldfinch-house



Lower Ground Floor

Upper Ground Floor

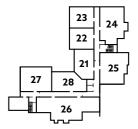




x 4955mm)

x 2108mm)

First Floor





Area: 776FT² (72.18M²)

Maximum room sizes

Living Room	Bedroom 2
24'6" x 11'8" (7471mm x 3565mm)	9'6" x 10'6" (2895mm x 3200mm)
Kitchen	En-Suite
7'3" x 7'10" (2200mm x 2400mm)	6'9" x 7'3" (2050mm x 2200mm)
Bedroom 1	Shower Room
10'2" x 12'7" (3102mm x 3845mm)	6'11" x 5'2" (2108mm x 1575mm)

APARTMENT 20

Area: 633FT² (58.83M²)

Maximum room sizes

Living Room	Bedroom 1
19'7" x 10'9" (5957mm x 3270mm)	13'8" x 13'5" (4173mm
Kitchen	Shower Room
7'3" x 7'10" (2200mm x 2400mm)	6'9" x 7'3" (2050mm x 2

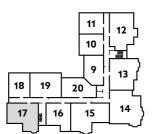


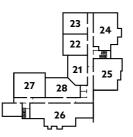


Lower Ground Floor

Upper Ground Floor





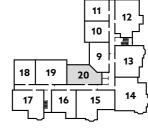


First Floor

Upper Ground Floor



Lower Ground Floor



To view full plans and availability, visit mccarthystone.co.uk/goldfinch-house

x 2200mm)









Area: 629FT² (58.44M²)

Maximum room sizes

Living Room
17'1" x 12'0" (5210mm x 3651mm)

Kitchen 8'11" x 7'3" (2720mm x 2200mm) 8'11" x 17'1" (2719mm x 5210mm) Shower Room 7'3" x 7'3" (2200mm x 2200mm)

Bedroom 1

APARTMENT 24

Area: 908FT² (84.43M²)

Maximum room sizes

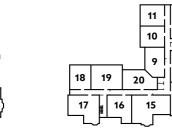
Living Room	Bedroom 2
19'2" x 18'2" (5835mm x 5530mm)	10'2" x 17'1" (3101mm
Kitchen	En-Suite
7'9" x 9'9" (2373mm x 2963mm)	6'9" x 7'3" (2050mm x 2
Bedroom 1	Shower Room
10'0" x 14'8" (3043mm x 4481mm)	7'1" x 5'2" (2147mm x 1

Bedroom





Upper Ground Floor





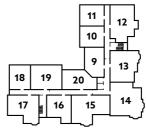


First Floor

Lower Ground Floor

Upper Ground Floor





To view full plans and availability, visit mccarthystone.co.uk/goldfinch-house

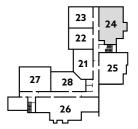
n x 5210mm)

x 2200mm)

1575mm)



First Floor





Area: 1271FT² (118.14M²)

Maximum room sizes

Living Room	
15'1" x 21'4" (4604mm x 6490mm)	
Kitchen	

7'10" x 7'3" (2400mm x 2200mm) Bedroom 1

10'6" x 17'6" (3188mm x 5334mm)

Bedroom 2 17'2" x 14'8" (5230mm x 4463mm)
En-Suite 8'0" x 7'3" (2450mm x 2222mm)
Shower Room 7'3" x 5'8" (2200mm x 1723mm)

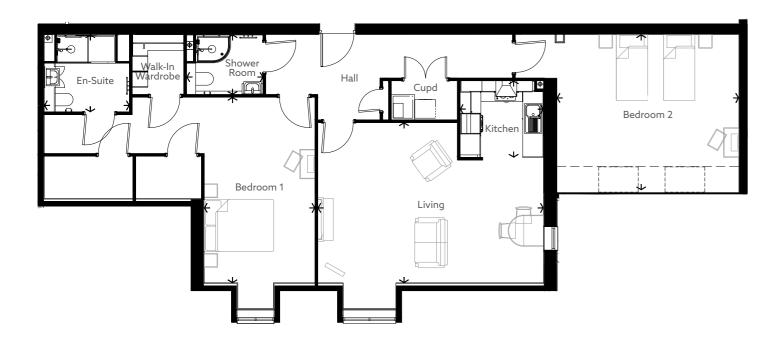
APARTMENT 28

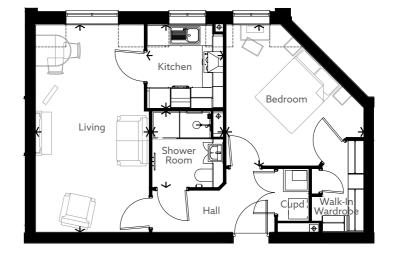
Area: 574FT² (53.34M²)

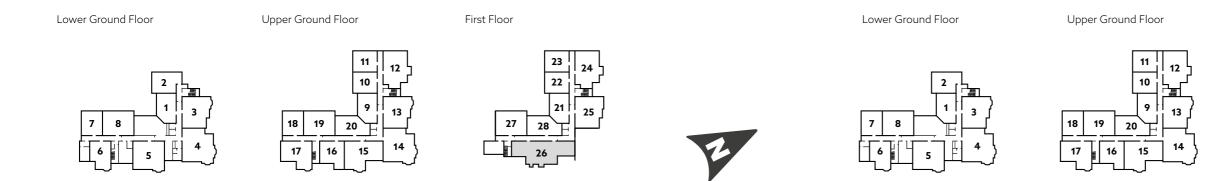
Maximum room sizes

Maximum room sizes

Living Room	Bedroom 1
19'7" x 10'9" (5957mm x 3270mm)	13'0" x 13'4" (3959mm
Kitchen	Shower Room
7'3" x 7'11" (2200mm x 2401mm)	6'9" x 7'3" (2050mm x







To view full plans and availability, visit mccarthystone.co.uk/goldfinch-house

m x 4055mm)

x 2200mm)

First Floor


















A large print version of this brochure is available on request.

Arrows denote measurement points. The dimensions given on plans are for general guidance only, and should not be used for carpet sizes, appliance spaces or items of furniture. Although every effort has been made to ensure accuracy, dimensions quoted are subject to final measurement on completion of actual apartment. No responsibility can be accepted for any misstatement of this leaflet, which is not a contract nor forms any part of any contract. Apartments showcase illustrations only; they may be handed alternately and room sizes may vary. Please ask your Sales Consultant for individual apartment plans.

May 2021



More than 90% of our customers say they would recommend us, which means we've been awarded the maximum 5-star rating for customer satisfaction. We've achieved this rating every year we have taken part in the survey.

To find out more, call **0800 201 4811** or visit mccarthystone.co.uk/goldfinch-house



McCarthy & Stone Retirement Lifestyles Limited, 4th Floor, 100 Holdenhurst Road, Bournemouth, Dorset BH8 8AQ.

2389-CHP_GLD_DO_05-21